

HELLO my name is

BARRY

bjgrant@ucsd.edu

HELLO
HIS mame is

KEVIN

kkchau@ucsd.edu

Office Hours:
SignUp

Location: *TATA, #2501*

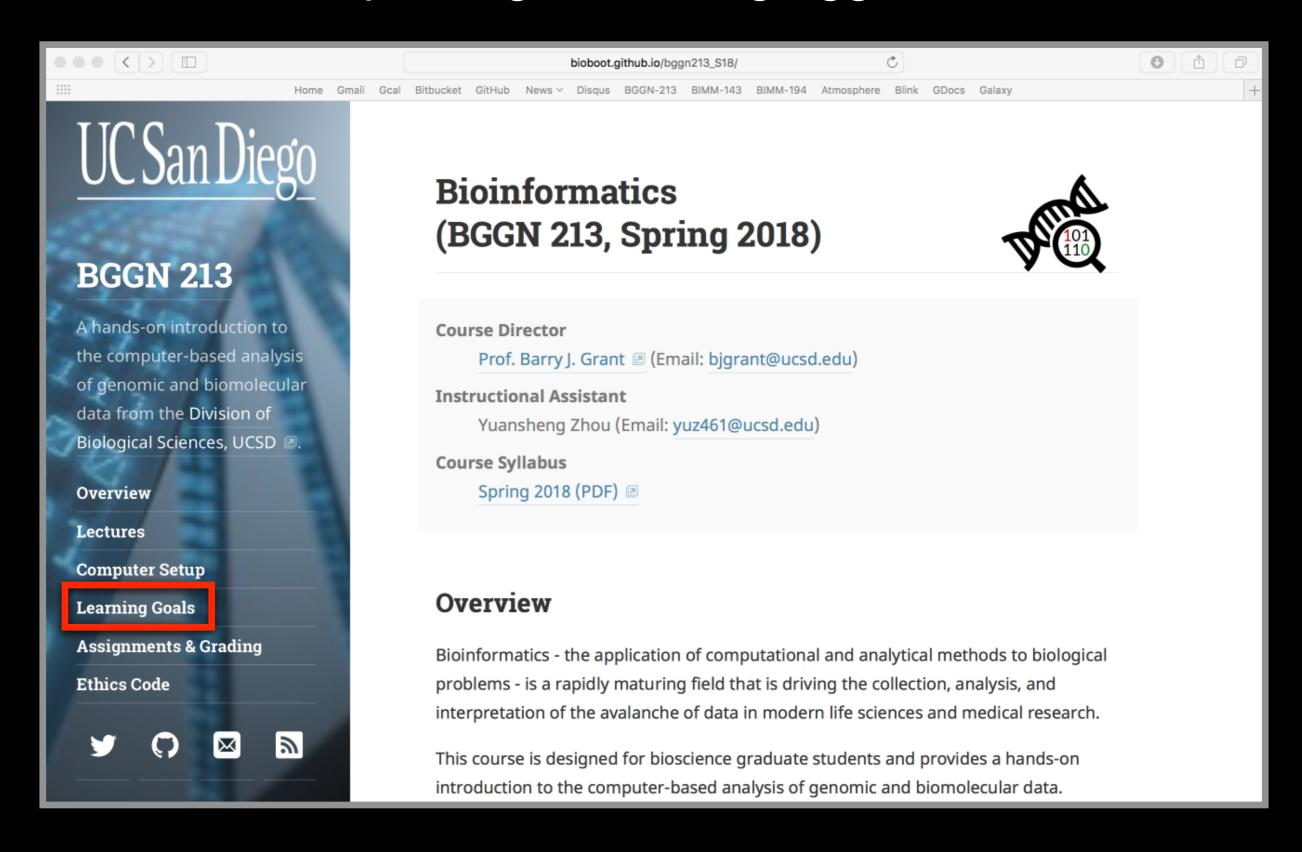
Introduce Yourself!

Your preferred name,
Place you identify with,
Major area of study/research,
Favorite joke (optional)!

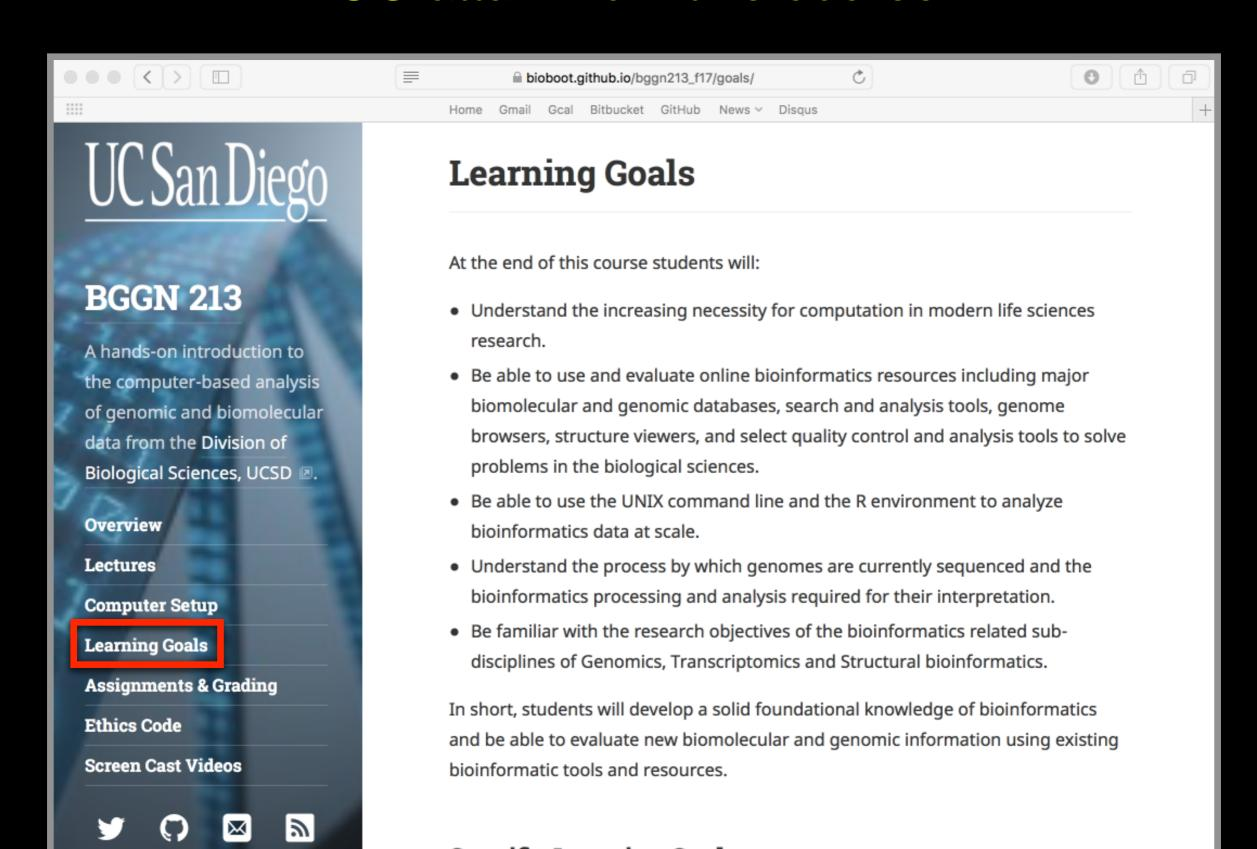
Today's Menu

Course Logistics	Website, screencasts, survey, ethics, assessment and grading.
Learning Objectives	What you need to learn to succeed in this course.
Course Structure	Major lecture topics and specific leaning goals.
Introduction to Bioinformatis	Introducing the what, why and how of bioinformatics?
Bioinformatics Database	Hands-on exploration of several major databases and their associated tools.

http://thegrantlab.org/bggn213/



What essential concepts and skills should YOU attain from this course?



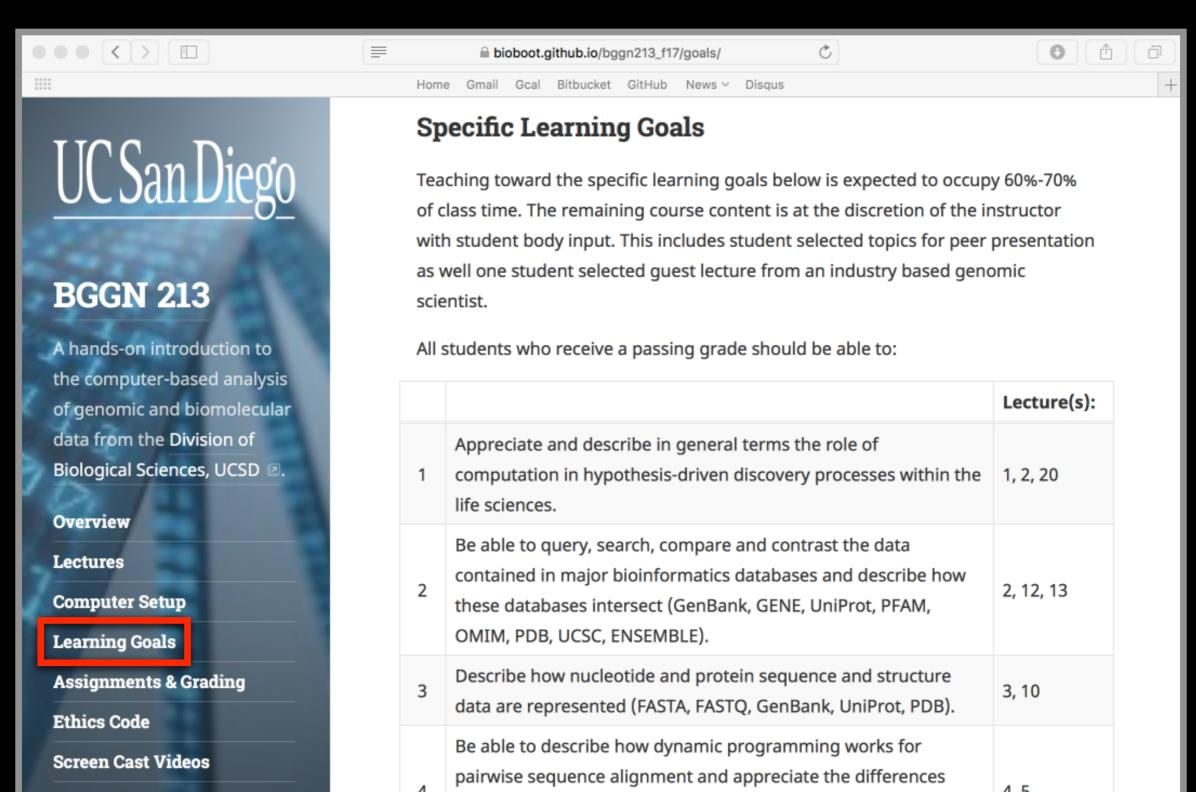
At the end of this course students will:

- Understand the increasing necessity for computation in modern life sciences research.
- Be able to use and evaluate online bioinformatics resources and analysis tools to solve problems in the biological sciences.
- Be able to use the R environment to analyze bioinformatics data at scale.
- Be familiar with the research objectives of the bioinformatics related sub-disciplines of Genome informatics, Transcriptomics and Structural informatics.

In short, you will develop a solid foundational knowledge of **bioinformatics** and be able to evaluate new biomolecular and genomic information using **existing bioinformatic tools and resources**.

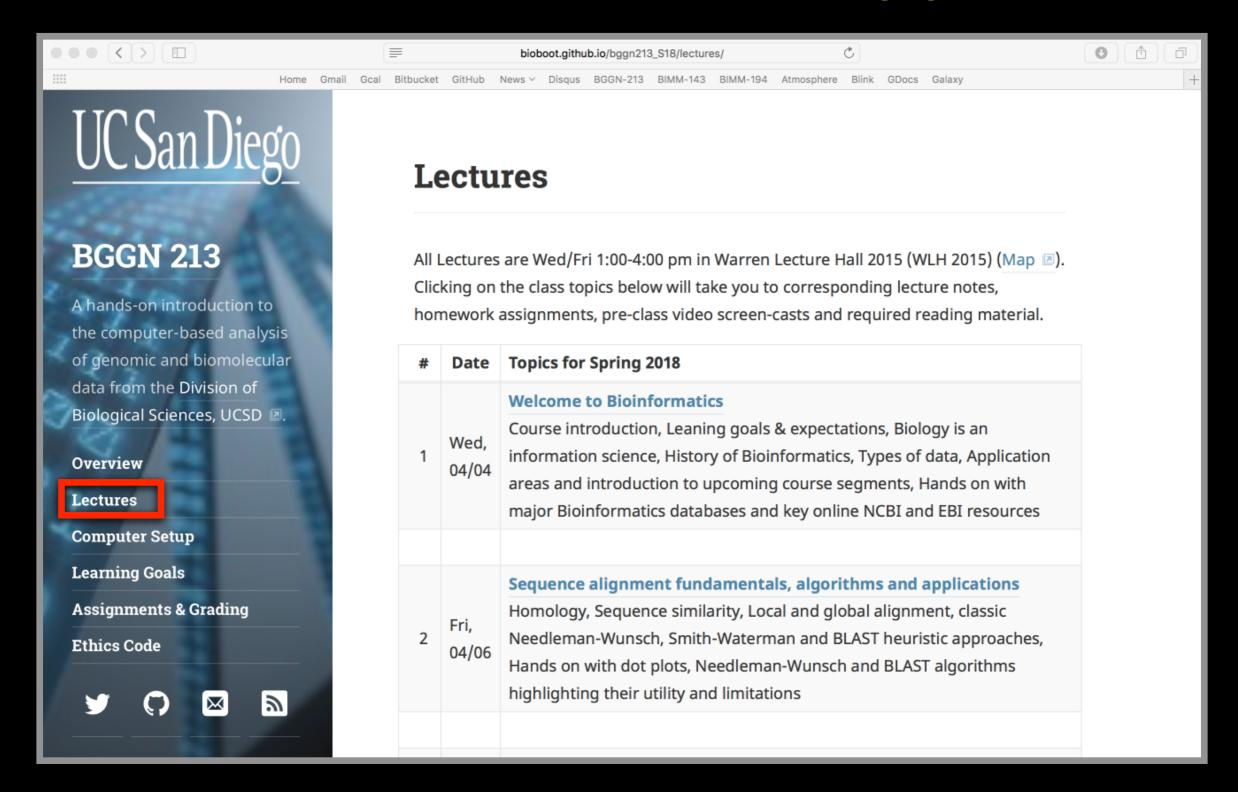
Specific Learning Goals....

What I want you to know by course end!



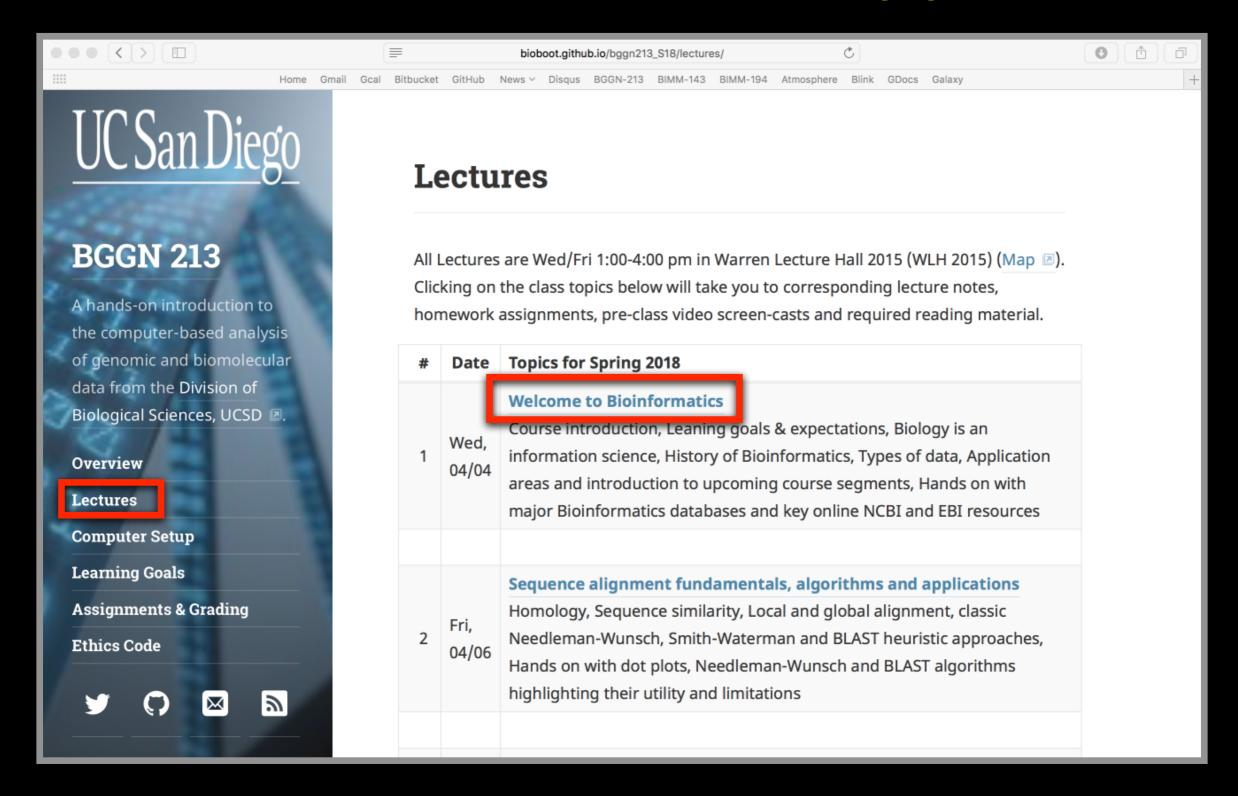
Course Structure

Derived from specific learning goals



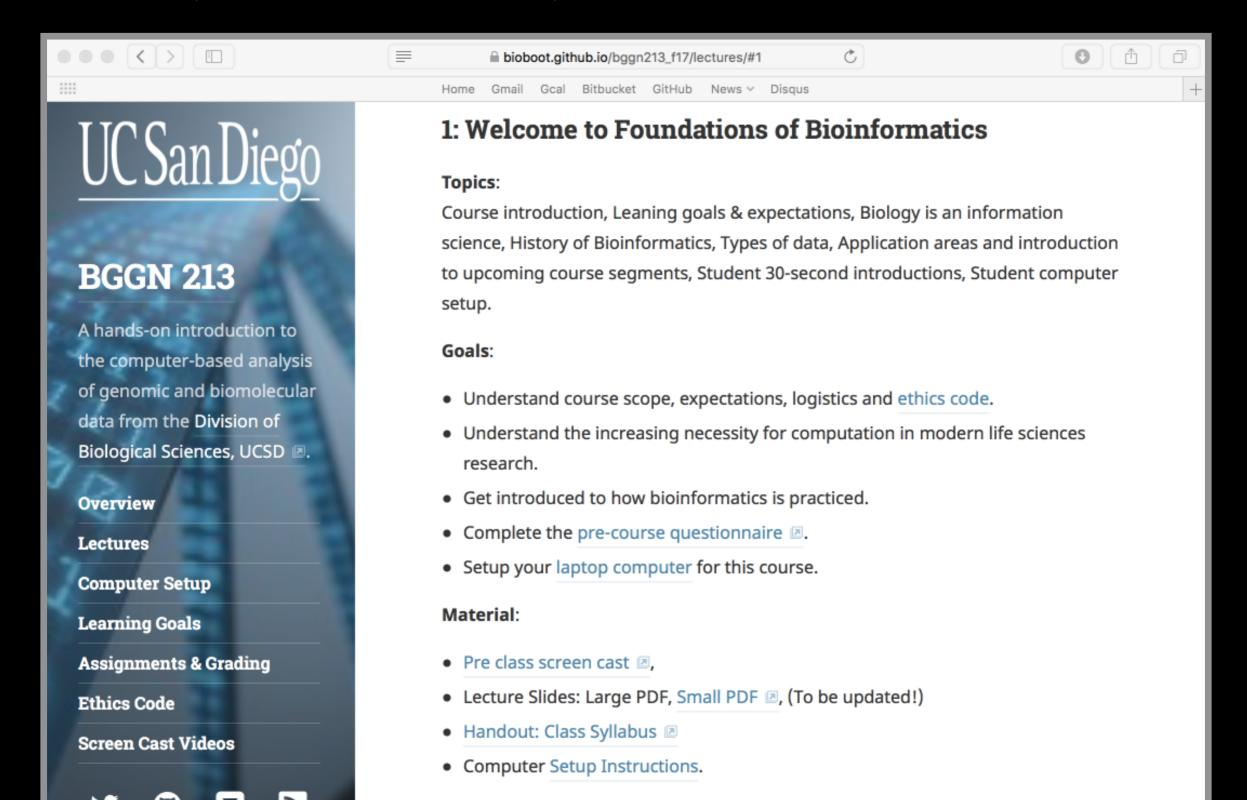
Course Structure

Derived from specific learning goals



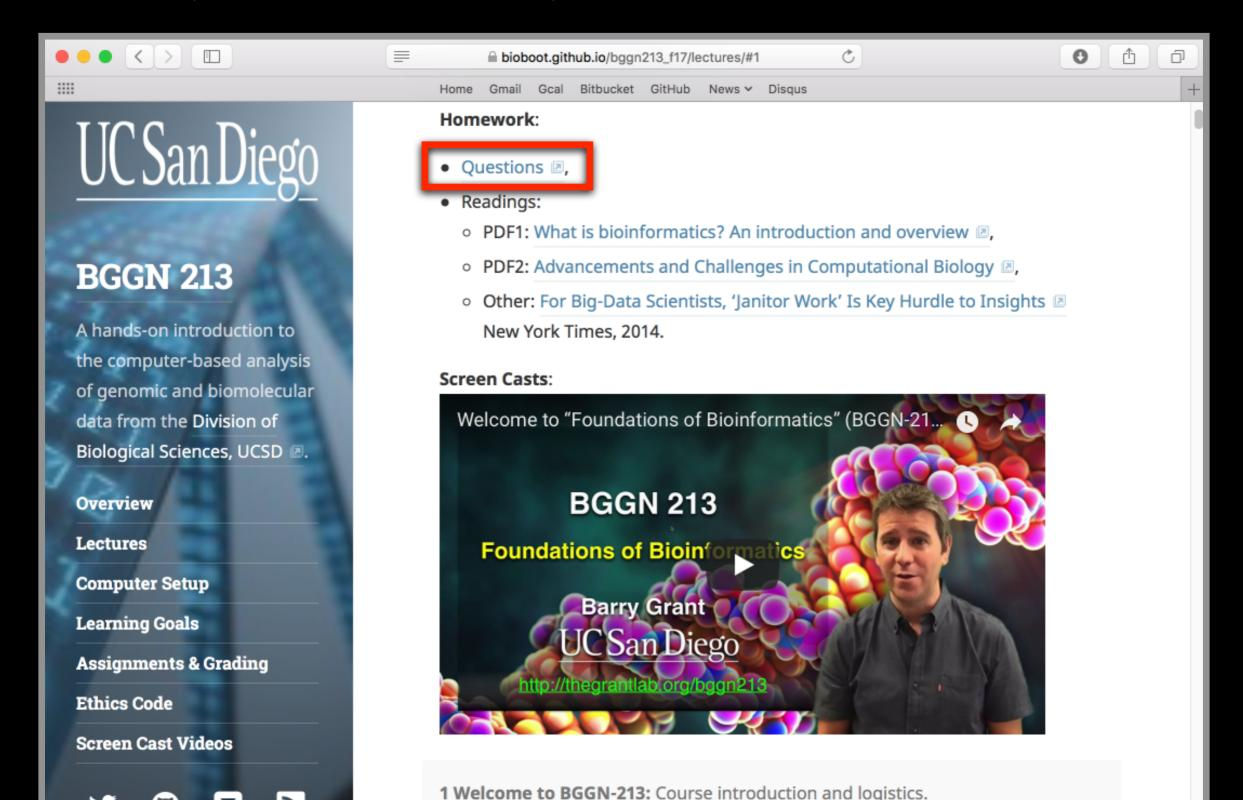
Class Details

Goals, Class material, Screencasts & Homework



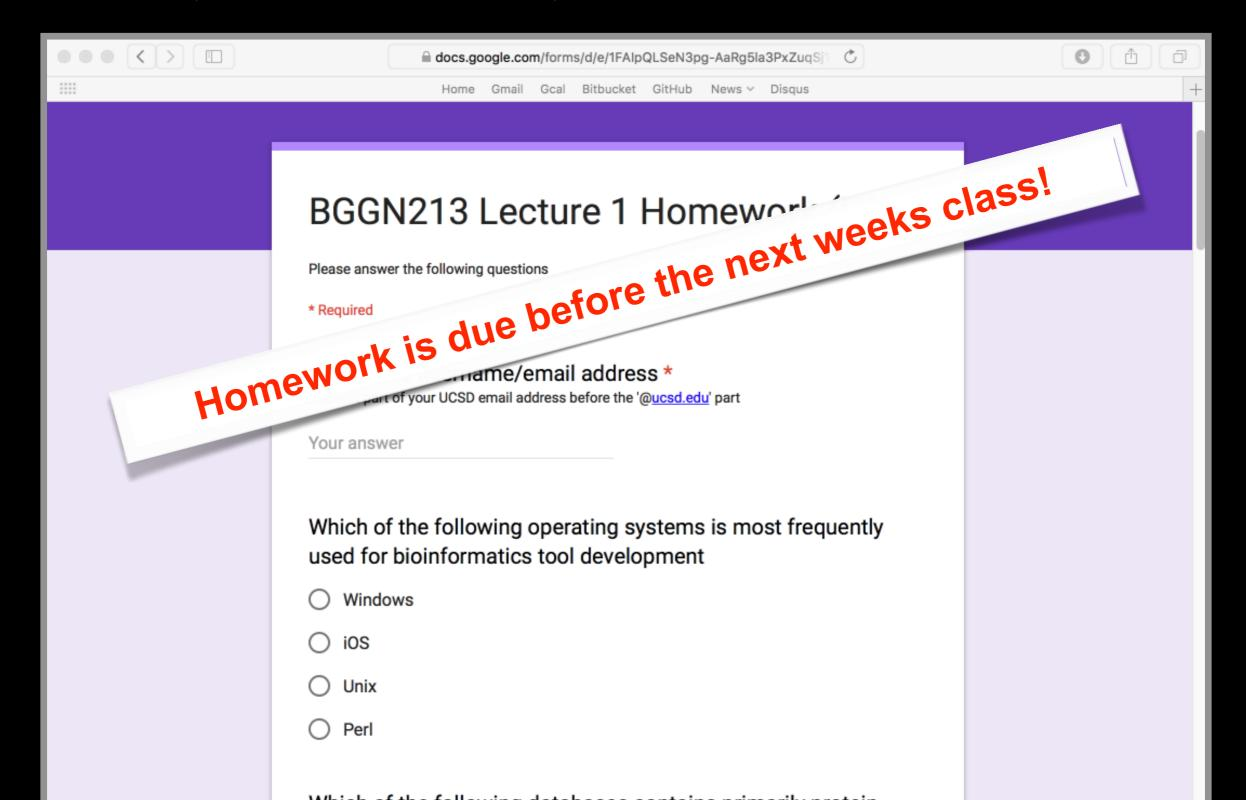
Homework

Goals, Class material, Screencasts & Homework



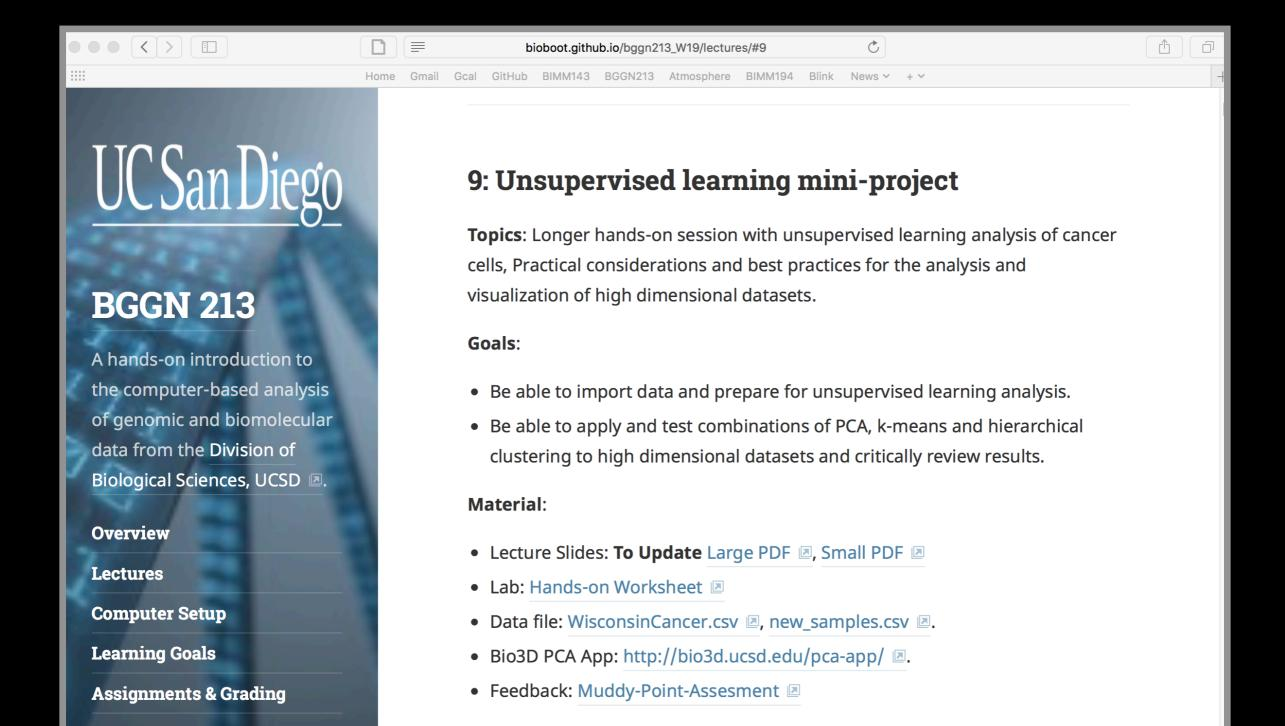
Homework

Goals, Class material, Screencasts & Homework



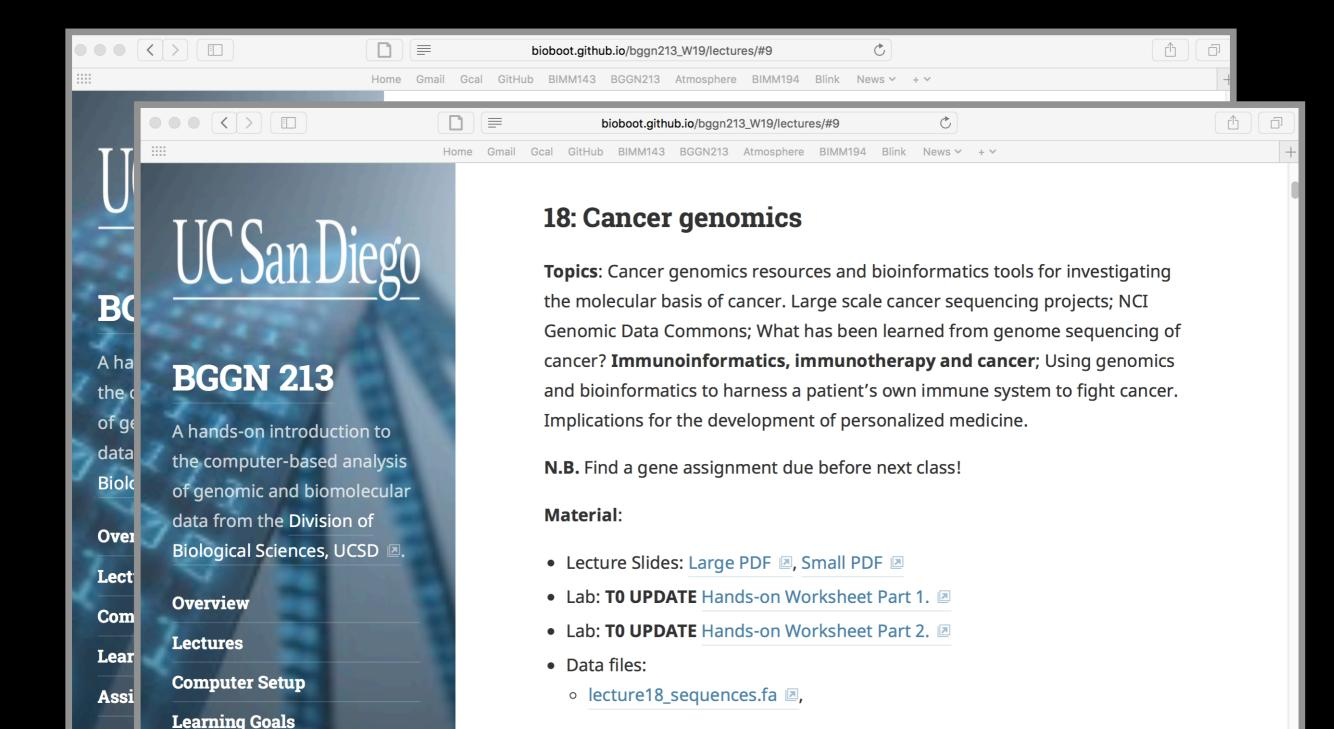
Projects

Week long **mini-projects** (x2), and 1 five week main project



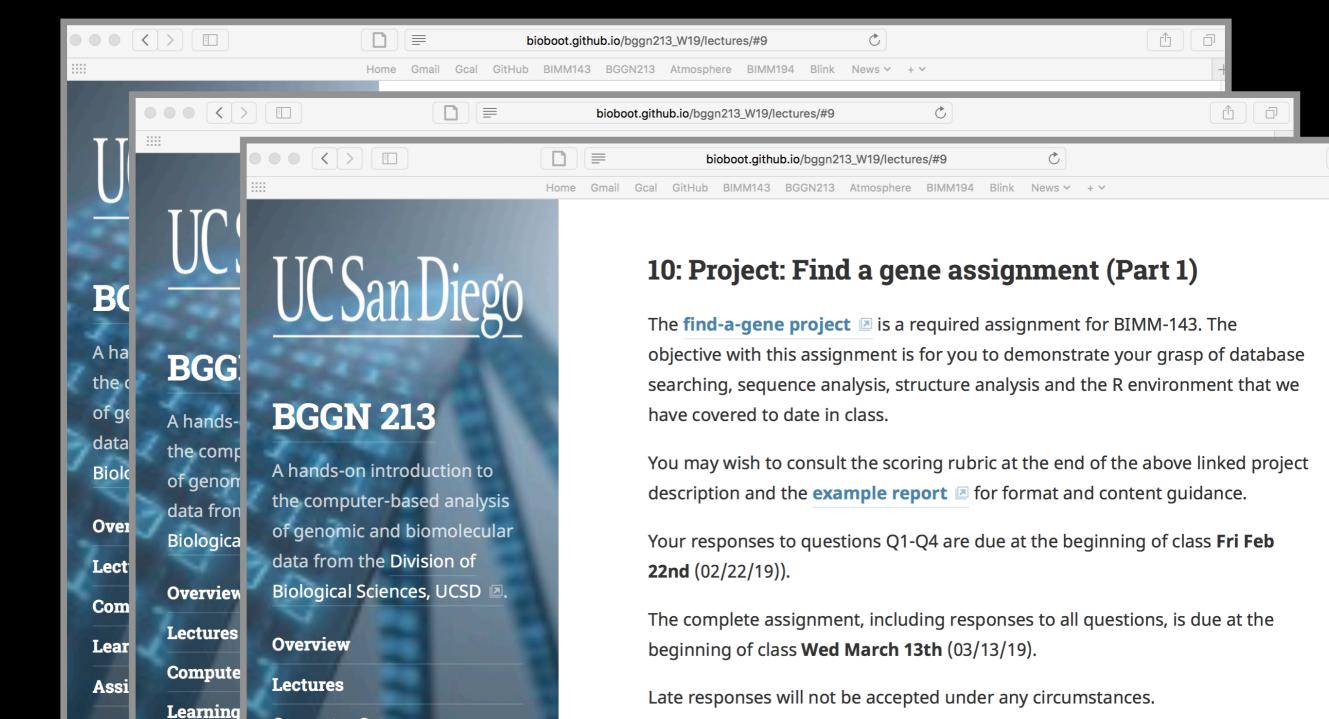
Projects

Week long **mini-projects** (x2), and 1 five week main project



Projects

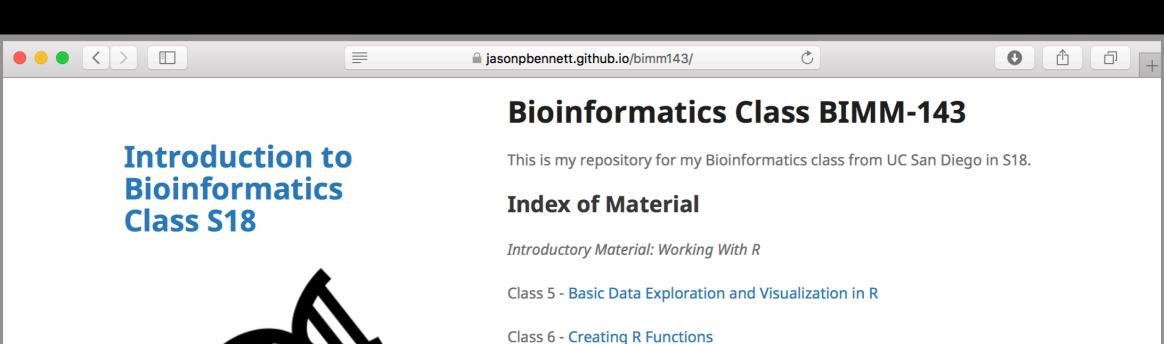
Week long mini-projects (x2), and 1 five week main project



Why Projects?

- Projects allow you to practice your new Bioinformatics skills in a less guided environment.
- In Projects, we provide datasets and ask you questions about them; just like a research project.
- Projects help build a personal portfolio and showcase your new skills, as well as help put what we have learned into practice.

Online portfolio of your bioinformatics work!



101 110

A repository to store and display my work completed during the Spring 2018 quarter in BIMM-143 at UCSD.

View the Project on GitHub JasonPBennett/bimm143 Class 7 - R Packages, working with CRAN, and working with Bioconductor

Using R and Other Tools for Bioinformatics Analysis

Class 8 - An Introduction to Machine Learning (Hierarchical Clustering)

Class 9 - Analyzing High Dimensional Datasets and Unsupervised Learning

Class 11 - Structural Bioinformatics: Analyzing Protein Structure and Function

Class 12 - Drug Discovery: Techniques and Analysis

Class 13 - Genome Informatics and High Throughput Sequencing (NGS, RNA-Seq, and FastQC)

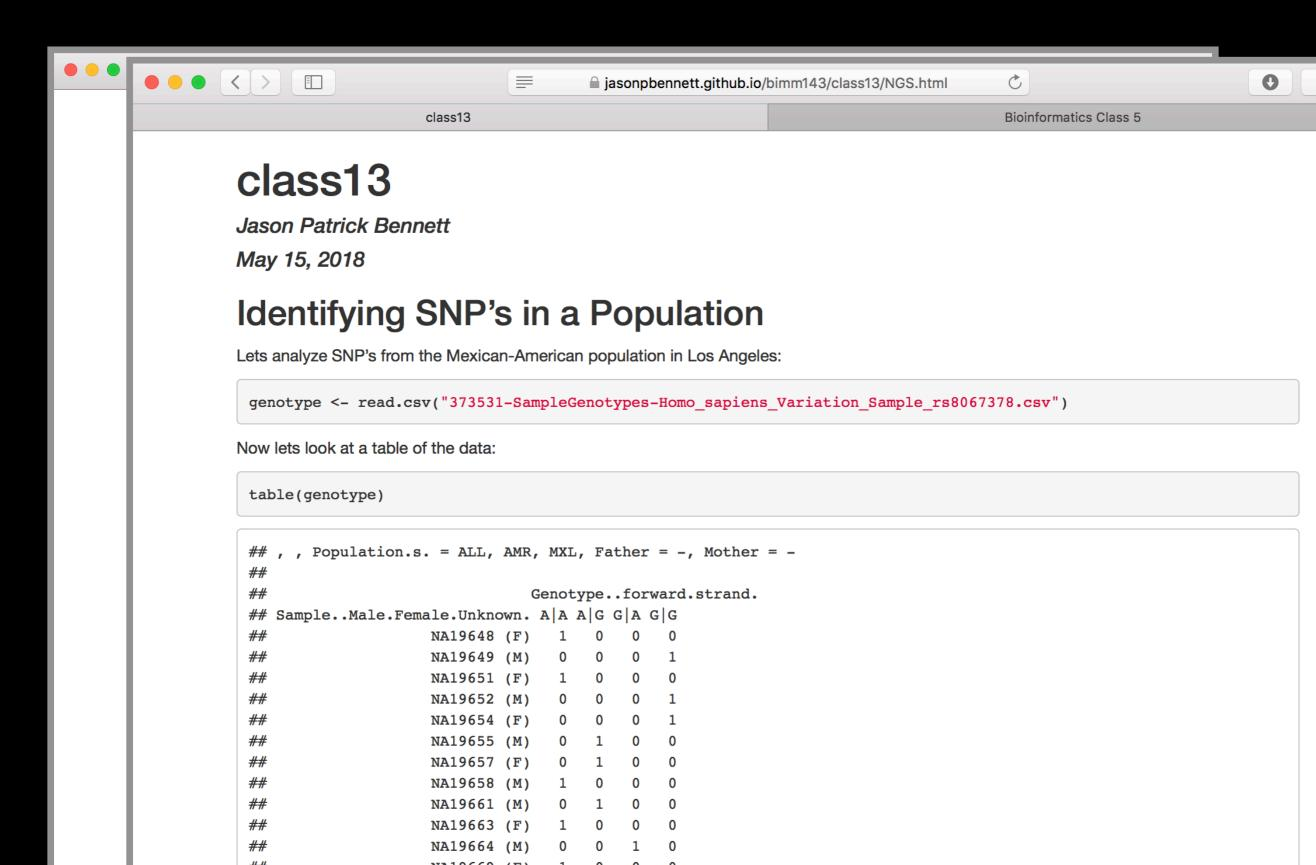
Class 14 - Transcriptomics and RNA-Seq Analysis

Class 15 - Genome Annotation and Using Functional Databases (KEGG and GO - Gene Ontology)

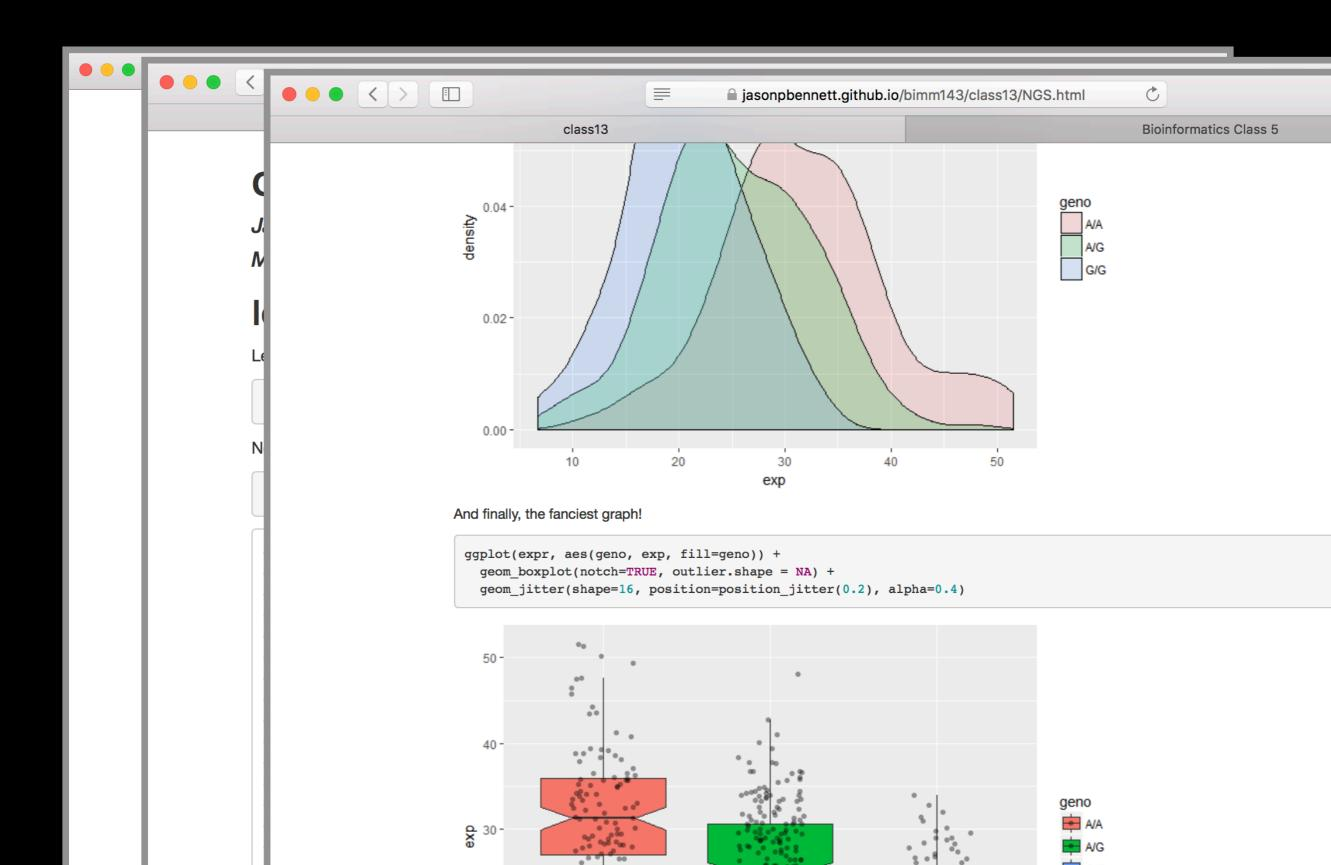
This project is maintained by JasonPBennett

Class 16 - Transposons: A Sample Workflow

Online portfolio of your bioinformatics work!

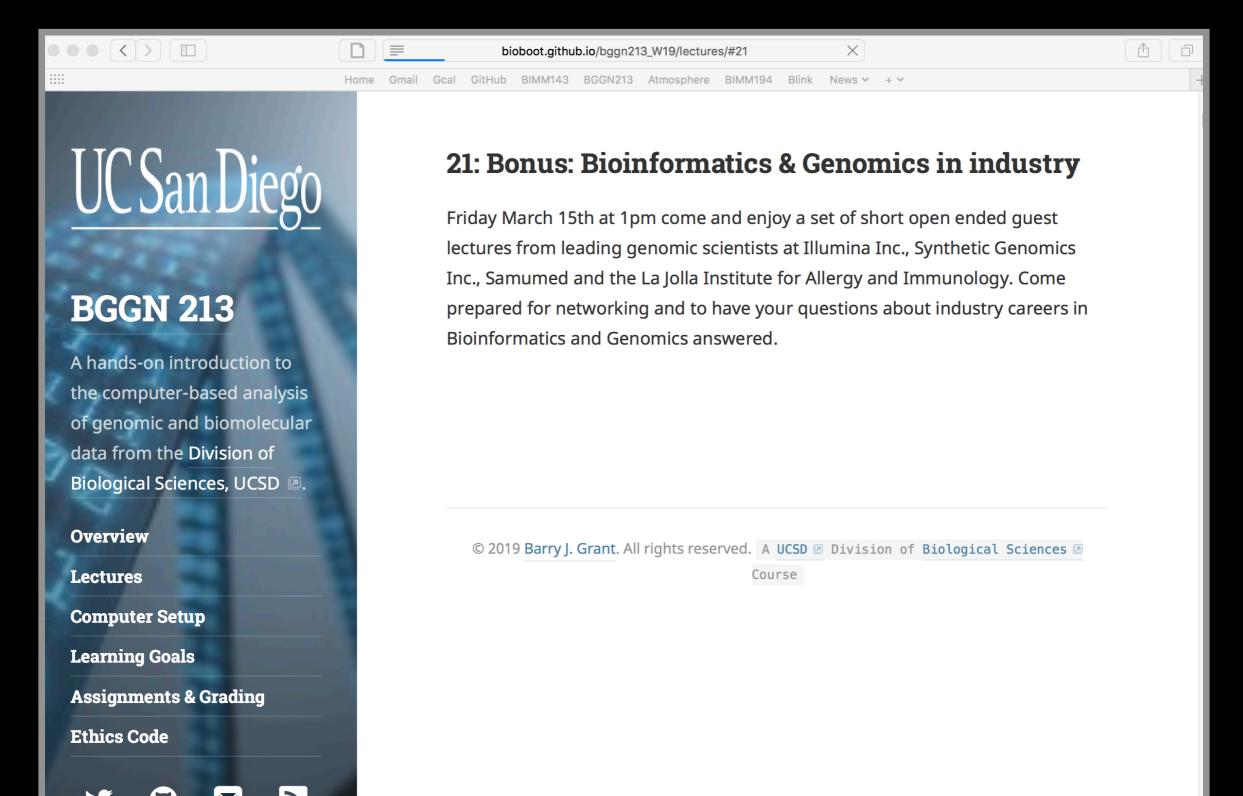


Online portfolio of your bioinformatics work!



Bonus:

Bioinformatics & Genomics in industry



Side Note: Why stick with this course?

Provides a hands-on practical introduction to major bioinformatics concepts and resources.

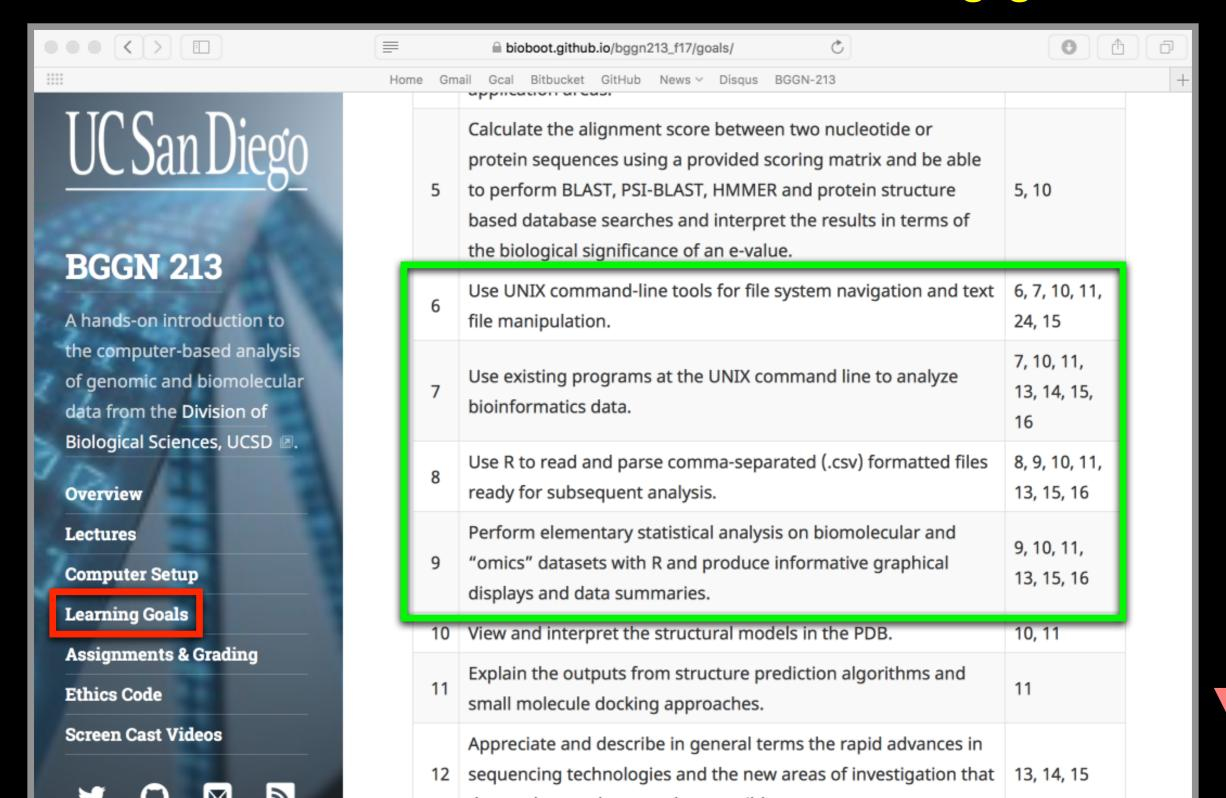
Covers modern hot topics and the intimate coupling of informatics with biology - highlighting the impact of computing advances and 'big data' on biology!

Designed for graduates in the biosciences with no programing experience or high level math skills.

Provides a hook for increasing computational and data science competencies in the biosciences - valuable high demand translational skills!

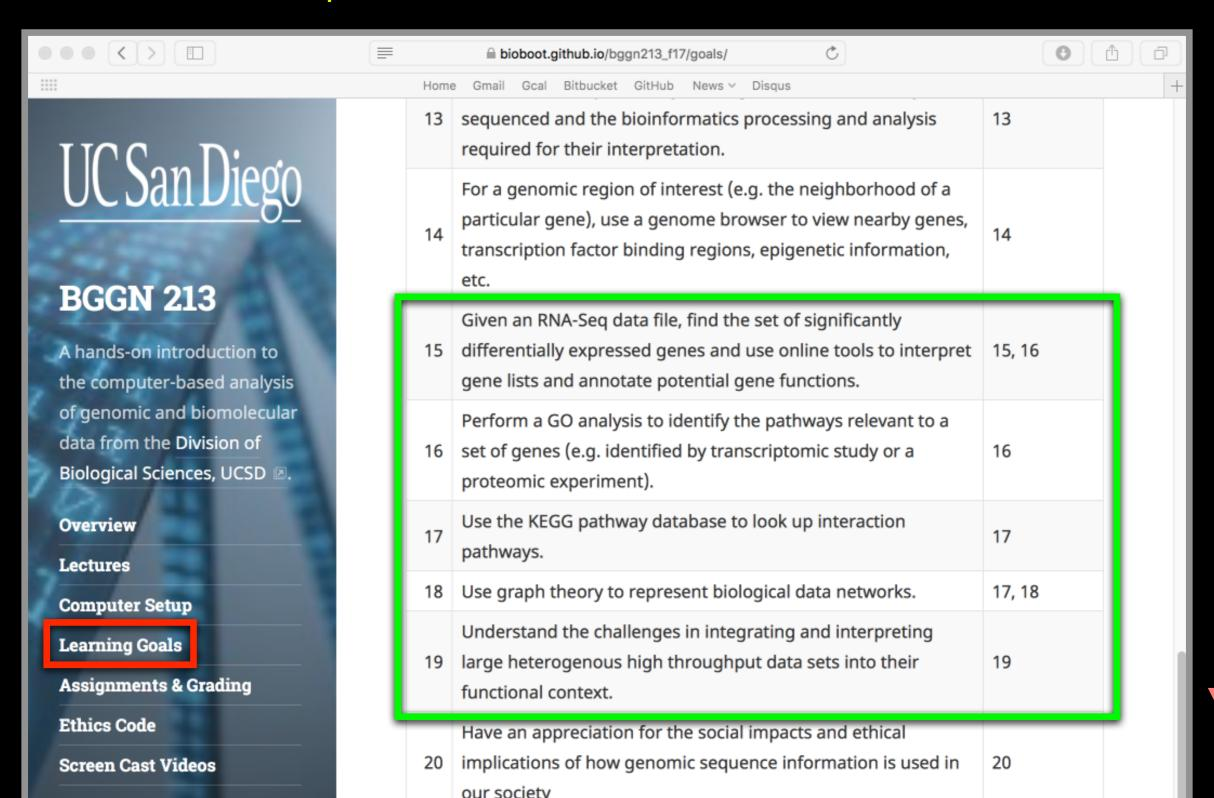
BGGN-213 Learning Goals....

Advanced UNIX and R based learning goals



BGGN-213 Learning Goals....

Delve deeper into "real-world" bioinformatics



These support a major learning objective

At the end of this course students will:

- Understand the increasing necessity for computation in modern life sciences research.
- Be able to use and evaluate online bioinformatics resources and analysis tools to solve problems in the biological sciences.
- Be able to use UNIX and the R environment to analyze bioinformatics data at scale.
- Be familiar with the research objectives of the bioinformatics related sub-disciplines of Genome informatics, Transcriptomics and Structural informatics.

Why use R?

Productivity
Flexibility
Genomic data analysis

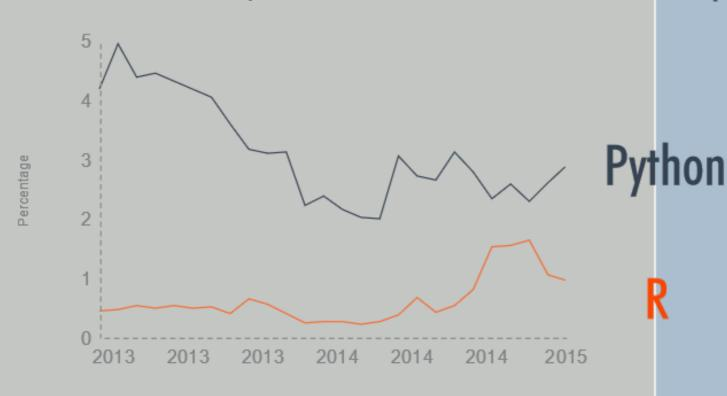
IEEE 2016 Top Programming Languages

Language Rank	Types	Spectrum Ranking
1. C		100.0
2. Java	\bigoplus \square \neg	98.1
3. Python	₩ ፲	98.0
4. C++		95.9
5. R	Ţ	87.9
6. C#	₩ 🗓 🖵	86.7
7. PHP		82.8
8. JavaScript		82.2
9. Ruby	\oplus \Box	74.5
10. Go	⊕ ፲	71.9

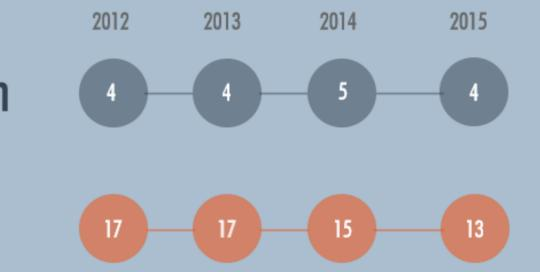
R and Python: The Numbers



R and Pythons popularity between 2013 and February 2015 (Tiobe Index)



Redmonk ranking, comparing the relative performance of programming languages on GitHub and Stack Overflow (September 2012 and January 2013, 2014, 2015)



Jobs And Salary?

2014 Dice Tech Salary Survey: Average Salary For High Paying Skills and Experience



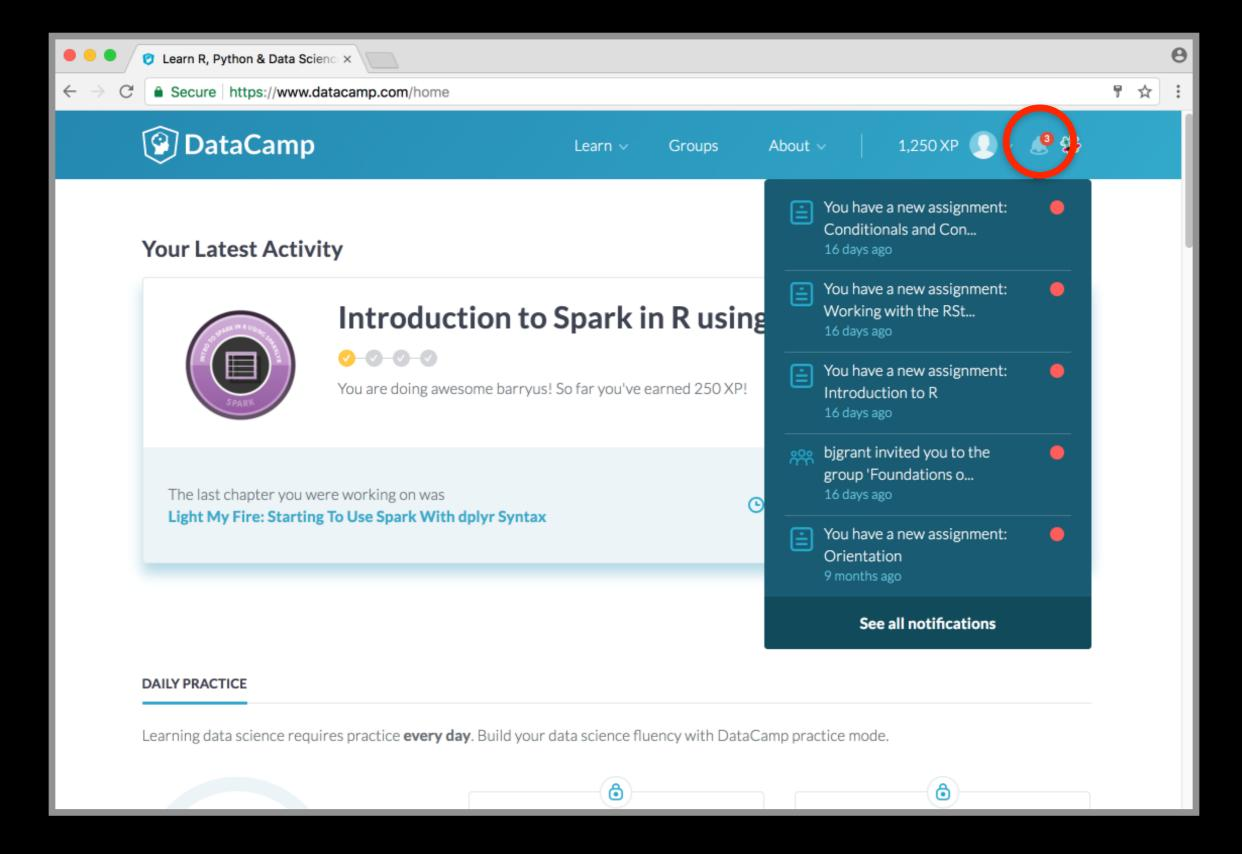
\$ 115,531



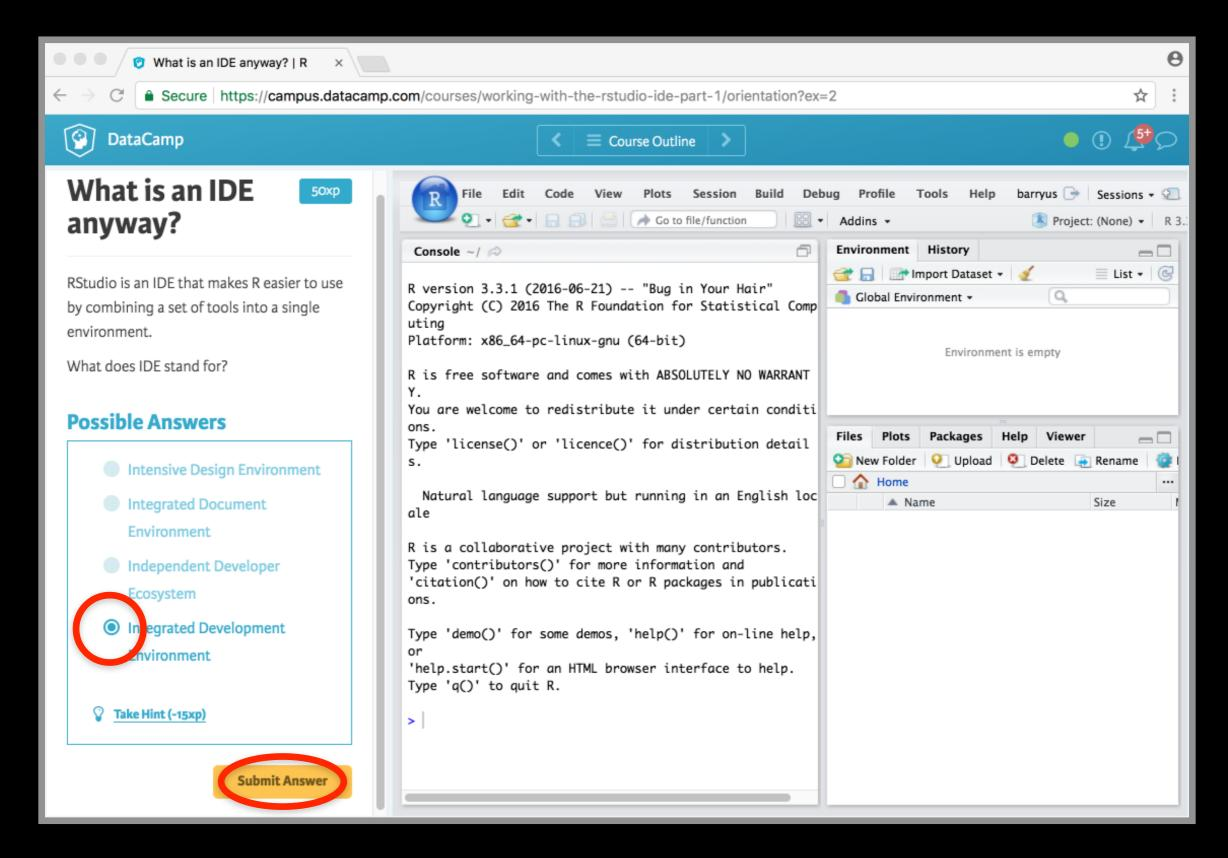
\$94,139

- R is the "lingua franca" of data science in industry and academia and was designed specifically for data analysis.
- Large friendly user and developer community.
 - As of Jan 6th 2019 there are 13,645 add on R packages on <u>CRAN</u> and 1,649 on <u>Bioconductor</u> - more on these later!
- Virtually every statistical technique is either already built into R, or available as a free package.
- Unparalleled data analysis environment for high-throughput genomic data.

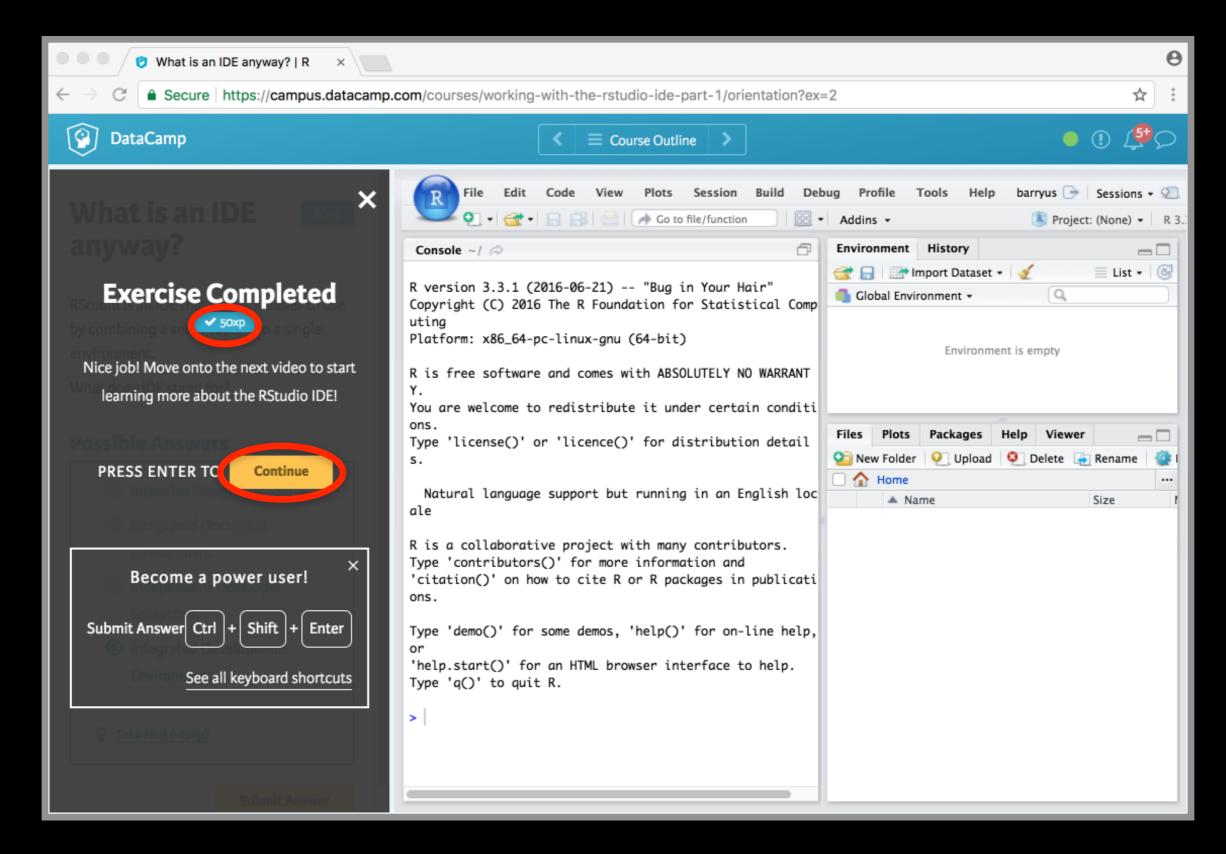
< https://www.datacamp.com/>



< https://www.datacamp.com/ >

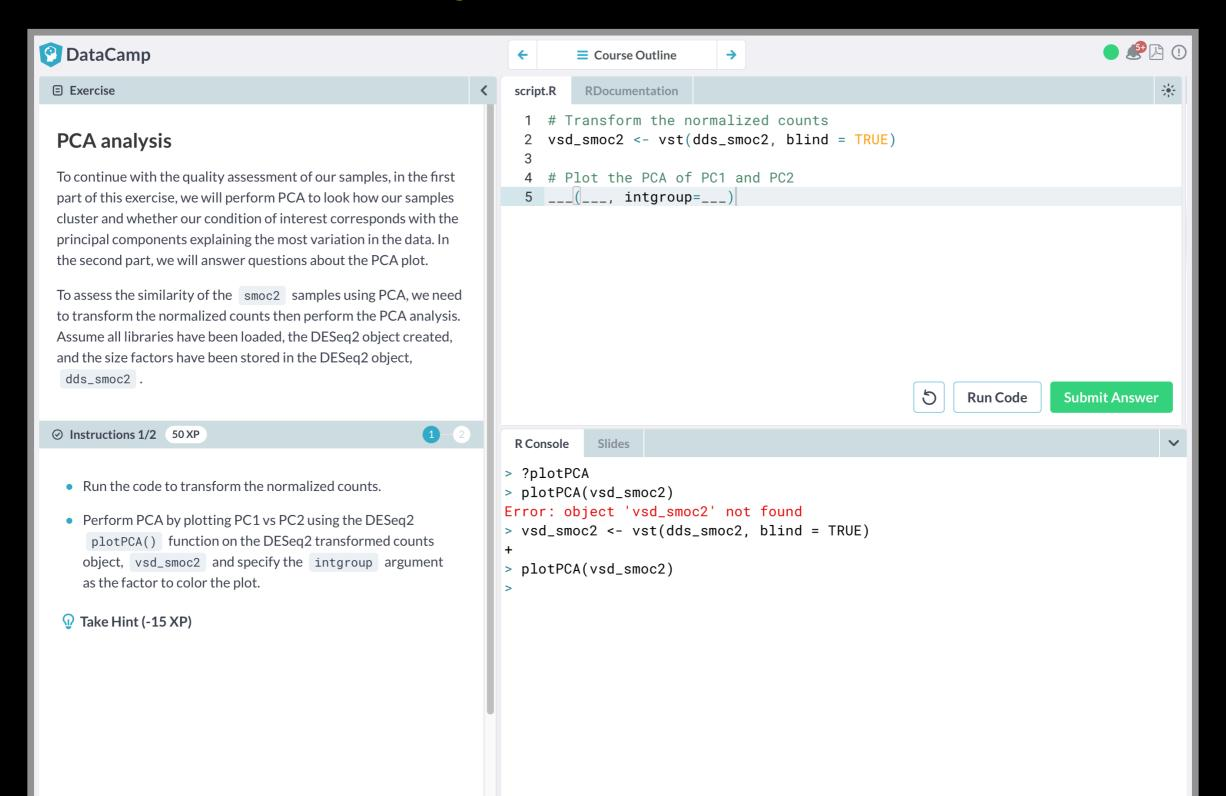


< https://www.datacamp.com/ >

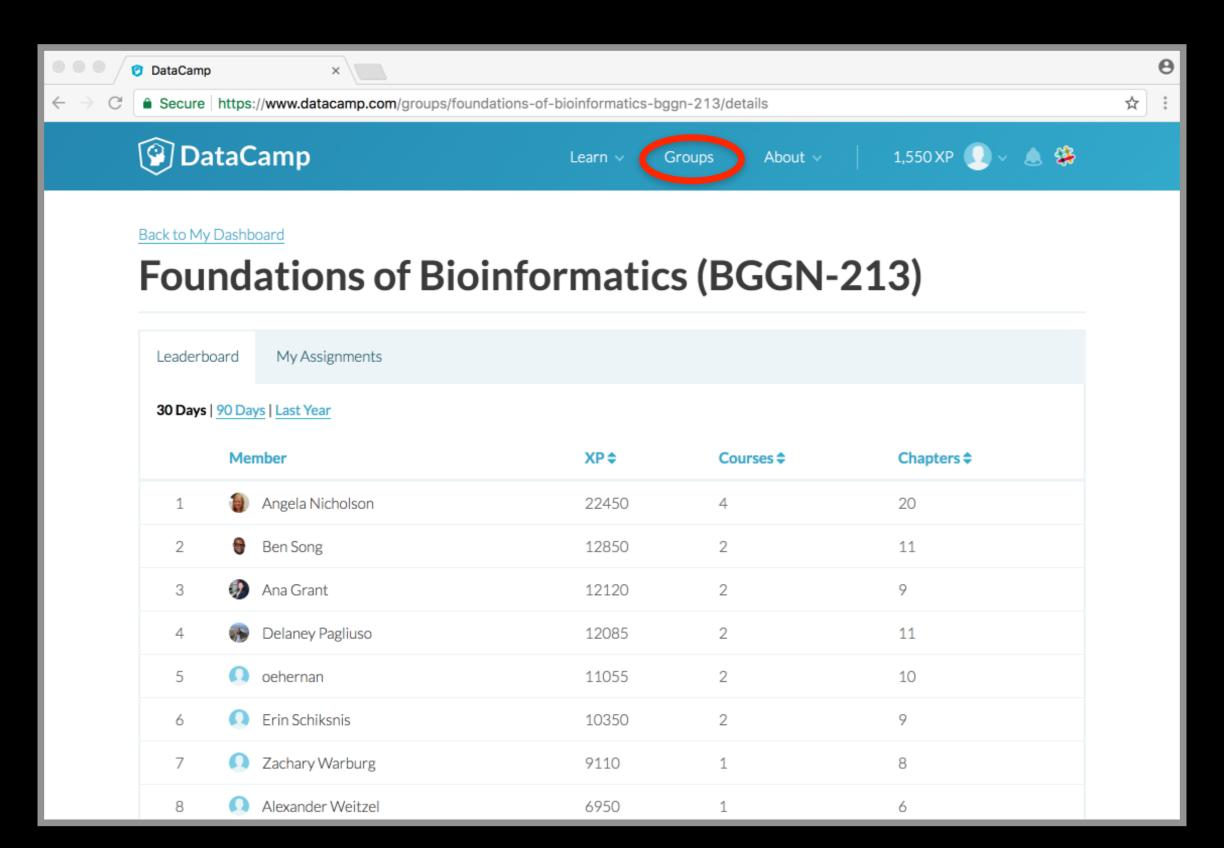


< https://www.datacamp.com/>

Homework assignments will be via DataCamp



< https://www.datacamp.com/ >



Today's Menu

Course Logistics	Website, screencasts, survey, ethics, assessment and grading.
Learning Objectives	What you need to learn to succeed in this course.
Course Structure	Major lecture topics and specific leaning goals.
Introduction to Bioinformatis	Introducing the <i>what</i> , <i>why</i> and <i>how</i> of bioinformatics?
Computer Setup	Ensuring your laptop is all set for future sections of this course.

"Bioinformatics is the application of computers to the collection, archiving, organization, and analysis of biological data."

... Bioinformatics is a hybrid of biology and computer science

"Bioinformatics is the application of computers to the collection, archiving, organization, and analysis of biological data."

- ... Bioinformatics is a hybrid of biology and computer science
- ... Bioinformatics is computer aided biology!

"Bioinformatics is the application of computers to the collection, archiving, organization, and analysis of biological data."

- ... Bioinformatics is a hybrid of biology and computer science
- ... Bioinformatics is computer aided biology!

Computer based management and analysis of biological and biomedical data with useful applications in many disciplines, particularly genomics, proteomics, metabolomics, etc...

MORE DEFINITIONS

- Bioinformatics is conceptualizing biology in terms of macromolecules and then applying "informatics" techniques (derived from disciplines such as applied maths, computer science, and statistics) to understand and organize the information associated with these molecules, on a large-scale. Luscombe NM, et al. Methods Inf Med. 2001;40:346.
- Bioinformatics is research, development, or application of computational approaches for expanding the use of biological, medical, behavioral or health data, including those to acquire, store, organize and analyze such data."
 National Institutes of Health (NIH) (http://tinyurl.com/l3gxr6b)

MORE DEFINITIONS

- "Bioinformatics is conceptualizing biology in terms of macromolecules and then applying "informatics" niques (derived from disciplines such as applied mathematics science, and statistics) to understand a hided biology information associated with these puter and a large Luscombe NM, et al. Methods is Computer and 1:40:346.

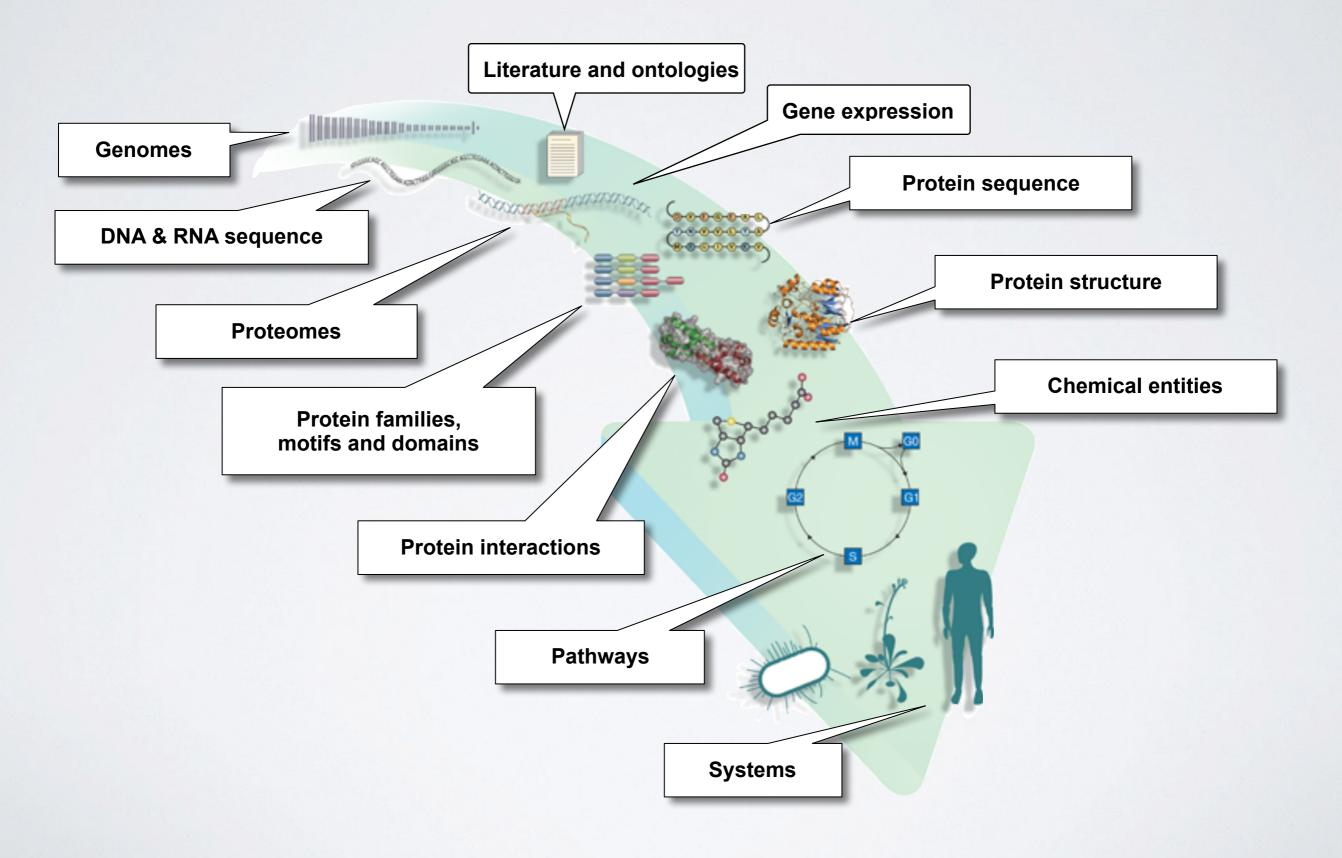
 "Bioinformatics is Computer and 1:40:346."

 "Bioinformatics is Computer and 1:40:346."

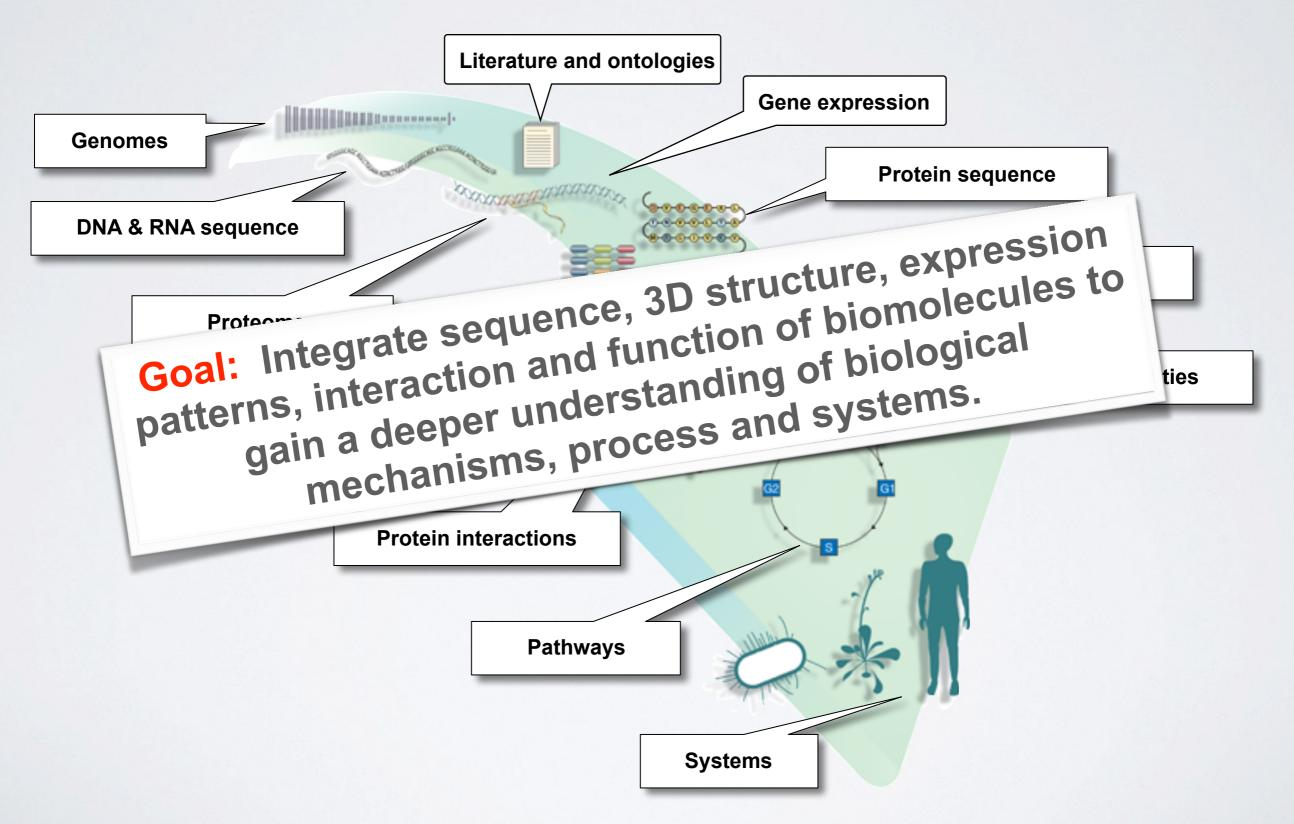
 "Bioinformatics is Computer and 1:40:346."

 "Bioinformatics is Computer and 1:40:346." o, on a large-scale.
- "Bioinformatic arch, development, or application of point approaches for expanding the use of medical, behavioral or health data, including those to a quire, store, organize and analyze such data." National Institutes of Health (NIH) (http://tinyurl.com/l3gxr6b)

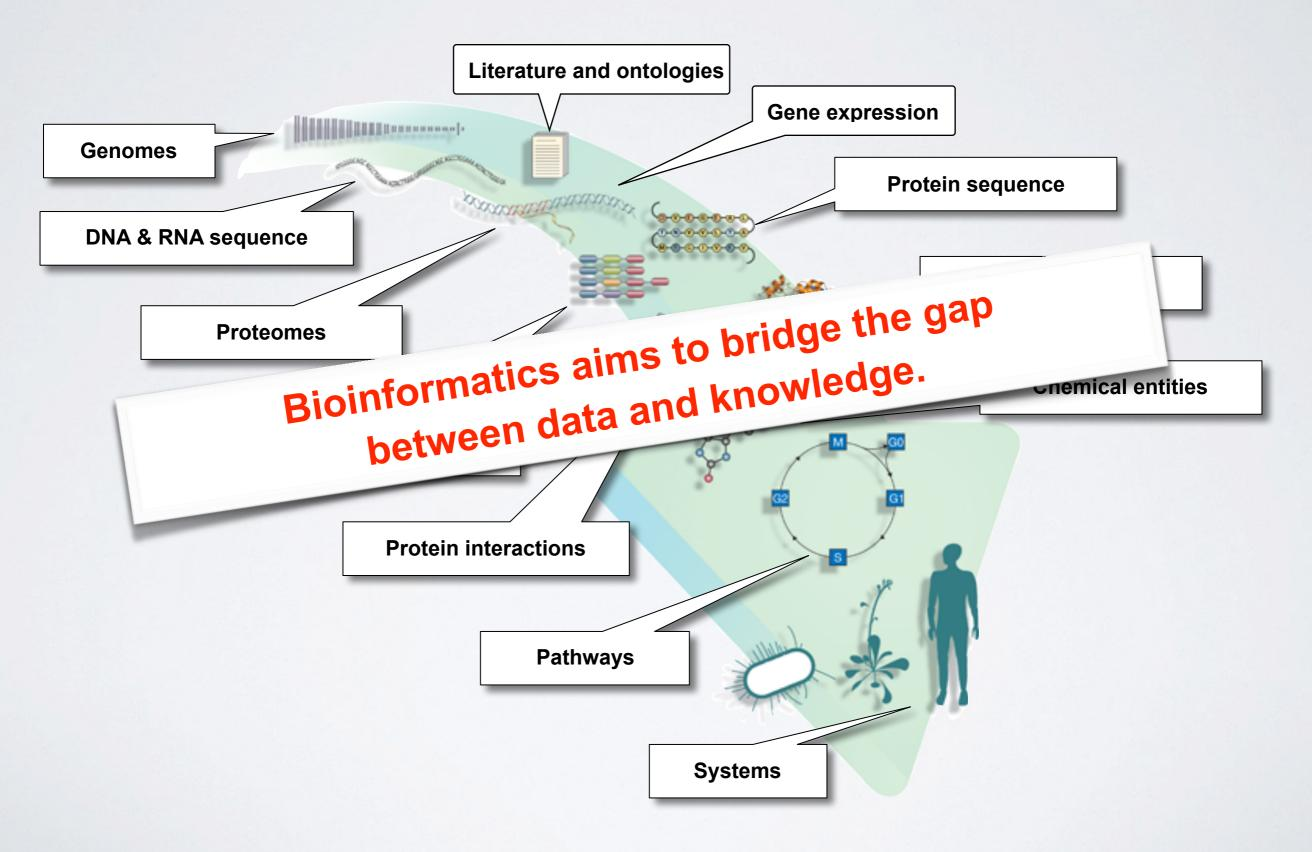
Major types of Bioinformatics Data



Major types of Bioinformatics Data



Major types of Bioinformatics Data



BIOINFORMATICS RESEARCH AREAS

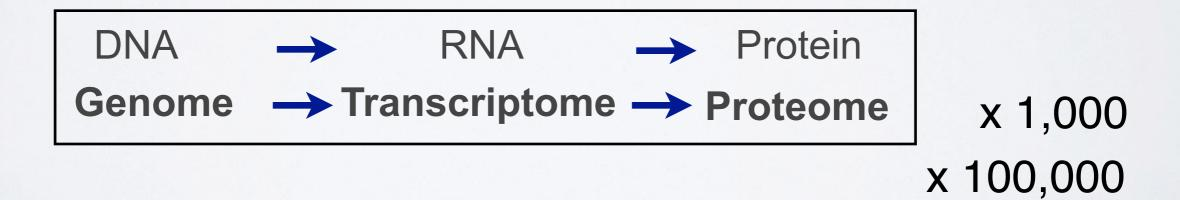
Include but are not limited to:

- Organization, classification, dissemination and analysis of biological and biomedical data (particularly '-omics' data).
- Biological sequence analysis and phylogenetics.
- Genome organization and evolution.
- Regulation of gene expression and epigenetics.
- Biological pathways and networks in healthy & disease states.
- Protein structure prediction from sequence.
- Modeling and prediction of the biophysical properties of biomolecules for binding prediction and drug design.
- Design of biomolecular structure and function.

With applications to Biology, Medicine, Agriculture and Industry

How do we do Bioinformatics?

 A "bioinformatics approach" involves the application of computer algorithms, computer models and computer databases with the broad goal of understanding the action of both individual genes, transcripts, proteins and large collections of these entities.



How do we actually do Bioinformatics?

Pre-packaged tools and databases

- Many online
- Most are free to use
- Time consuming methods require downloading...

Advanced tool application & development

- Mostly on a UNIX environment
- Knowledge of programing languages frequently required (e.g. R, Python, Perl, C, Java, Fortran)
- May require specialized high performance computing...

How do we actually do Bioinformatics?

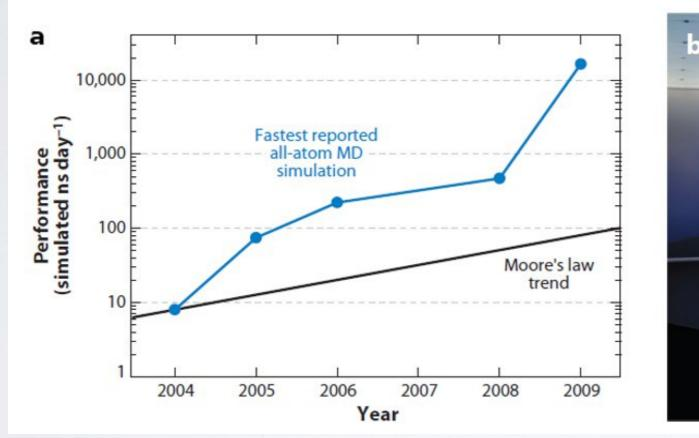
Pre-packaged tools and databases

- Many online
- Most are free to use
- Time consuming methods require downloading...

Advanced tool application & development

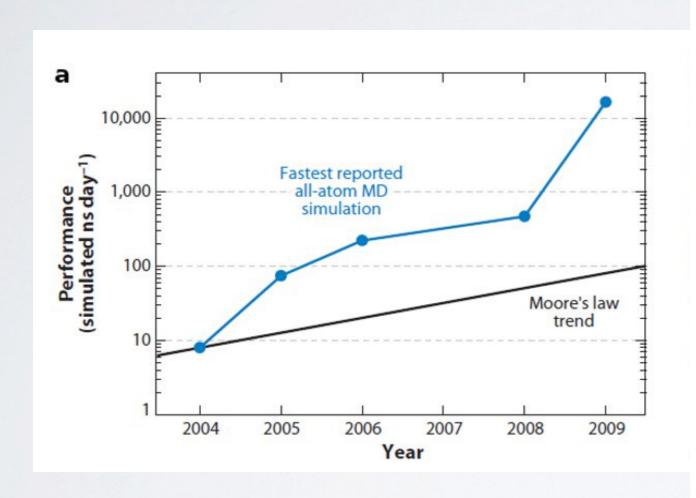
- Mostly on a UNIX environment
- Knowledge of programing languages frequently required (e.g. R, Python, Perl, C, Java, Fortran)
- May require specialized high performance computing...

SIDE-NOTE: SUPERCOMPUTERS AND GPUS





SIDE-NOTE: SUPERCOMPUTERS AND GPUS



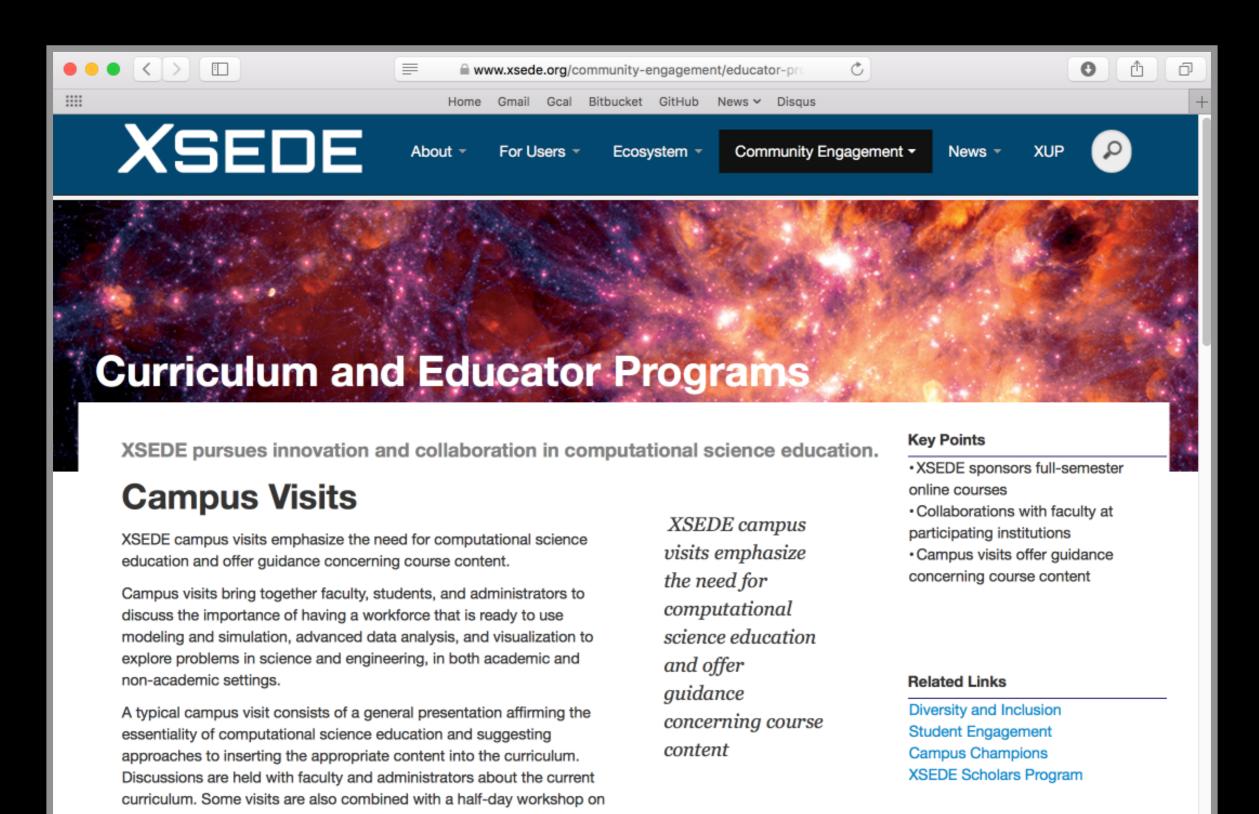


HOW COMPUTERS HAVE CHANGED

DATE	COST			
1967	\$408	0.1 MH	1 M8	HATT
2013	14,000	1 645	10 GB	LAPTOP
CHANGE	10,000	10,000	10,000	10,000

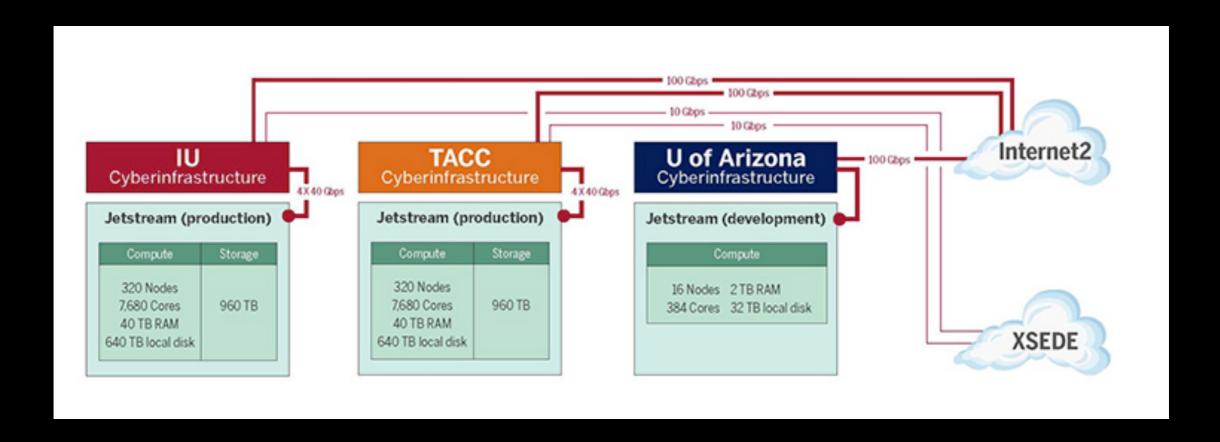
If cars were like computers then a new Volvo would cost \$3, would have a top speed of 1,000,000 Km/hr, would carry 50,000 adults and would park in a shootex.

NSF Extreme Science and Engineering Discovery Environment (XSEDE)



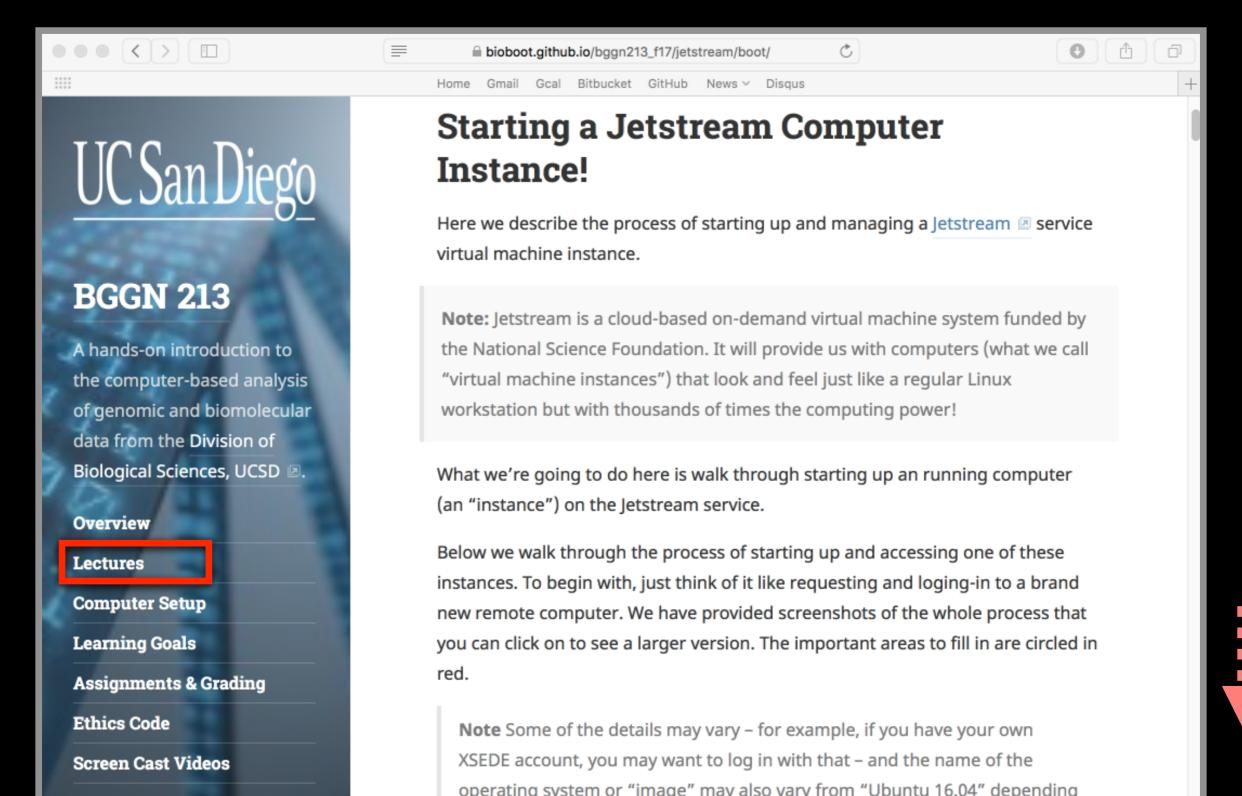
What is Jetstream?

 A new cloud computing environment based at Indiana University and the Texas Advanced Computing Center (TACC) providing on-demand access to interactive computing and data analysis resources.



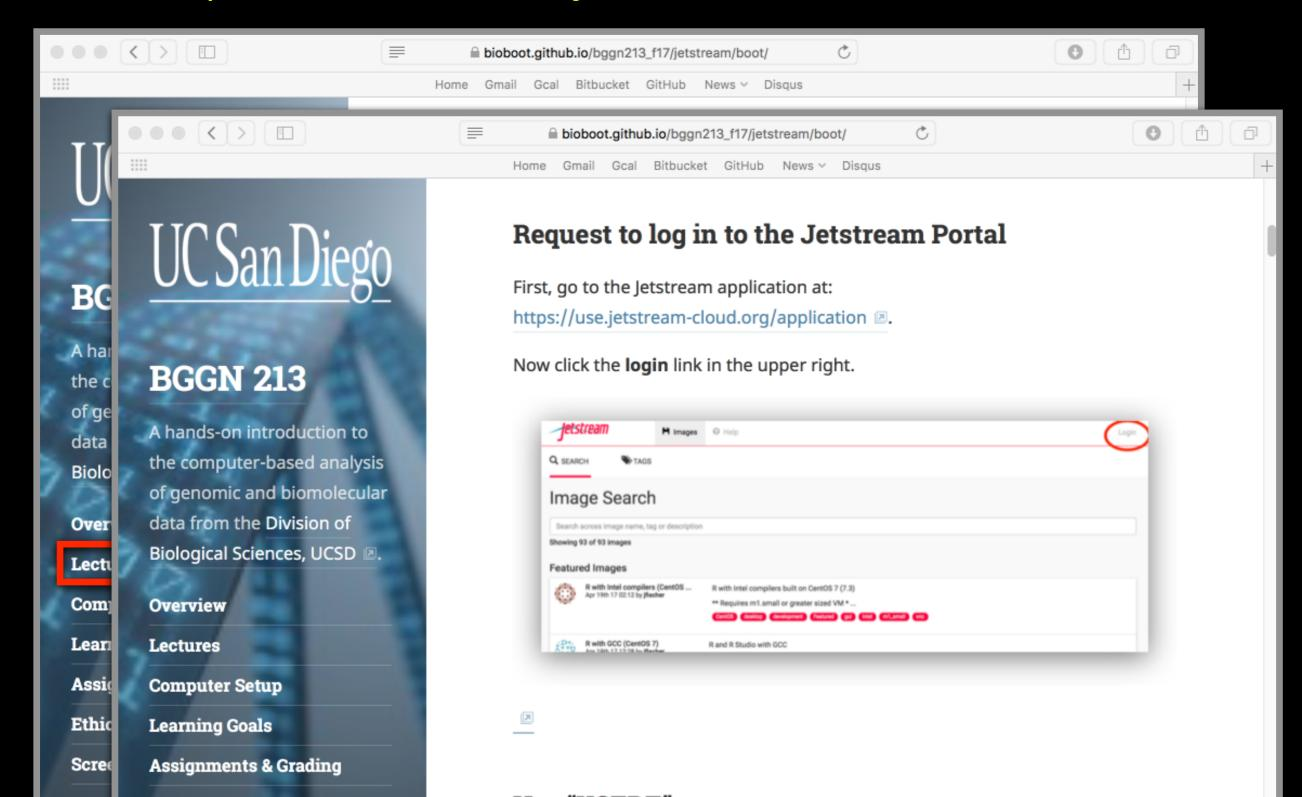
Jetstream tutorials

Developed user friendly labs for Jetstream basics



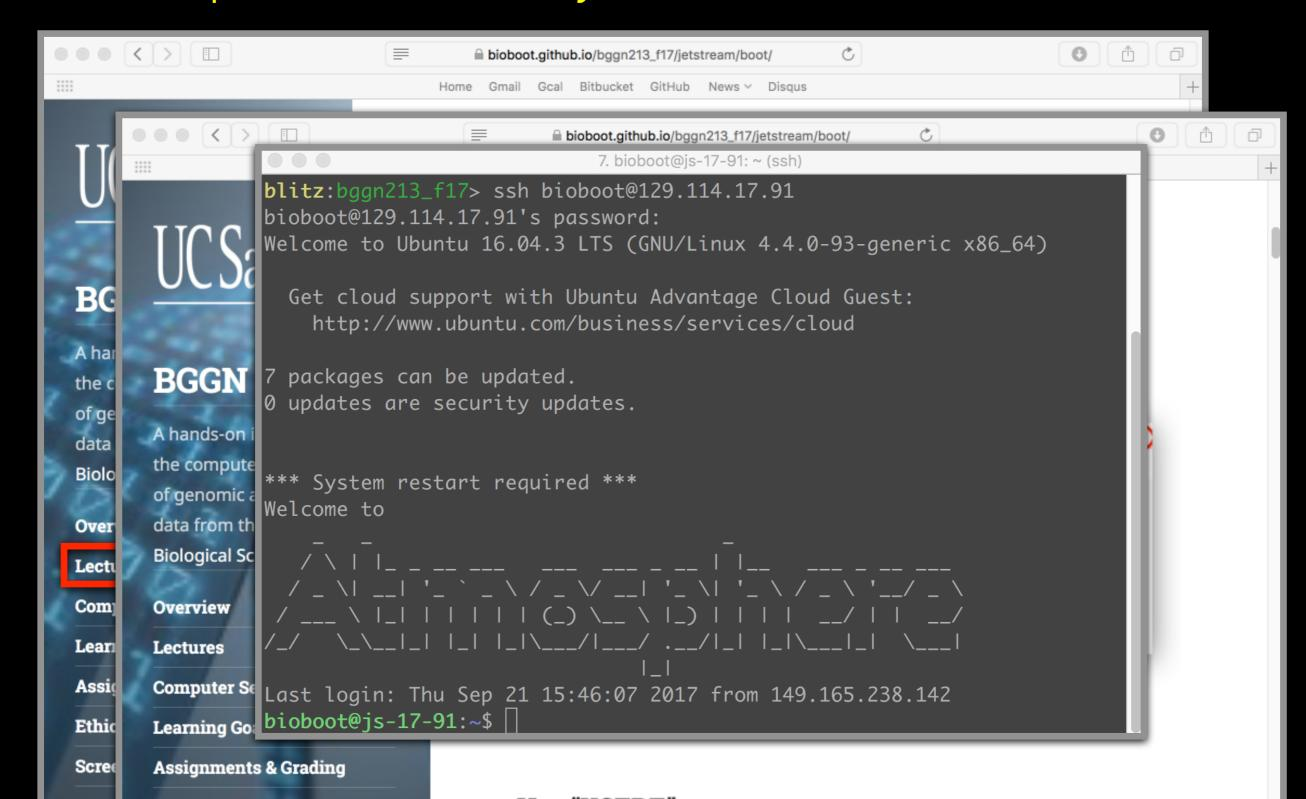
Jetstream tutorials

Developed user friendly labs for Jetstream basics



Jetstream tutorials

Developed user friendly labs for Jetstream basics



Skepticism & Bioinformatics

We have to approach computational results the same way we do wet-lab results:

- Do they make sense?
- Is it what we expected?
- Do we have adequate controls, and how did they come out?
- Modeling is modeling, but biology is different...

 What does this model actually contribute?
- Avoid the miss-use of 'black boxes'

Skepticism & Bioinformatics

Gunnar von Heijne in "Sequence Analysis in Molecular Biology; Treasure Trove or Trivial Pursuit" states:

"Think about what you're doing; use your knowledge of the molecular system involved to guide both your interpretation of results and your direction of inquiry; use as much information as possible; and do not blindly accept everything the computer offers you".

Key-Point: Avoid the miss-use of 'black boxes'!

Common problems with Bioinformatics

Confusing multitude of tools available

Each with many options and settable parameters

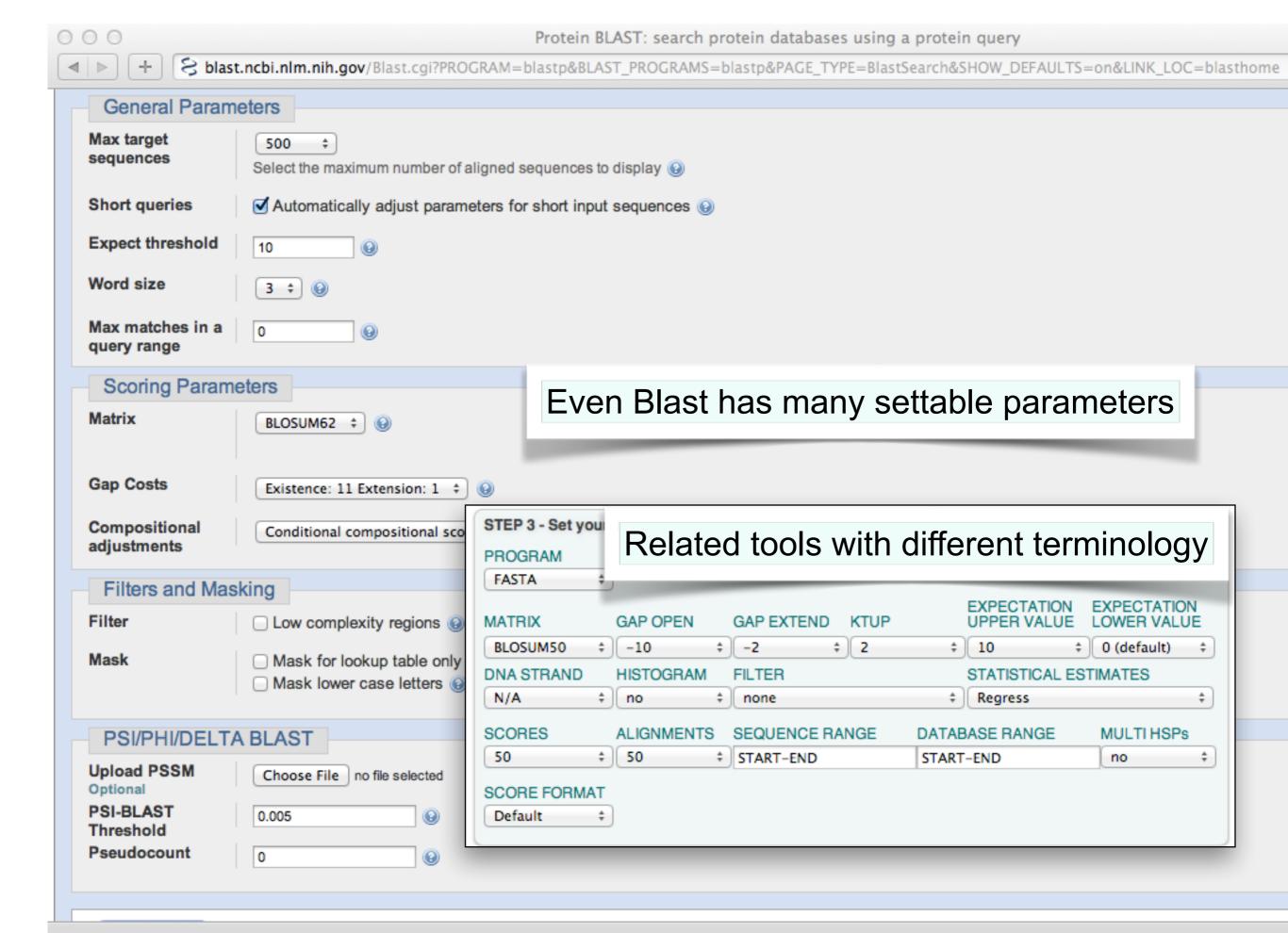
Most tools and databases are written by and for nerds

Same is true of documentation - if any exists!

Most are developed independently

Notable exceptions are found at the:

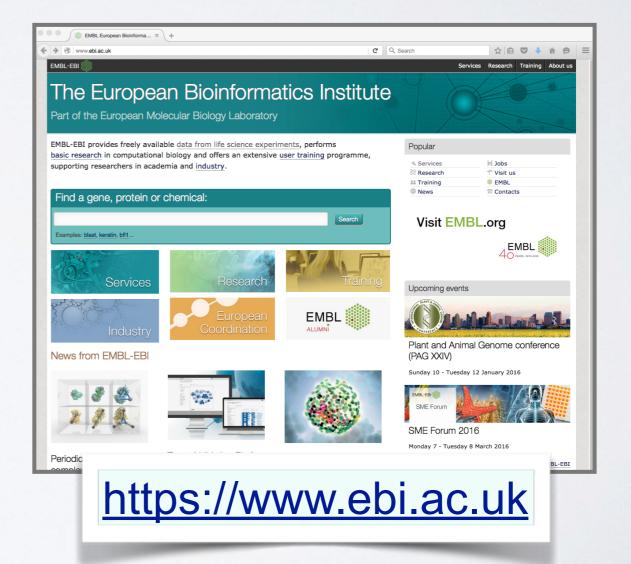
- EBI (European Bioinformatics Institute) and
- NCBI (National Center for Biotechnology Information)



Key Online Bioinformatics Resources: NCBI & EBI

The NCBI and EBI are invaluable, publicly available resources for biomedical research





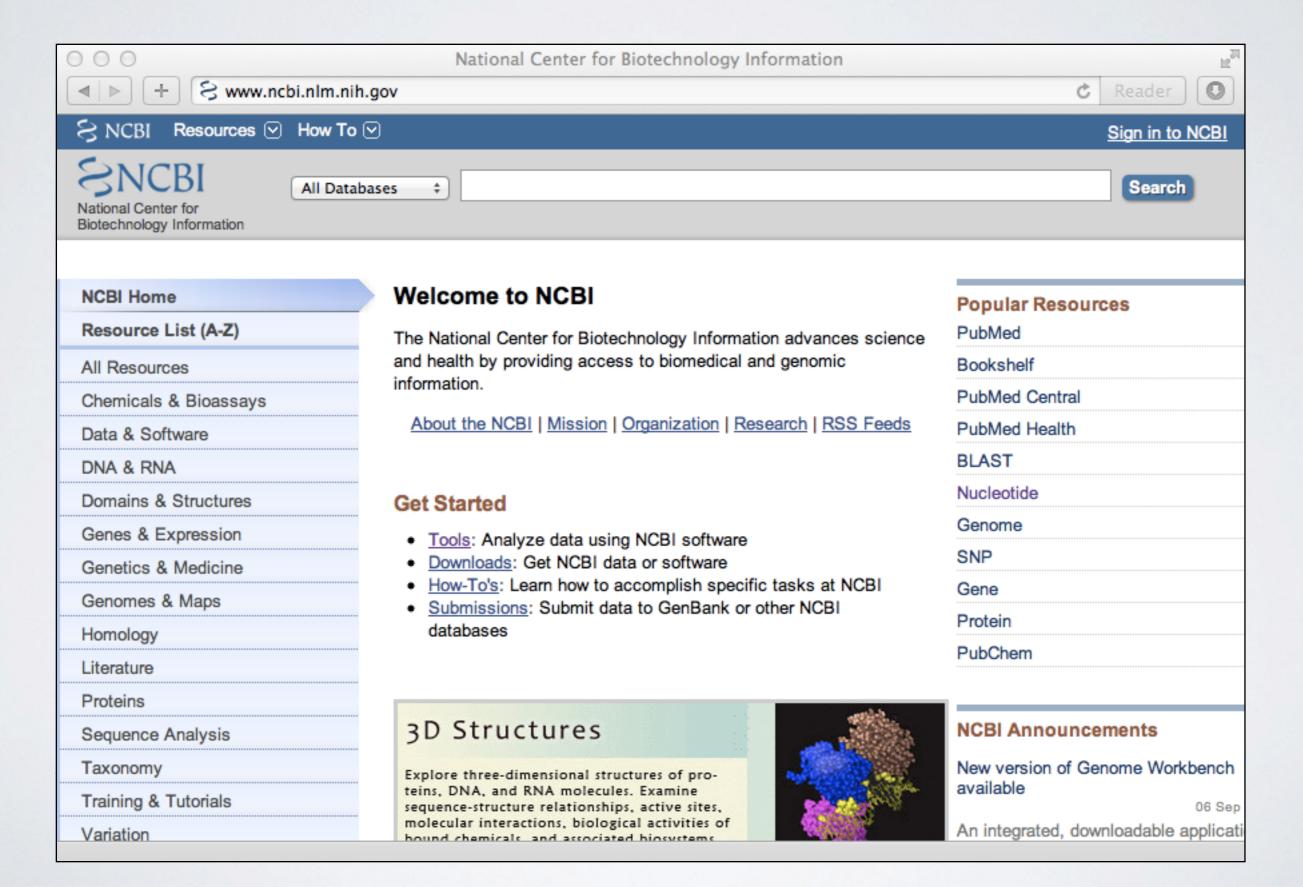
National Center for Biotechnology Information (NCBI)

- Created in 1988 as a part of the National Library of Medicine (NLM) at the National Institutes of Health
- NCBI's mission includes:
 - Establish public databases
 - Develop software tools
 - Education on and dissemination of biomedical information

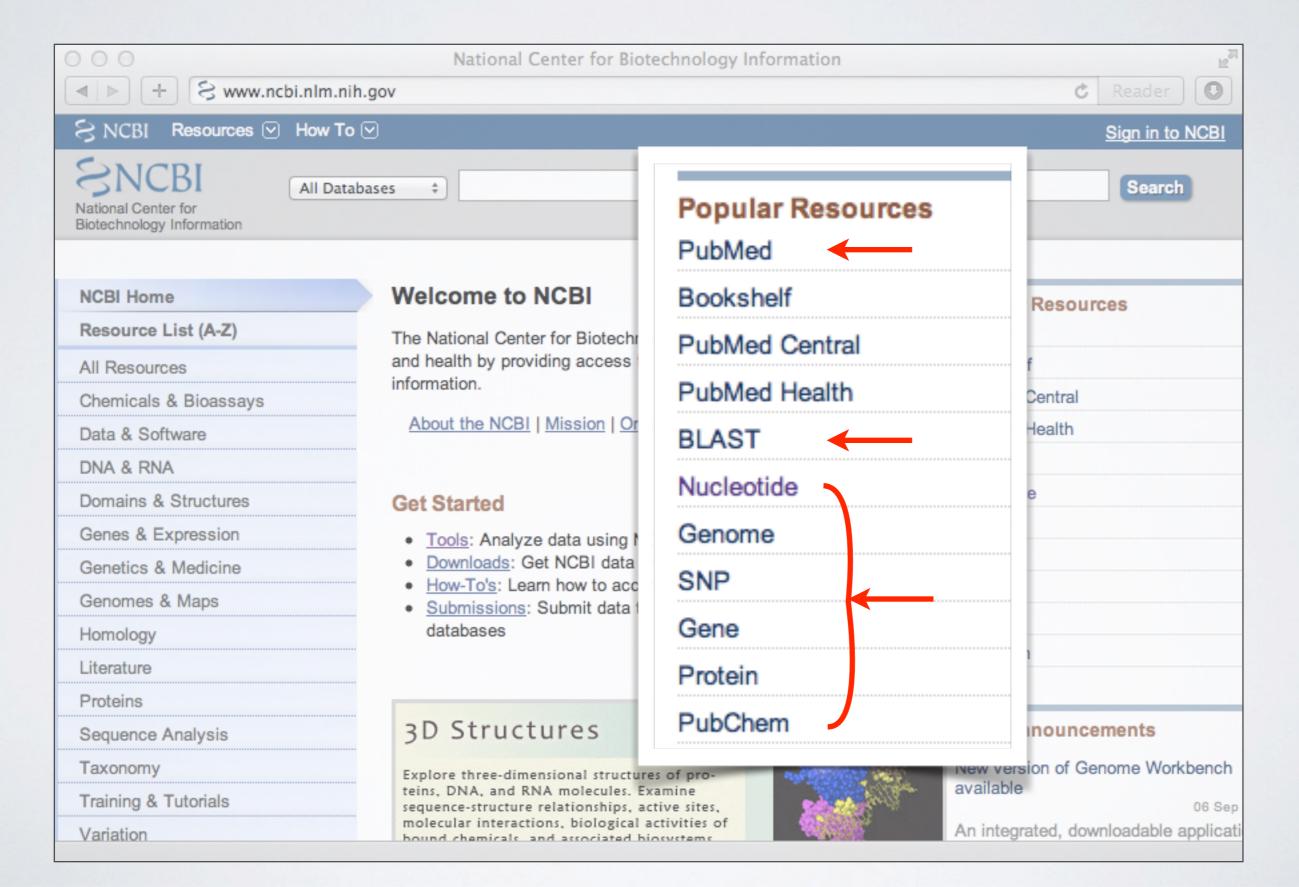


 We will cover a number of core NCBI databases and software tools in the lecture

http://www.ncbi.nlm.nih.gov



http://www.ncbi.nlm.nih.gov

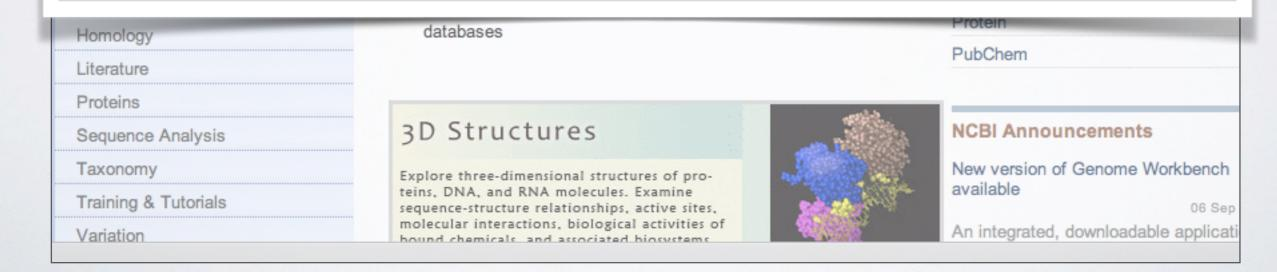


http://www.ncbi.nlm.nih.gov



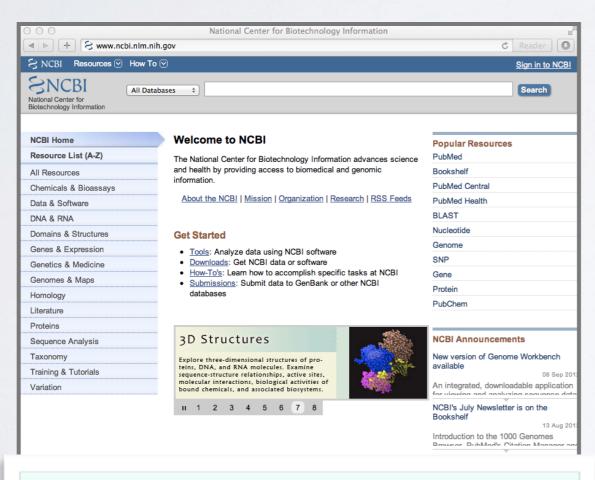
Notable NCBI databases include: **GenBank**, **RefSeq**, PubMed, dbSNP

and the search tools **ENTREZ** and **BLAST**

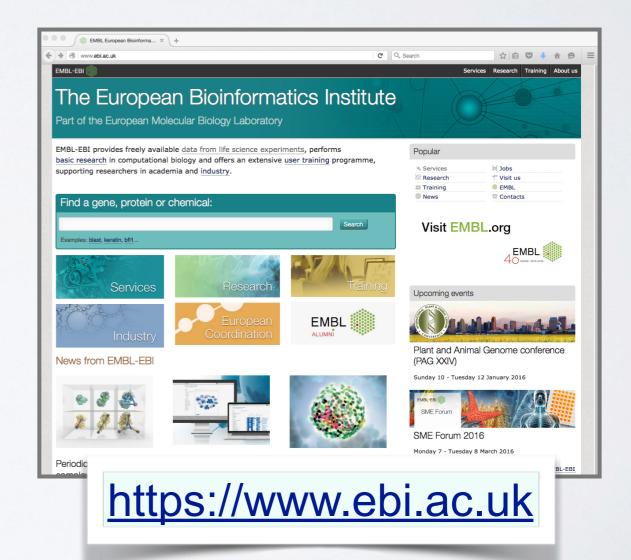


Key Online Bioinformatics Resources: NCBI & EBI

The NCBI and EBI are invaluable, publicly available resources for biomedical research



http://www.ncbi.nlm.nih.gov




European Bioinformatics Institute (EBI)

- Created in 1997 as a part of the European Molecular Biology Laboratory (EMBL)
- EBI's mission includes:
 - providing freely available data and bioinformatics services
 - and providing advancedbioinformatics training

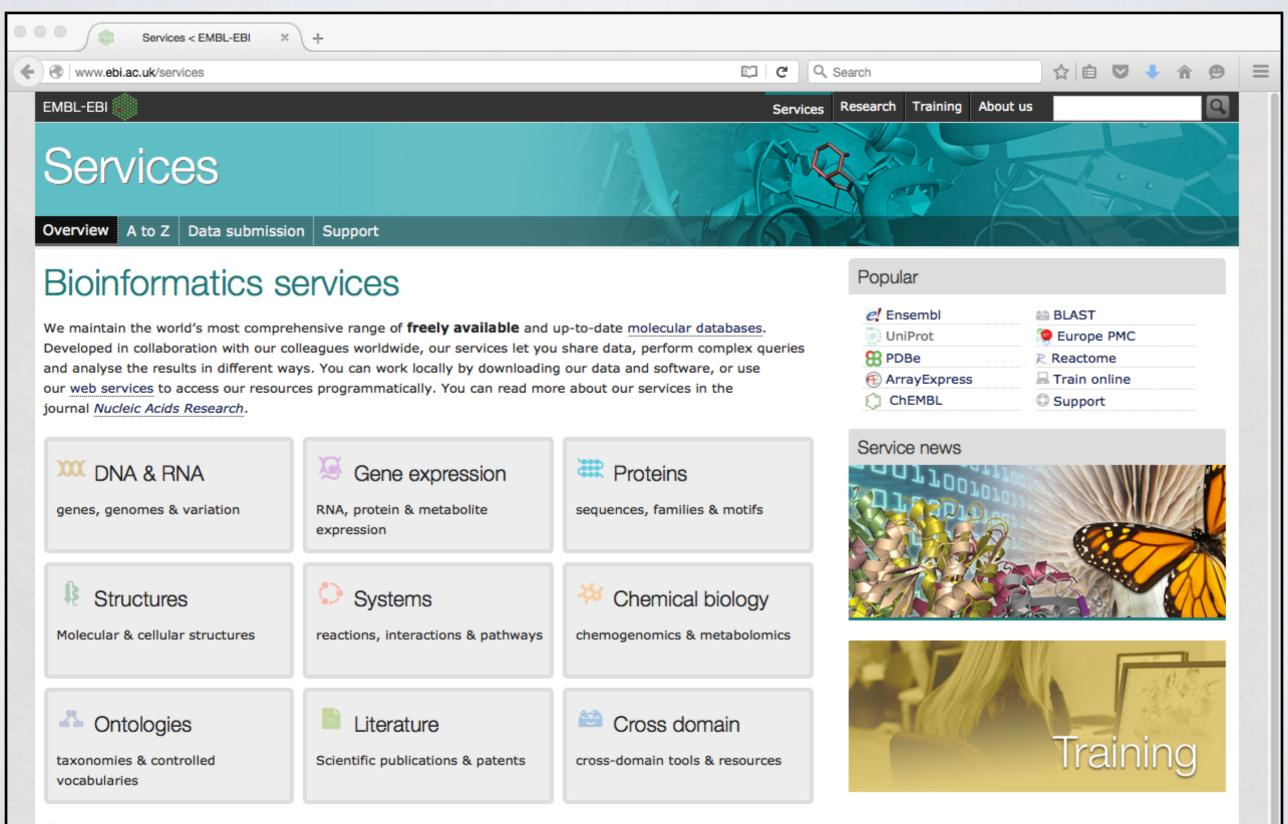


 We will briefly cover several EBI databases and tools that have advantages over those offered at NCBI

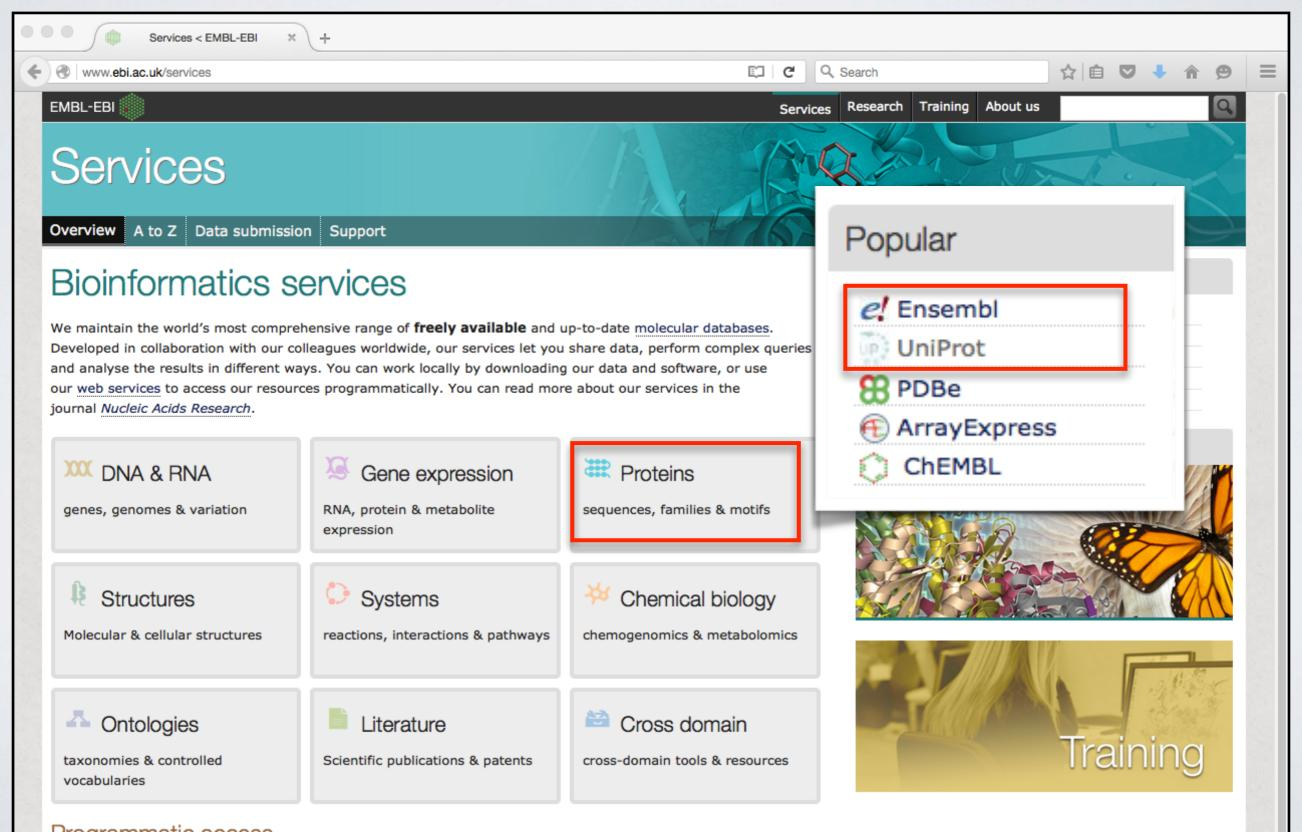
The EBI maintains a number of high quality curated secondary databases and associated tools



The EBI maintains a number of high quality curated **secondary databases** and associated tools

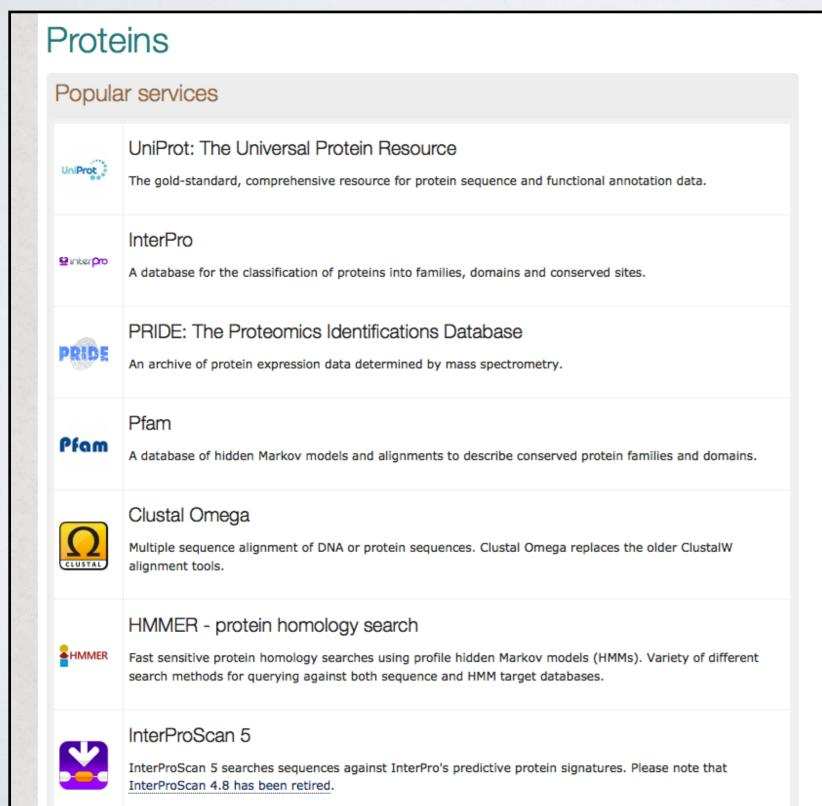


The EBI maintains a number of high quality curated **secondary databases** and associated tools



https://www.ebi.ac.uk


The EBI makes available a wider variety of online tools than NCBI



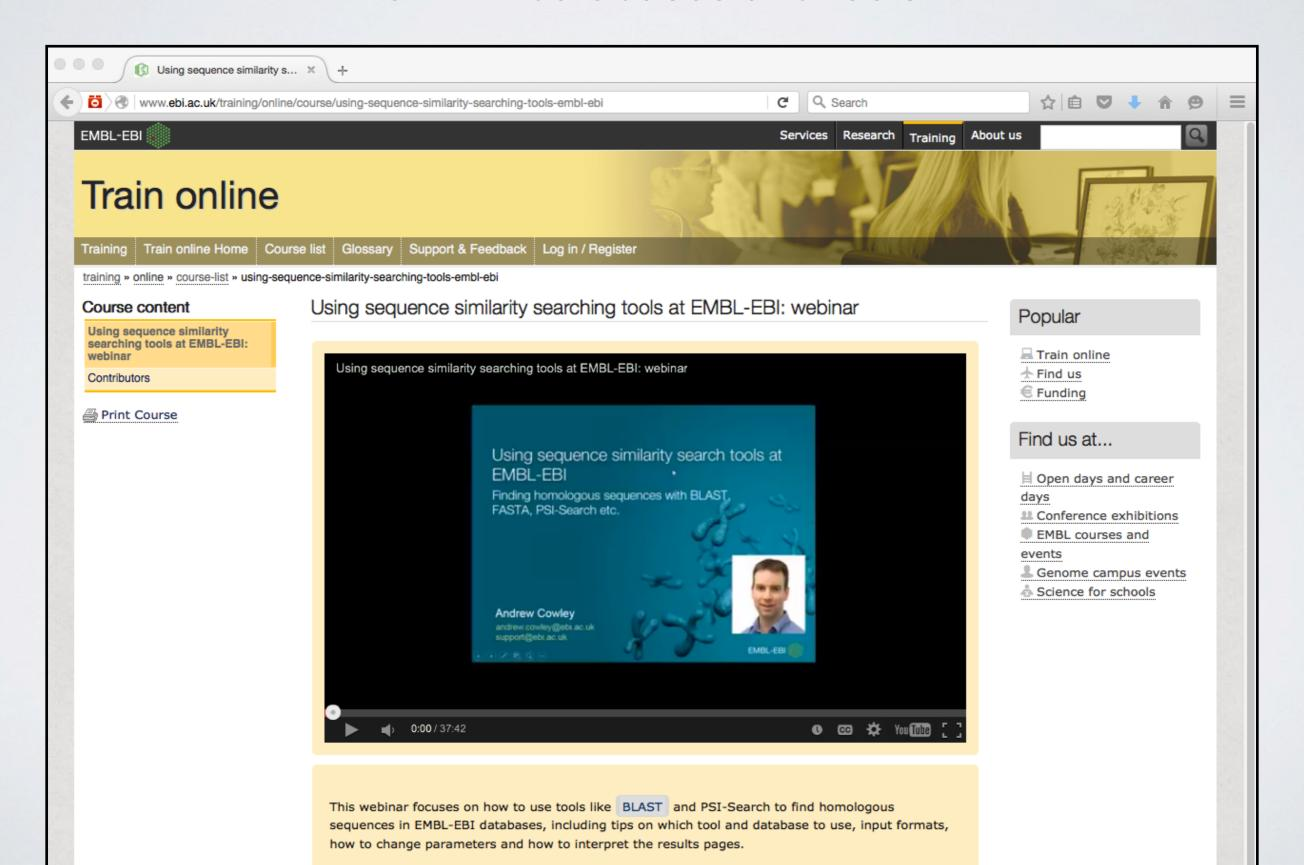
Quick links

- Popular services in this category
- o All services in this category
- o Project websites in this category

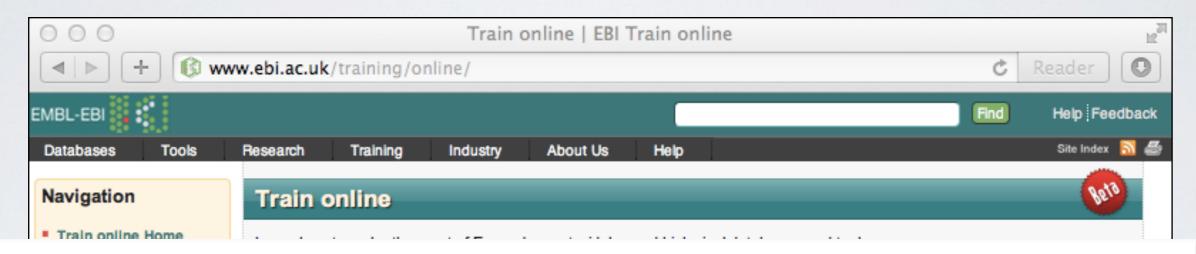
The EBI also provides a growing selection of **online tutorials** on EBI databases and tools



The EBI also provides a growing selection of **online tutorials** on EBI databases and tools

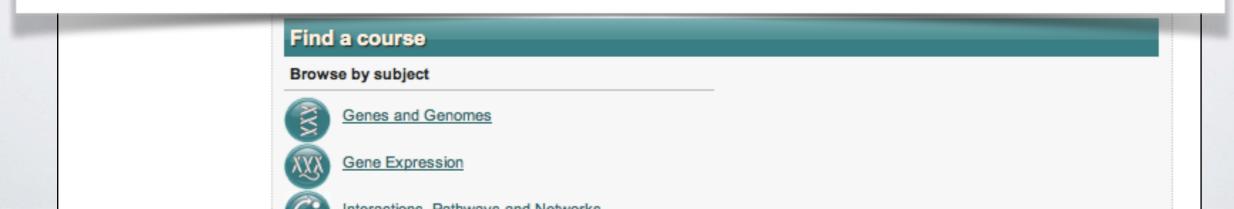


The EBI also provides a growing selection of **online tutorials** on EBI databases and tools



Notable EBI databases include: ENA, <u>UniProt</u>, <u>Ensembl</u>

and the tools <u>FASTA</u>, <u>BLAST</u>, <u>InterProScan</u>, <u>MUSCLE</u>, <u>DALI</u>, <u>HMMER</u>



Next Class...

MAJOR BIOINFORMATICS DATABASES AND ASSOCIATED ONLINE TOOLS

Bioinformatics Databases

AATDB, AceDb, ACUTS, ADB, AFDB, AGIS, AMSdb, ARR, AsDb, BBDB, BCGD, Beanref, Biolmage, BioMagResBank, BIOMDB, BLOCKS, BovGBASE, BOVMAP, BSORF, BTKbase, CANSITE, CarbBank, CARBHYD, CATH, CAZY, CCDC, CD4OLbase, CGAP, ChickGBASE, Colibri, COPE, CottonDB, CSNDB, CUTG, CyanoBase, dbCFC, dbEST, dbSTS, DDBJ, DGP, DictyDb, Picty_cDB, DIP, DOGS, DOMO, DPD, DPInteract, ECDC, ECGC, EC02DBASE, EcoCyc, EcoGene, EMBL, EMD db, ENZYME, EPD, EpoDB, ESTHER, FlyBase, FlyView, GCRDB, GDB, GENATLAS, Genbank, GeneCards, Genlilesne, GenLink, GENOTK, GenProtEC, GIFTS, GPCRDB, GRAP, GRBase, gRNAsdb, GRR, GSDB, HAEMB, HAMSTERS, HEART-2DPAGE, HEXAdb, HGMD, HIDB, HIDC, HIVdb, HotMolecBase, HOVERGEN, HPDB, HSC-2DPAGE, ICN, ICTVDB, IL2RGbase, IMGT, Kabat, KDNA, KEGG, Klotho, LGIC, MAD, MaizeDb, MDB, Medline, Mendel, MEROPS, MGDB, MGI, MHCPEP5 Micado, MitoDat, MITOMAP, MJDB, MmtDB, Mol-R-Us, MPDB, MRR, MutBase, MycDB, NDB, NRSub, 0-lycBase, OMIA, OMIM, OPD, ORDB, OWL, PAHdb, PatBase, PDB, PDD, Pfam, PhosphoBase, PigBASE, PIR, PKR, PMD, PPDB, PRESAGE, PRINTS, ProDom, Prolysis, PROSITE, PROTOMAP, RatMAP, RDP, REBASE, RGP, SBASE, SCOP, SeqAnaiRef, SGD, SGP, SheepMap, Soybase, SPAD, SRNA db, SRPDB, STACK, StyGene, Sub2D, SubtiList, SWISS-2DPAGE, SWISS-3DIMAGE, SWISS-MODEL Repository, SWISS-PROT, TelDB, TGN, tmRDB, TOPS, TRANSFAC, TRR, UniGene, URNADB, V BASE, VDRR, VectorDB, WDCM, WIT, WormPep, etc !!!!

Bioinformatics Databases

```
AATDB, AceDb, ACUTS, ADB, AFDB, AGIS, AMSdb, ARR, AsDb, BBDB, BCCT
                                                                   Beanref,
        There are lots of Bioinformatics Databases
 Biolmage, BioMagResBank, BIOMDB, BLOCKS, BovGBASE, BOVA
                                                                   TKbase,
     CANSITE, CarbBank, CARBHYD, CATH, CA7Y
                                                                   AP,
       For a annotated listing of major bioinformatics
  ChickGBASE, Colibri, COPE, CottonDR
                                                                    bEST,
           databases please see the online handout
 dbSTS, DDBJ, DGP, DictyDb D'
                                                                     CDC.
ECGC, EC02DBASE
                                                                     THER,
FlyBase F
                                                                      Link,
                      < Major Databases.pdf >
                                                                    IAEMB.
                                                KGbase, IMGT, Kabat,
                                   Medline, Mendel, MEROPS, MGDB, MGI,
                            MAP, MIDB, MmtDB, Mol-R-Us, MPDB, MRR, MutBase,
MHC
                   o, O-TycBase, OMIA, OMIM, OPD, ORDB, OWL, PAHdb, PatBase,
 Myd
        Pfam, PhosphoBase, PigBASE, PIR, PKR, PMD, PPDB, PRESAGE, PRINTS,
 ProDom, Prolysis, PROSITE, PROTOMAP, RatMAP, RDP, REBASE, RGP, SBASE, SCOP,
     SegAnaiRef, SGD, SGP, SheepMap, Soybase, SPAD, SRNA db, SRPDB, STACK,
    StyGene, Sub2D, SubtiList, SWISS-2DPAGE, SWISS-3DIMAGE, SWISS-MODEL
   Repository, SWISS-PROT, TelDB, TGN, tmRDB, TOPS, TRANSFAC, TRR, UniGene,
     URNADB, V BASE, VDRR, VectorDB, WDCM, WIT, WormPep, etc ..... !!!!
```

Side-note: Databases come in all shapes and sizes











Databases can be of variable quality and often there are multiple databases with overlapping content.

Primary, secondary & composite databases

Bioinformatics databases can be usefully classified into *primary*, secondary and composite according to their data source.

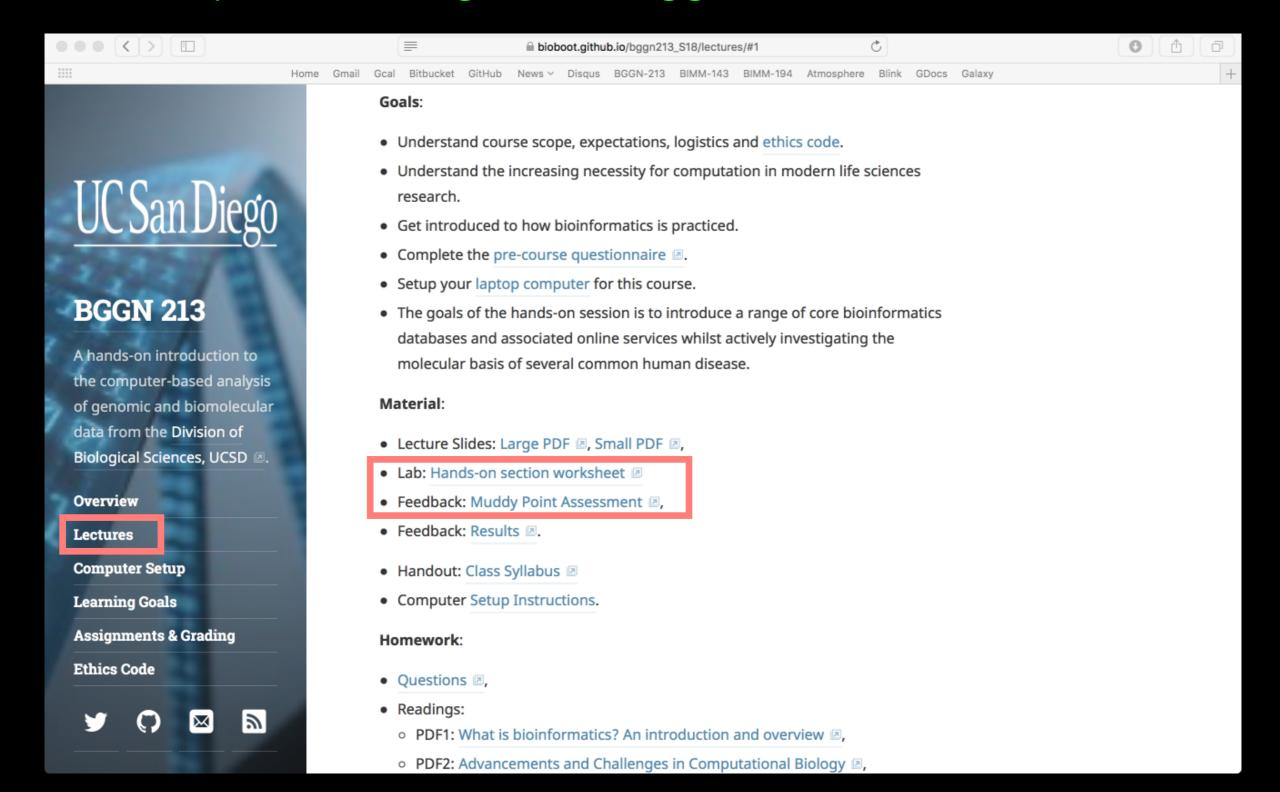
- Primary databases (or <u>archival databases</u>) consist of data derived experimentally.
 - GenBank: NCBI's primary nucleotide sequence database.
 - PDB: Protein X-ray crystal and NMR structures.
- Secondary databases (or <u>derived databases</u>) contain information derived from a primary database.
 - RefSeq: non redundant set of curated reference sequences primarily from GenBank
 - PFAM: protein sequence families primarily from UniProt and PDB
- Composite databases (or metadatabases) join a variety of different primary and secondary database sources.
 - OMIM: catalog of human genes, genetic disorders and related literature
 - GENE: molecular data and literature related to genes with extensive links to other databases.

Today's Menu

Course Logistics	Website, screencasts, survey, ethics, assessment and grading.	
Learning Objectives	What you need to learn to succeed in this course.	
Course Structure	Major lecture topics and specific leaning goals.	
Introduction to Bioinformatis	Introducing the <i>what</i> , <i>why</i> and <i>how</i> of bioinformatics?	
Bioinformatics Database	Hands-on exploration of several major databases and their associated tools.	

Your Turn!

https://bioboot.github.io/bggn213_S18/lectures/#1



BGGN-213: FOUNDATIONS OF BIOINFORMATICS (Lecture 1)

Bioinformatics Databases and Key Online Resources

https://bioboot.github.io/bggn213 S18/lectures/#1 Dr. Barry Grant

<u>Overview</u>: The purpose of this lab session is to introduce a range of bioinformatics databases and associated services available on the Web whilst investigating the molecular basis of a common human disease.

Sections 1 and 2 deal with querying and searching GenBank, GENE and OMIM databases at NCBI. Sections 3 and 4 provide exposure to EBI resources for comparing proteins and visualizing protein structures. Finally, section 5 provides an opportunity to explore these and other databases further with additional examples.

Side-note: The Web is a dynamic environment, where information is constantly added and removed. Servers "go down", links change without warning, etc. This can lead to "broken" links and results not being returned from services. Don't give up - give it a second go and try a search engine using terms related to the page you are trying to access.

Section 1

The following transcript was found to be abundant in a human patient's blood sample.

>example1

The only information you are given is the above sequence so you must begin your investigation with a sequence search - for this example we will use NCBI's **BLAST** service at: http://blast.ncbi.nlm.nih.gov/

Note that there are several different "basic BLAST" programs available at NCBI (including nucleotide BLAST, protein BLAST, and BLASTx).

YOUR TURN!

There are five major hands-on sections including:

1.	BLAST, GenBank and OMIM @ NCBI	[~35 mins]
2.	GENE database @ NCBI	[~15 mins]
	— BREAK —	
3.	UniProt & Muscle @ EBI	[~25 mins]
4.	PFAM, PDB & NGL	[~30 mins]
	— BREAK —	

[~30 mins]

- Please do answer the last review question (Q19).
- We encourage <u>discussion</u> and <u>exploration</u>!

5. Extension exercises

YOUR TURN!

There are five major hands-on sections including:

- 1. BLAST, GenBank and OMIM @ NCBI
- 2. GENE database @ NCBI

```
— BREAK —
```

- 3. UniProt & Muscle @ EBI
- 4. PFAM, PDB & NGL

```
— BREAK —
```

5. Extension exercises

```
End times:
[2:35 pm]
[2:55 pm]
— 3:10 pm —
[3:30 pm]
[4:00 pm]
— 4:10 pm —
```

[4:40 pm]

- ▶ Please do answer the last review question (Q19).
- We encourage <u>discussion</u> and <u>exploration</u>!

SUMMARY

- Bioinformatics is computer aided biology.
- Bioinformatics deals with the collection, archiving, organization, and interpretation of a wide range of biological data.
- The NCBI and EBI are major online bioinformatics service providers.
- Introduced Gene, UniProt, PDB databases as well as a number of 'boutique' databases including PFAM and OMIM.

HOMEWORK

http://thegrantlab.org/bggn213/

- Complete the initial course questionnaire:
- Check out the "Background Reading" material online:
- Complete the lecture 1 homework questions:

