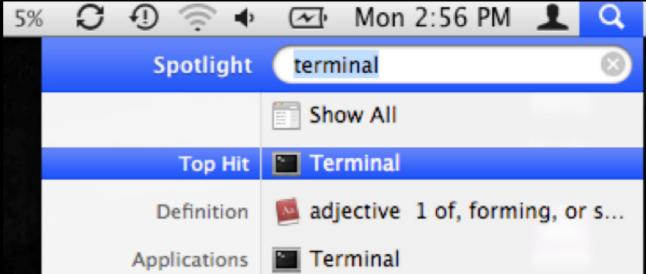
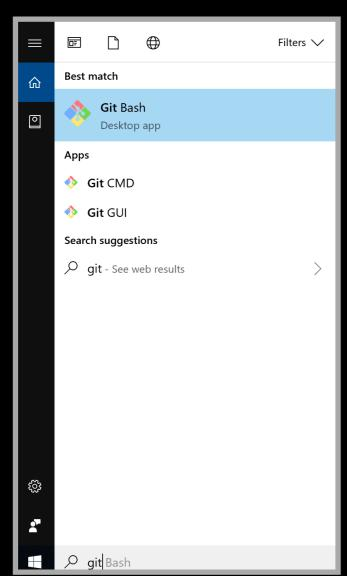


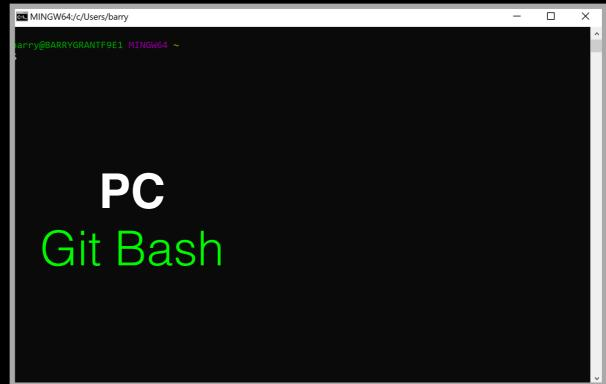
Oo lit tourself.

#### Lets get started...



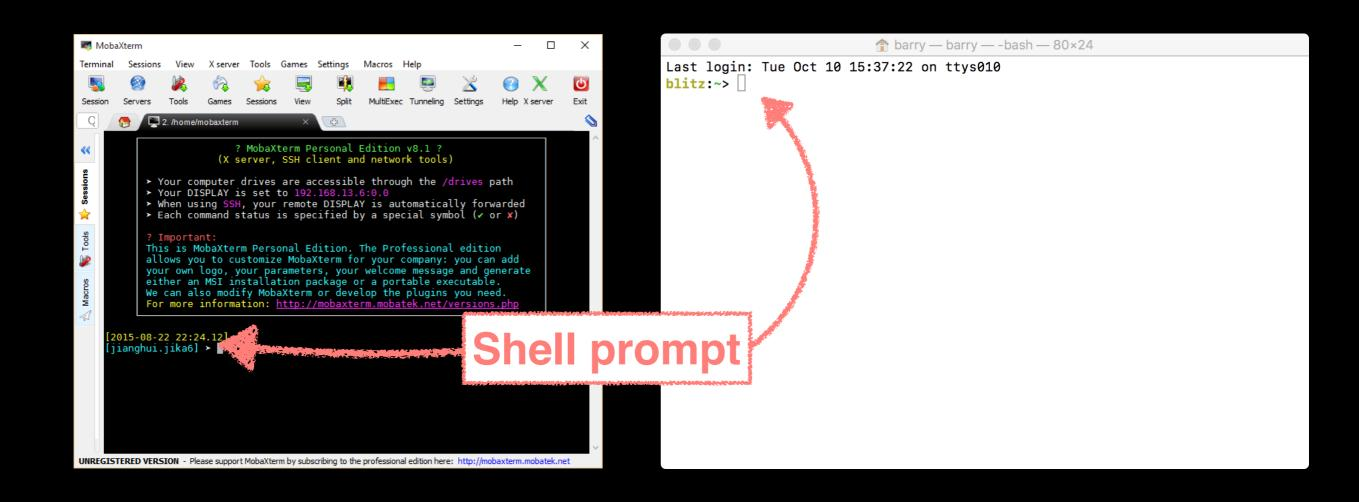






#### SideNote: Terminal vs Shell

- Shell: A command-line interface that allows a user to interact with the operating system by typing commands.
- Terminal [emulator]: A graphical interface to the shell (i.e. the window you get when you launch Git Bash/iTerm/etc.).



# Introduction To I Section To

# Introduction To

#### 2. class-material (bash)


- # Print Working Directory: a.k.a. where the hell am I? This is a comment line
- > pwd
  This is our first UNIX command :-)

Don't type the ">" bit it is the "shell prompt"!

- # List out the files and directories where you are
- > **s**

- Q. What do you see after each command?
- Q. Does it make sense if you compare to your <u>Mac: Finder</u> or <u>Windows: File Explorer</u>?

```
# On Mac only :(
> open .
# Note the [SPACE] is important
```



> curl -O https://bioboot.github.io/bggn213\_S18/class-material/bggn213\_01\_unix.zip

**Q**. Does what you see at each step make sense if you compare to your Mac: *Finder* or Windows: *File Explorer*?

- # Download any file to your current directory/folder
- > curl -O https://bioboot.github.io/bggn213\_S18/class-material/bggn213\_01\_unix.zip
- # List out the files and directories where you are (NB: Use TAB for auto-complete)
- > Is bggn213\_01\_unix.zip
- # Un-zip your downloaded file
- > unzip bggn213\_01\_unix.zip
- # Change directory (i.e. move to the folder named bggn213\_01\_unix)
- > cd bggn213\_01\_unix
- > **|s**
- > pwd
  - **Q**. Does what you see at each step make sense if you compare to your <u>Mac</u>: <u>Finder</u> or <u>Windows</u>: <u>File Explorer</u>?

) 🛑 🛑 2. class-material (bash)

- # Practice moving around the file system...
- > cd projects
- > **ls**
- > pwd
- > cd ...

#### Motivation


Why do we use Unix?

Modularity	Core programs are modular and work well with others			
Programmability	Best software development environment			
Infrastructure	Access to existing tools and cutting- edge methods			
Reliability	Unparalleled uptime and stability			
Unix Philosophy	Encourages open standards			

Modularity	Core programs are modular and work well with others			
Programmability	Best software development environment			
Infrastructure	Access to existing tools and cutting- edge methods			
Reliability	Unparalleled uptime and stability			
Unix Philosophy	Encourages open standards			


#### Modularity

The Unix shell was designed to allow users to easily build complex workflows by interfacing smaller **modular programs** together.



An alternative approach is to write a **single complex program** that takes raw data as input, and after hours of data processing, outputs publication figures and a final table of results.

All-in-one custom 'Monster' program



#### Advantages/Disadvantages

The 'monster approach' is customized to a particular project but results in massive, fragile and difficult to modify (therefore inflexible, untransferable, and error prone) code.

#### With modular workflows, it's easier to:

- Spot errors and figure out where they're occurring by inspecting intermediate results.
- Experiment with alternative methods by swapping out components.
- Tackle novel problems by remixing existing modular tools.

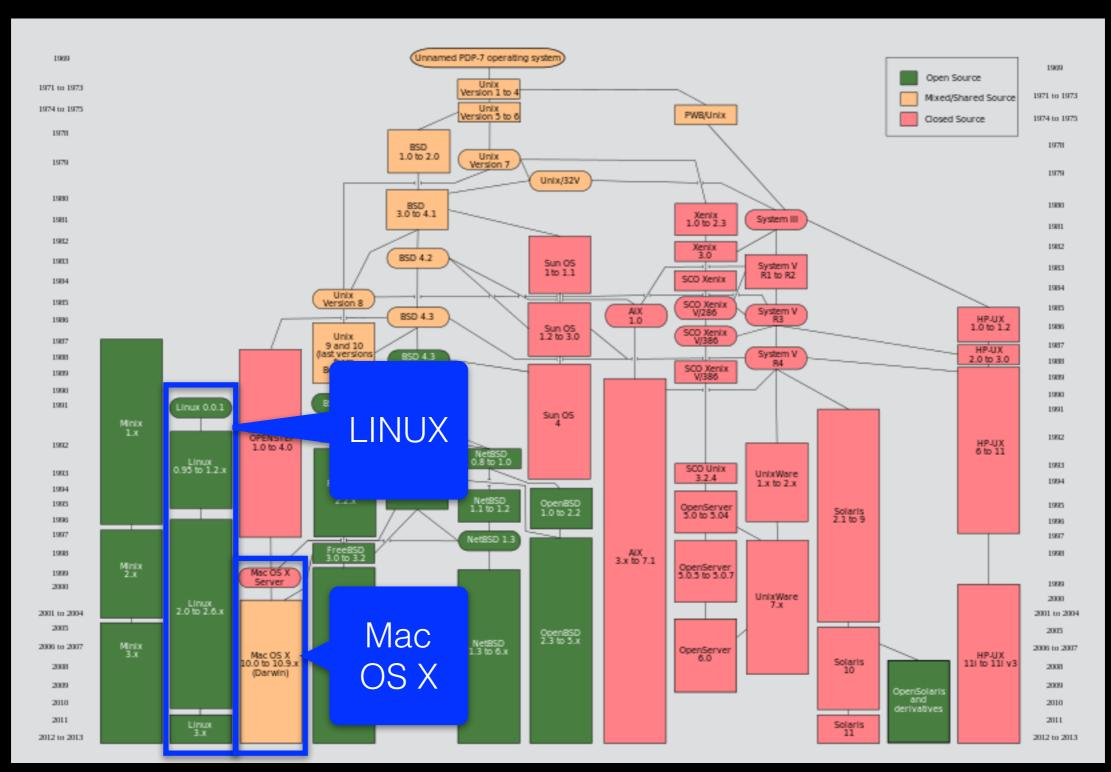
#### Unix 'Philosophy'

"Write programs that do one thing and do it well. Write programs to work together and that encourage open standards. Write programs to handle text streams, because that is a universal interface."



— Doug McIlory

#### Unix family tree [1969-2010]



Source: https://commons.wikimedia.org/wiki/File:Unix\_history-simple.svg

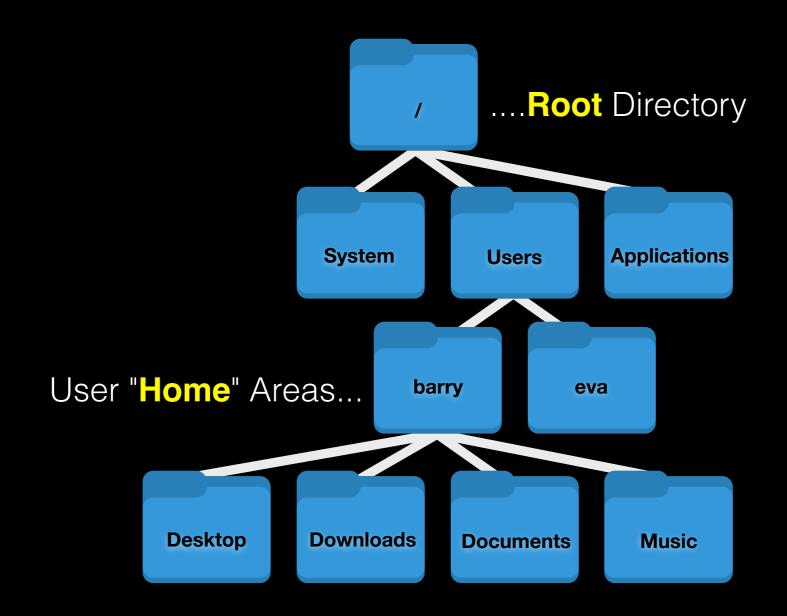
Basics	File Control	Viewing & Editing Files	Misc. useful	Power commands	Process related
ls	mv	less	curl	grep	top
cd	ср	head	chmod	find	ps
pwd	mkdir	tail	wc	sed	kill
man	rm	nano	echo	sudo	Crl-c
ssh	l (pipe)	touch	source	git	Crl-z
scp	> (write to file)		cat	R	bg
	<pre></pre> (read from file)		tmux	python	fg

Basics	File Control	Viewing & Editing Files	Misc. useful	Power commands	Process related
Is	mv	less	curl	grep	top
cd	ср	head	chmod	find	ps
pwd	mkdir	tail	wc	sed	kill
man	rm	nano	echo	sudo	Crl-c
ssh	(pipe)	touch	source	git	Crl-z
scp	> (write to file)		cat	R	bg
	<pre>(read from file)</pre>		tmux	python	fg

#### Beginning Unix

Getting started with basic Unix commands

Information in the **file system** is stored in files, which are stored in **directories** (folders). Directories can also store other directories, which forms a **directory tree**.

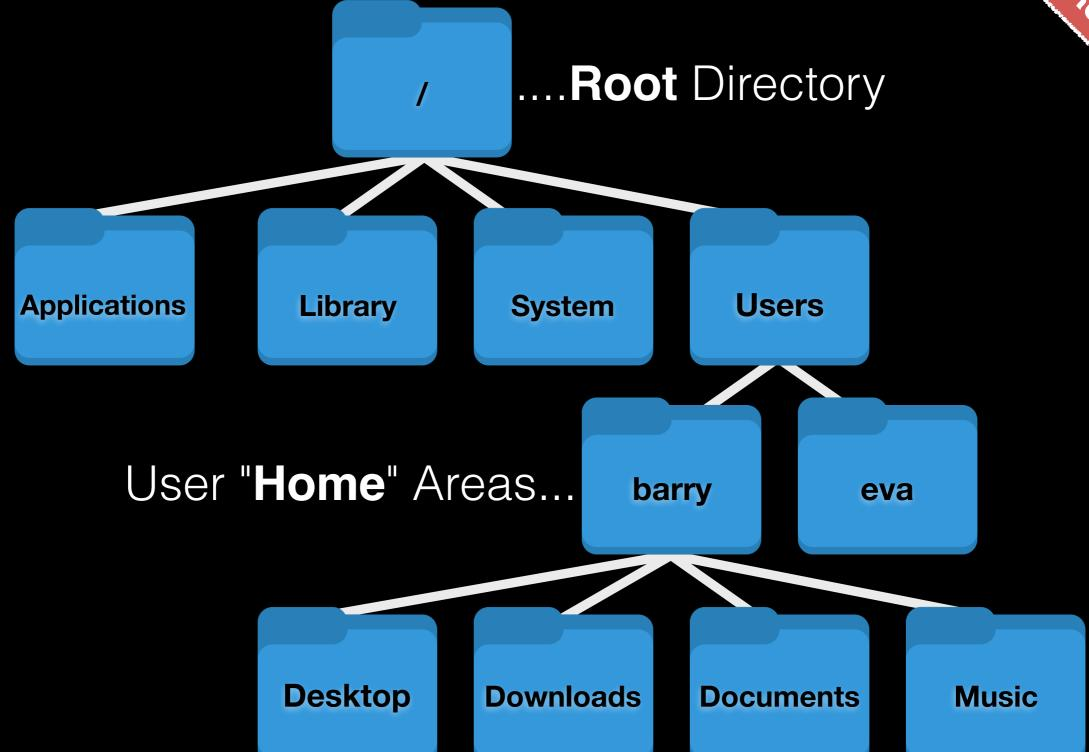


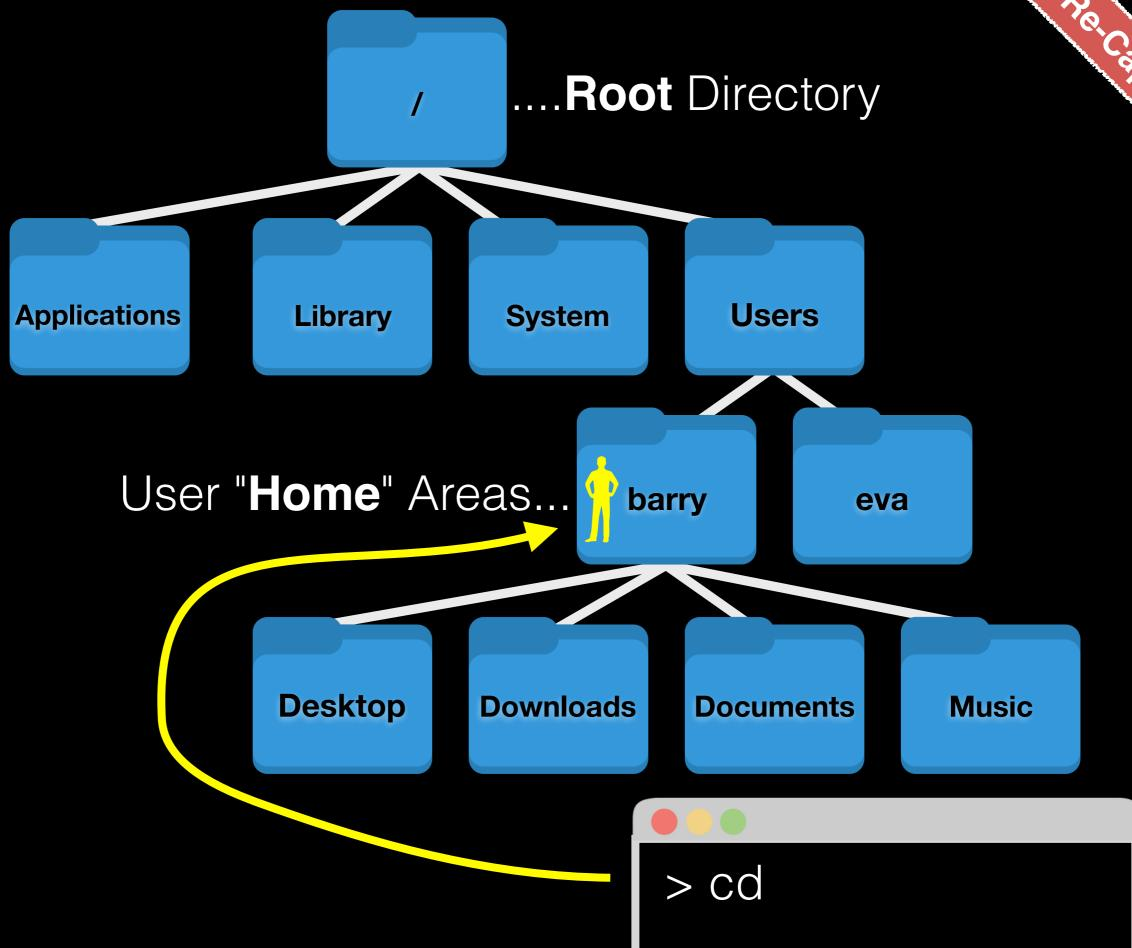
The forward slash character '/' is used to represent the root directory of the whole file system, and is also used to separate directory names.

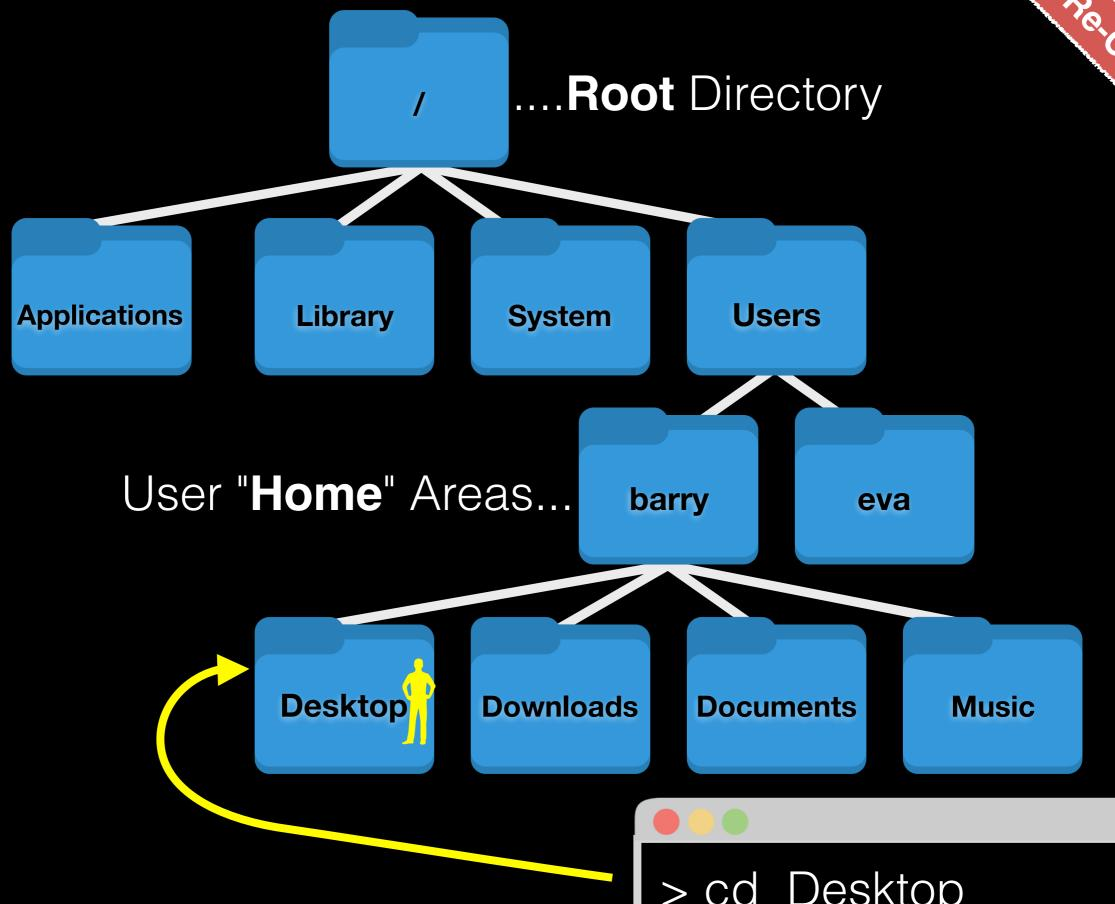
E.g. /Users/barry/Desktop/myfile.csv

#### UNIX Basics: Using the filesystem

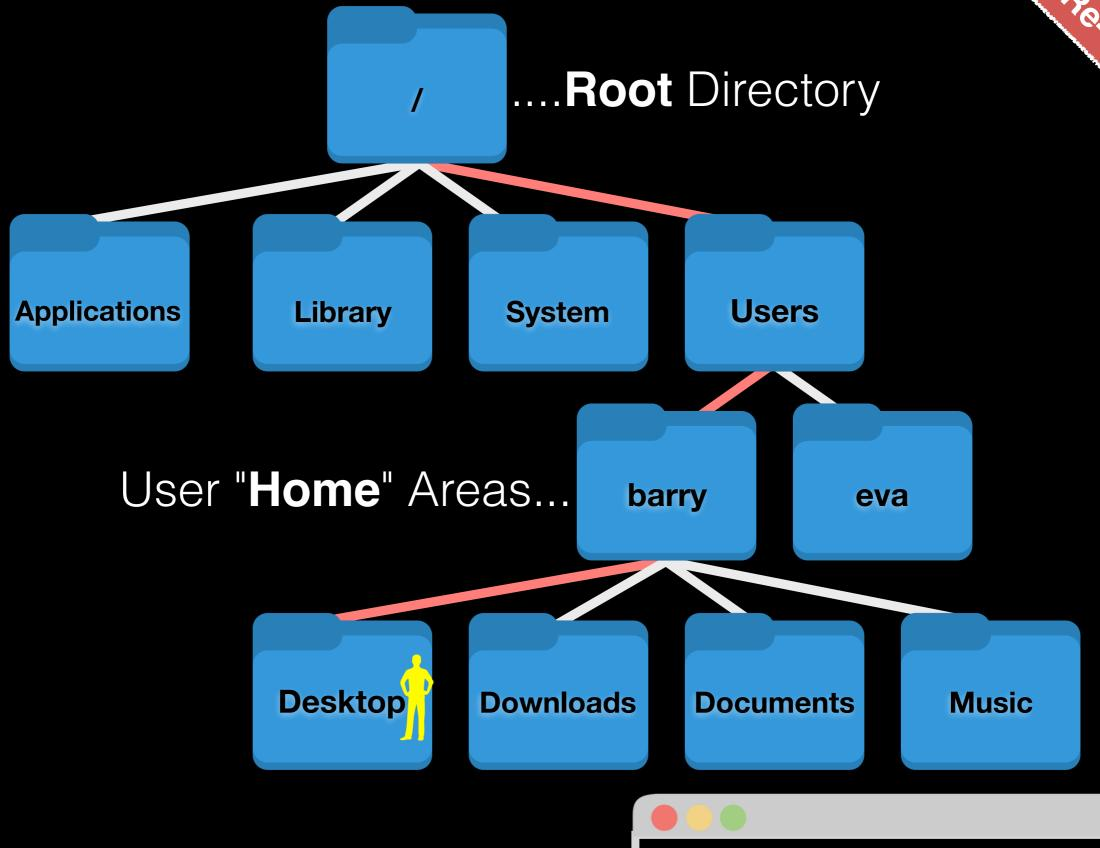
Is	List files and directories		
cd	Change directory (i.e. move to a different 'folder')		
pwd	Print working directory (which folder are you in)		
mkdir	<u>MaK</u> e a new <u>DIR</u> ectories		
ср	CoPy a file or directory to somewhere else		
mv	MoVe a file or directory (basically rename)		
rm	ReMove a file or directory		



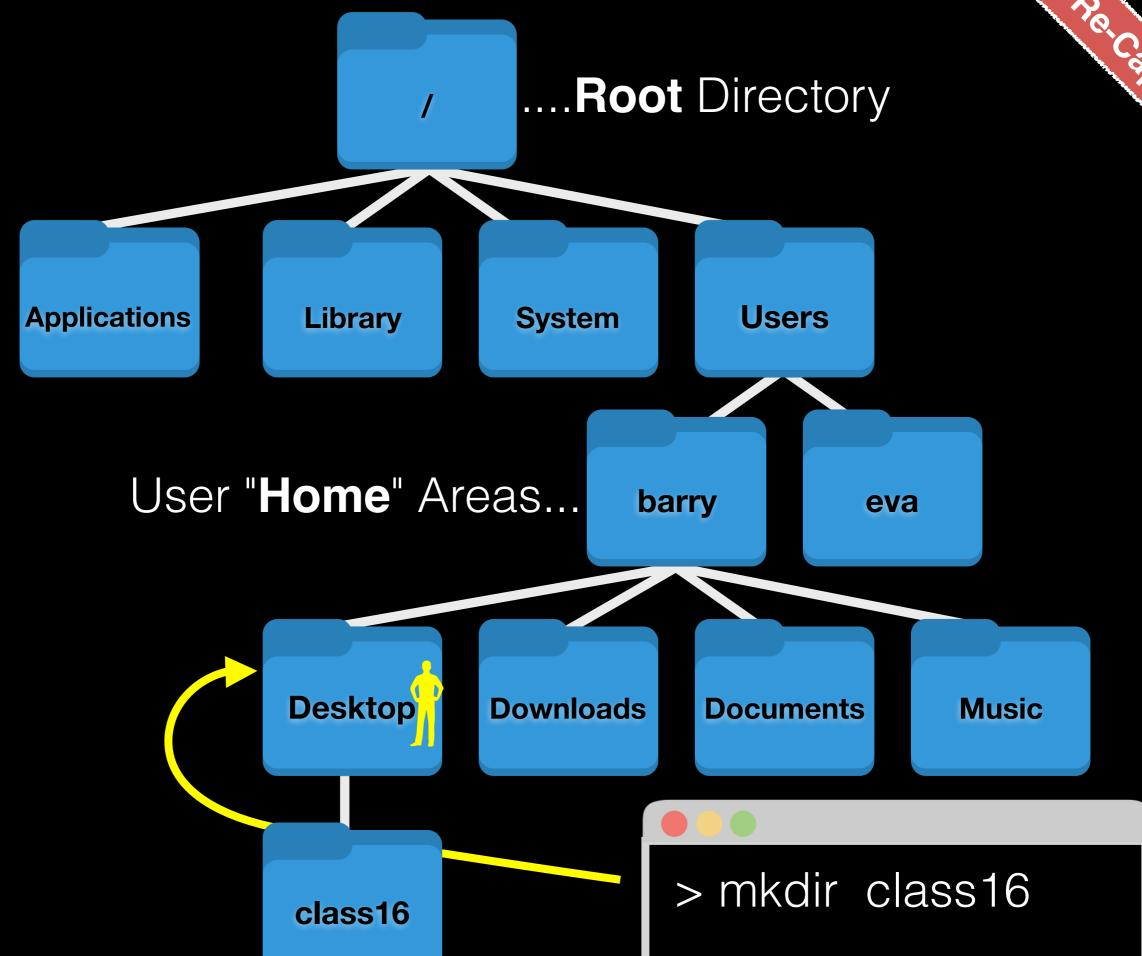


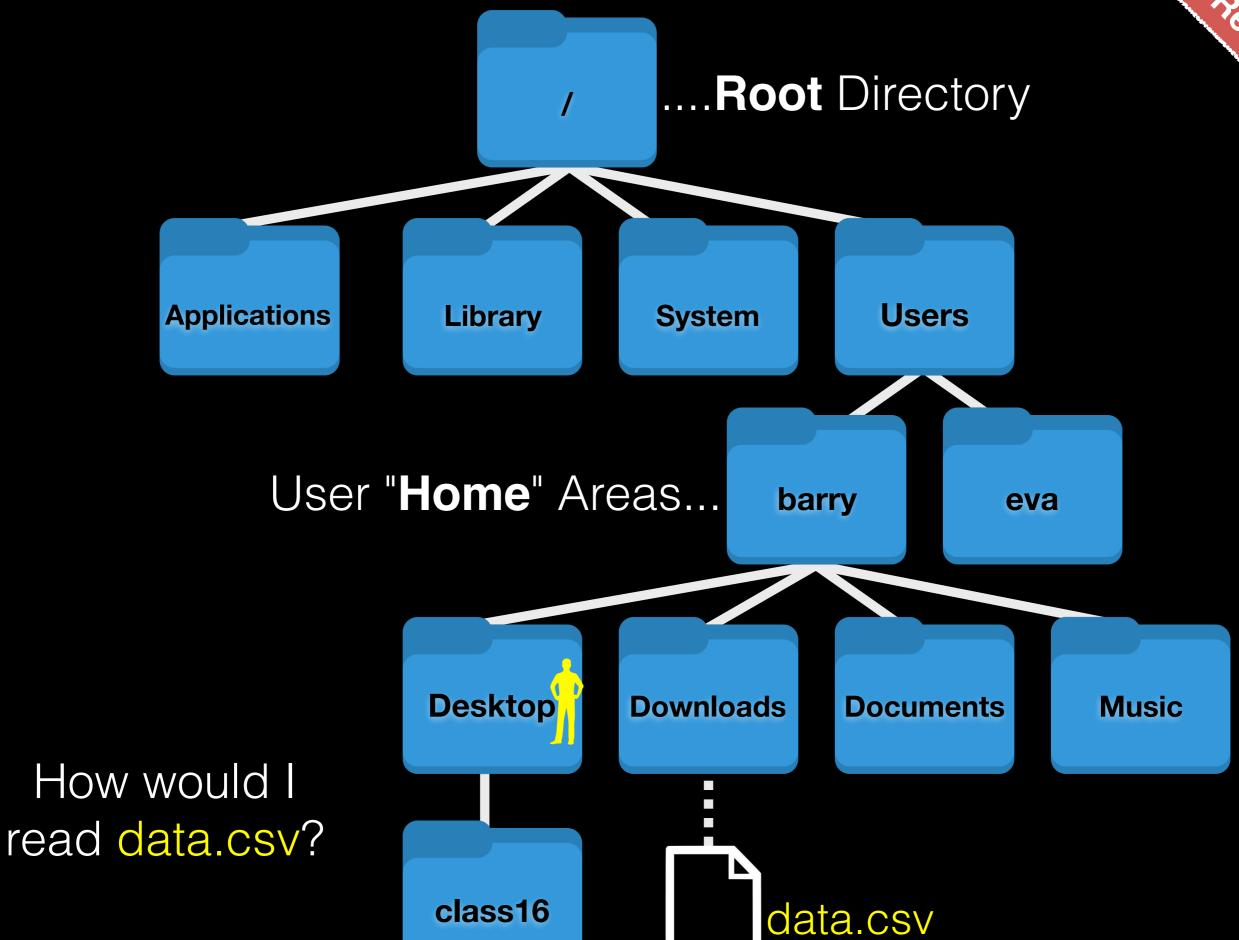


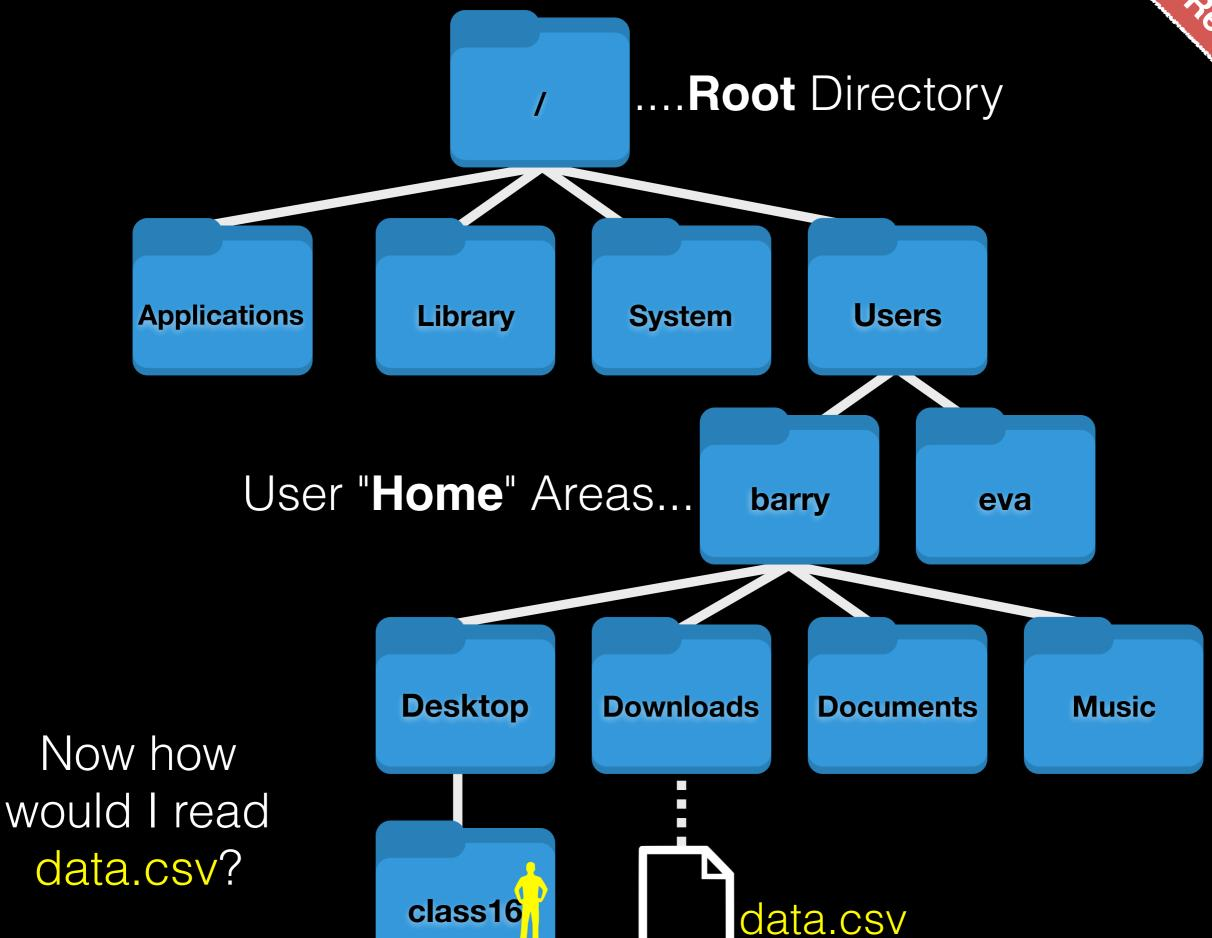
> cd Desktop



> pwd /Users/barry/Desktop







#### Side Note: File Paths

- An absolute path specifies a location from the root of the file system. E.g. /Users/barry/Downlads/data.csv
   ~/Downlads/data.csv
- A relative path specifies a location starting from the current location. E.g. ../data.csv

	Single dot '.' (for current directory)
	Double dot '' (for parent directory, back one dir in our tree)
~	Tilda '~' (shortcut for your home directory)
[Tab]	Pressing the tab key can autocomplete names

## Finding the Right Hammer (man and apropos)

- You can access the manual (i.e. user documentation) on a command with man, e.g:
  - > man pwd
- The man page is only helpful if you know the name of the command you're looking for. apropos will search the man pages for keywords.
  - > apropos "working directory"

Windows only: > pwd --help

#### Inspecting text files

- less visualize a text file:
  - use arrow keys
  - o page down/page up with "space"/"b" keys
  - search by typing "/"
  - quit by typing "q"
- Also see: head, tail, cat, more

#### Creating text files

Creating files can be done in a few ways:

- With a text editor (such as nano, emacs, or vi)
- With the touch command (> touch a\_file)
- From the command line with cat or echo and redirection (more on this later)
- nano is a simple text editor that is recommended for first-time users. Other text editors have more powerful features but also steep learning curves

### Tix toursely,

# Creating and editing text files with nano

In the terminal type:

> nano yourfilename.txt

 There are many other text file editors (e.g. vim, emacs and <u>sublime text</u>, <u>atom</u> etc.)

#### Working with Unix

How do we actually use Unix?

Basics	File Control	Viewing & Editing Files	Misc. useful	Power commands	Process related
Is	mv	less	chmod	grep	top
cd	ср	head	echo	find	ps
pwd	mkdir	tail	wc	sed	kill
man	rm	nano	curl	sudo	Crl-c
ssh	(pipe)	touch	source	git	Crl-z
	> (write to file)		cat	R	bg
	< (read from file)			python	fg

# Combining Utilities with Redirection (>, <) and Pipes (I)

• The power of the shell lies in the ability to combine simple utilities (*i.e.* commands) into more complex algorithms very quickly.

- A key element of this is the ability to send the output from one command into a file or to pass it directly to another program.
- This is the job of >, < and |</li>

# Side-Note: Standard Input and Standard Output streams

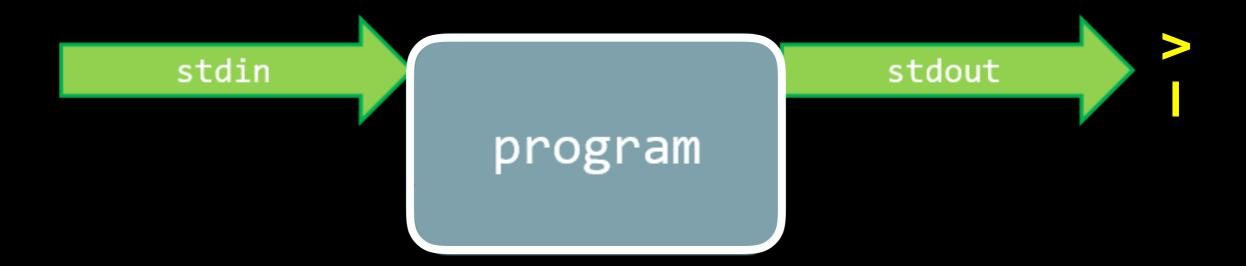
Two very important concepts that unpin Unix workflows:

- Standard Output (**stdout**) default destination of a program's output. It is generally the terminal screen.
- Standard Input (stdin) default source of a program's input. It is generally the command line.


DO IN TOUR SERVING



> Is ~/Desktop # stdin is "~/Desktop"; stdout to screen



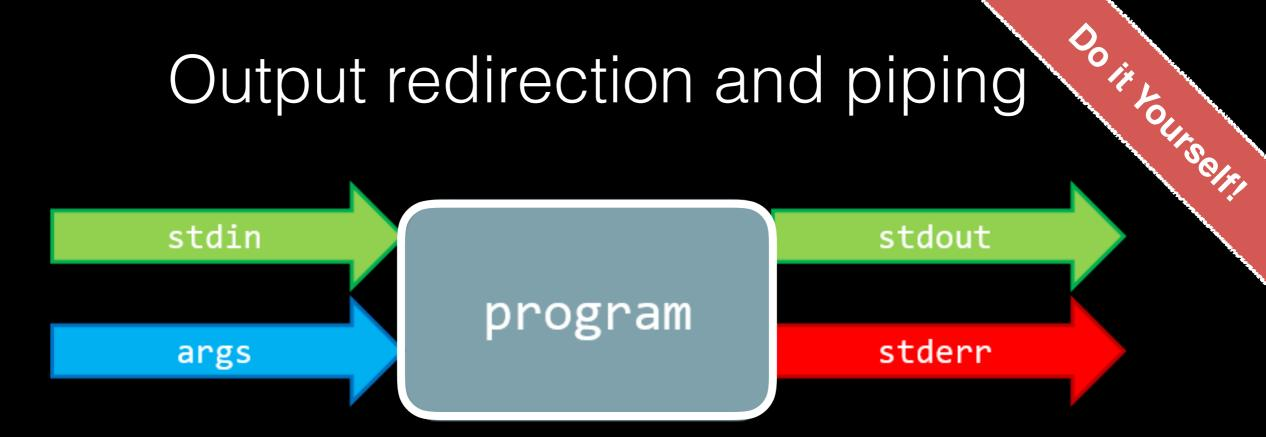
- > Is ~/Desktop # stdin is "~/Desktop"; stdout to screen
- > Is ~/Desktop > mylist.txt # stdout redirected to file
- > Is ~/Desktop I less # sdout piped to less (no file created)



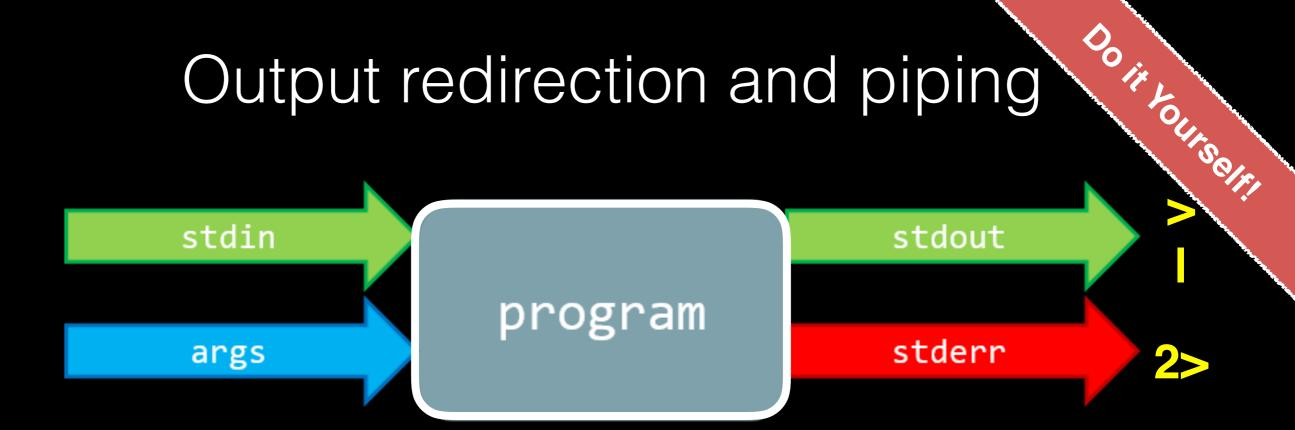
- > Is ~/Desktop # stdin is "~/Desktop"; stdout to screen
- > Is ~/Desktop > mylist.txt # stdout redirected to file
- > Is ~/Desktop I less # sdout piped to less (no file created)
- > Is -I ~/Desktop # extra optional input argument "-I"



- > Is ~/Desktop # stdin is "~/Desktop"; stdout to screen
- > Is ~/Desktop > mylist.txt # stdout redirected to file
  - > Is ~/Desktop I less # sdout piped to less (no file created)
- > Is /nodirexists/ 2> binlist.txt # stderr to file

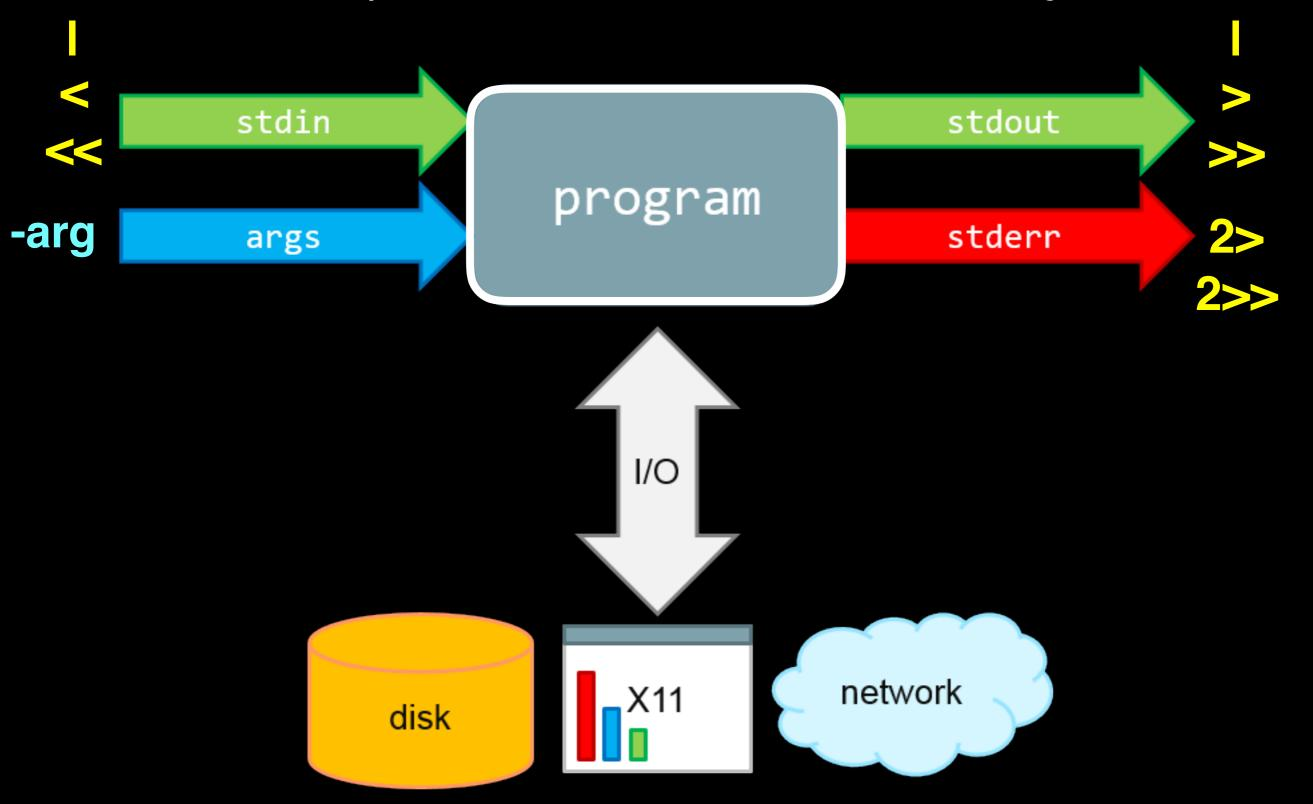


- > Is ~/Desktop # stdin is "~/Desktop"; stdout to screen
- > Is ~/Desktop > mylist.txt # stdout redirected to file
  - > Is ~/Desktop | less # sdout piped to less (no file created)
- > Is /nodirexists/ 2> binlist.txt # stderr to file

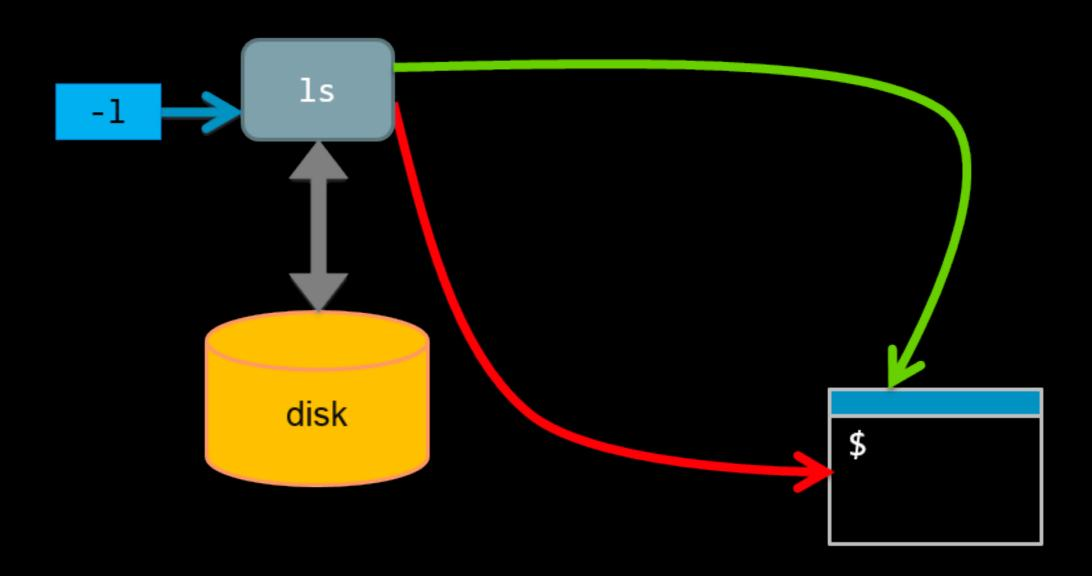


- > Is ~/Desktop # stdin is "~/Desktop"; stdout to screen
- > Is ~/Desktop > mylist.txt # stdout redirected to file
  - > Is ~/Desktop | less # sdout piped to less (no file created)
- > Is /nodirexists/ 2> binlist.txt # stderr to file

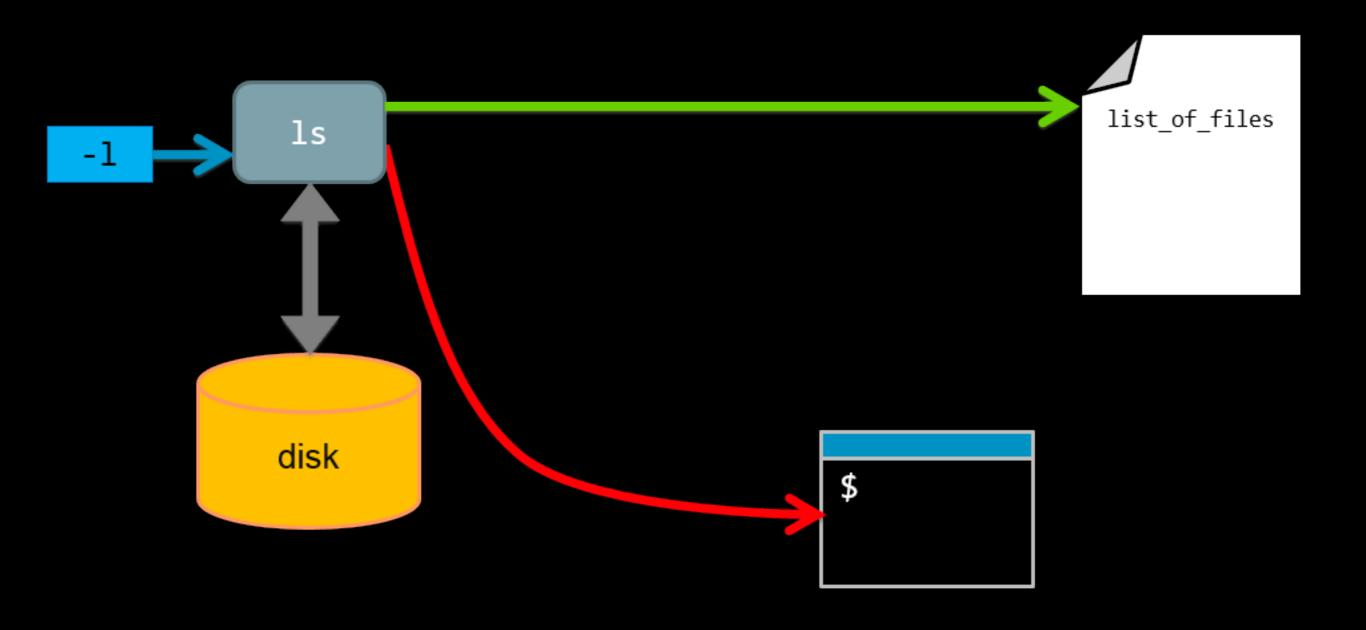
## Output redirection summary



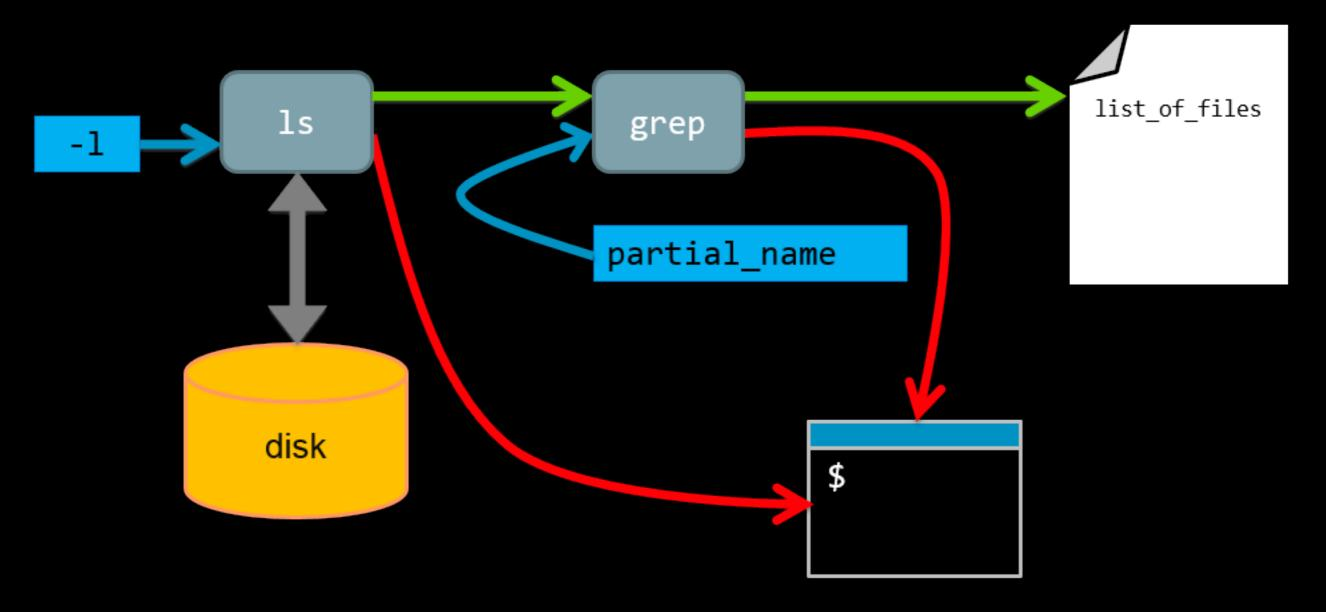
## Is -I



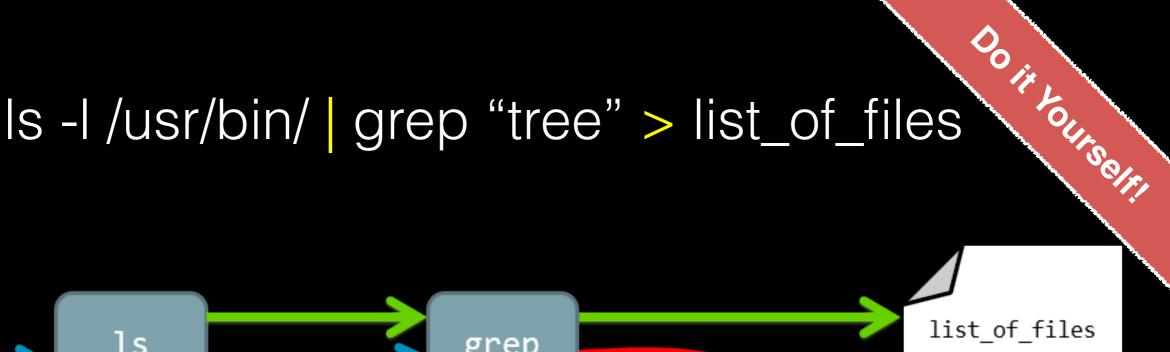
## ls -l > list\_of\_files

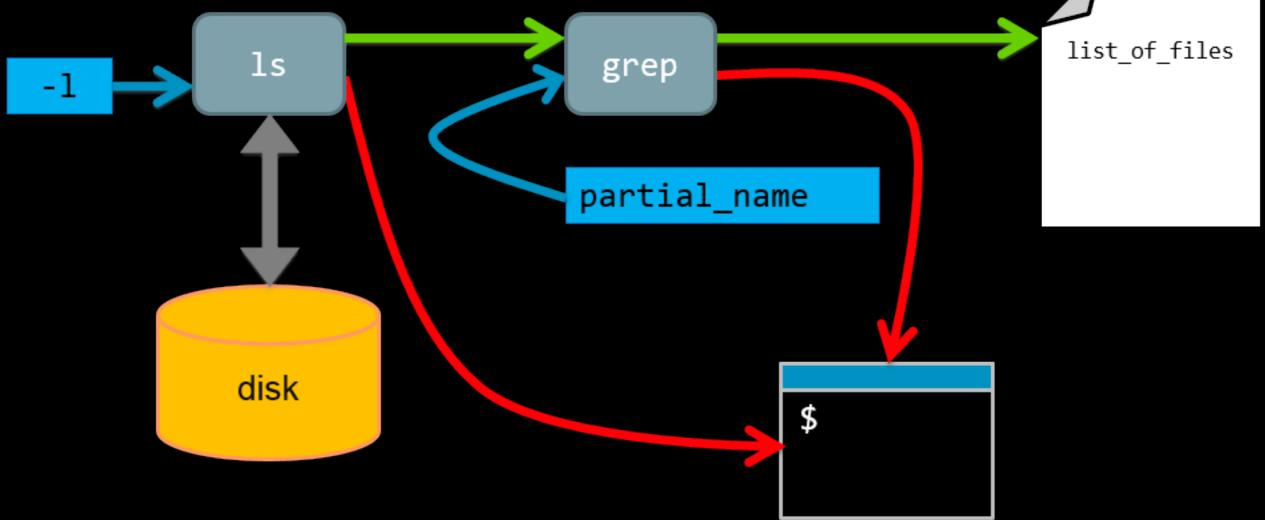


## Is -I grep partial\_name > list\_of\_files



We have **piped** ( ) the **stdout** of one command into the **stdin** of another command!





grep: prints lines containing a string. Also searches for strings in text files.

Basics	File Control	Viewing & Editing Files	Misc. useful	Power commands	Process related
ls	mv	less	chmod	grep	top
cd	ср	head	echo	find	ps
pwd	mkdir	tail	wc	sed	kill
man	rm	nano	curl	sudo	Crl-c
ssh	(pipe)	touch	source	git	Crl-z
scp	(write to file)		cat	R	bg
	<pre>(read from file)</pre>		tmux	python	fg

to Urself

• **grep** - prints lines containing a string pattern. Also searches for strings in text files, e.g.

- cd ~/bggn213\_01\_unix/projects/transducin/sequences/data/
- grep --color "GESGKS" seqdump.fasta

REVKLLLLGAGESGKSTIVKQMKIIHEAGYSEEECKQYK

grep is a 'power tool' that is often used with pipes as it accepts
regular expressions as input (e.g. "G..GK[ST]") and has lots of
useful options - see the man page for details.

# grep example using regular expressions

- Suppose a program that you are working with complains that your input sequence file contains non-nucleotide characters.
   You can eye-ball your file or ...
  - grep -v "^>" seqdump.fasta | grep --color "[^ATGC]"

#### **Exercises**:

- (1). Use "man grep" (or on windows "grep --help") to find out what the **-v** argument option is doing!
  - (2). How could we also show line number for each match along with the output?(tip you can grep the output of "man grep" for 'line number')

## Tourself.

# grep example using regular expressions

- Suppose a program that you are working with complains that your input sequence file contains non-nucleotide characters.
   You can eye-ball your file or ...
  - grep -v "^>" seqdump.fasta | grep --color -n "[^ATGC]"
- First we remove (with **-v** option) lines that start with a ">" character (these are sequence identifiers).
- Next we find characters that are <u>not</u> A, T, C or G. To do this we use ^ symbols second meaning: <u>match anything but</u> the pattern in square brackets. We also print line number (with -n option) and color output (with --color option).

# **Key Point:** Pipes and redirects avoid unnecessary i/o

- Disc i/o is often a bottleneck in data processing!
- Pipes prevent unnecessary disc i/o operations by connecting the stdout of one process to the stdin of another (these are frequently called "streams")
  - > program1 input.txt 2> program1.stderr \ \ program2 2> program2.stderr > results.txt
- Pipes and redirects allow us to build solutions from modular parts that work with stdin and stdout streams.

## Unix 'Philosophy' Revisited

"Write programs that do one thing and do it well. Write programs to work together and that encourage open standards. Write programs to handle text streams, because that is a universal interface."



— Doug McIlory

## Pipes provide speed, flexibility and sometimes simplicity...

- In 1986 "Communications of the ACM magazine" asked famous computer scientist Donald Knuth to write a simple program to count and print the *k* most common words in a file alongside their counts, in descending order.
- Kunth wrote a literate programming solution that was 7 pages long, and also highly customized to this problem (e.g. Kunth implemented a custom data structure for counting English words).
- Doug McIlroy replied with one line:
  - > cat input.txt | tr A-Z a-z | sort | uniq -c | sort -rn | sed 10q

#### **Key Point:**

You can chain any number of programs together to achieve your goal!



This allows you to build up fairly complex workflows within one command-line.

Basics	File Control	Viewing & Editing Files	Misc. useful	Power commands	Process related
Is	mv	less	chmod	grep	top
cd	ср	head	echo	find	ps
pwd	mkdir	tail	wc	sed	kill
man	rm	nano	curl	sudo	Crl-c
ssh	(pipe)	touch	source	git	Crl-z
	> (write to file)		cat	R	bg
	<pre>(read from file)</pre>			python	fg

## Hands-on time

### Using AWS for Bioinformatics

- Using remote UNIX machines (Part I)
- Using remote UNIX machines (Part II)
- Using remote UNIX machines (Part III)

### New commands

sudo	Execute a command with root permissions		
apt-get	Package handling utility for updating & installing software		
curl	Download data		
gunzip	File compression and decompression		
blastp	Command line BLAST		
shmlast	Mapping orthologs from RNA-seq data		
?	Use man to find out about other new commands		

# Connecting to remote machines (with ssh)

Most high-performance computing (HPC) resources can only be accessed by ssh (<u>Secure SH</u>ell)

> ssh [user@host.address]

#### For example:

> ssh barry@bio3d.ucsd.edu
User Host address

# Connecting to AWS (with ssh)

- We will go through this process together in the last hands-on sections today!
  - Downloaded our class specific keyfile (See web link on board or your email: This is required for connecting to AWS virtual machines later.)
  - Use your username and assigned IP\_ADDRESS
  - > ssh -i ~/Downloads/ssh\_key ubuntu@IP\_ADDRESS
    Optional key file User Host address

# Copying to and from remote machines (scp)

- The **scp** (Secure CoPy) command can be used to copy files and directories from one computer to another.
  - > scp [file] [user@host]:[destination]
  - > scp localfile.txt barry@bigcomputer.net:/remotedir/.

Basics	File Control	Viewing & Editing Files	Misc. useful	Power commands	Process related
Is	mv	less	chmod	grep	top
cd	ср	head	echo	find	ps
pwd	mkdir	tail	wc	sed	kill
man	rm	nano	curl	sudo	Crl-c
ssh	(pipe)	touch	source	git	Crl-z
scp	> (write to file)		cat	R	bg
	<pre>(read from file)</pre>		tmux	python	fg

### Process refers to a running instance of a program

top	Provides a real-time view of all running processes		
ps	Report a snapshot of the current processes		
kill	Terminate a process (the "force quit" of the unix world)		
Crl-c	Stop a job		
Crl-z	Suspend a job		
bg	Resume a suspended job in the background		
fg	Resume a suspended job in the foreground		
&	Start a job in the background		

DO 14 YOURS OF THE

## Hands-on time

Sections 1 to 3 of software carpentry UNIX lesson <a href="https://swcarpentry.github.io/shell-novice/">https://swcarpentry.github.io/shell-novice/</a>

Do This at Home!

https://explainshell.com

- Many bioinformatics tools can only be used through a command line interface, or have extra capabilities in the command line version that are not available in the GUI.
- The shell makes your work less error-prone, more reproducible and less boring allowing you to automate repetitive tasks and concentrate on more exciting things.
- Many bioinformatic tasks require large amounts of computing power and can't realistically be run on your own machine. These tasks are best performed using remote computers or cloud computing, which can only be accessed through a shell.

## How to Get Working

Best practices for organizing your computational biology projects

#### Read: Noble PLoS Comp Biol (2009)

- "A Quick Guide to Organizing Computational Biology Projects" http://journals.plos.org/ploscompbiol/article?id=10.1371/journal.pcbi.1000424

## All files and directories used in your project should live in a single project directory.

- Use sub-directories to divide your project into sub-projects.
- Do not use spaces in file and directory names!

#### Document your methods and workflows with plain text README files

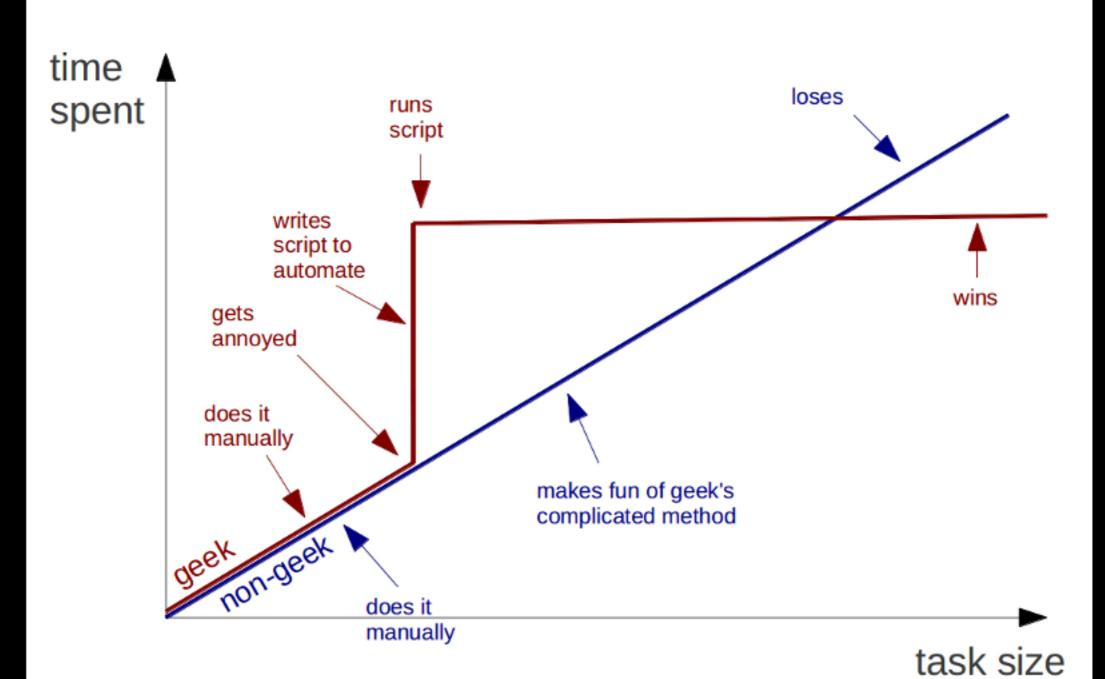
- Also document the origin of all data in your project directory
- Also document the versions of the software that you ran and the options you used.
- Consider using Markdown for your documentation.

#### Use version control and backup to multiple destinations!

#### Be reproducible:

http://ropensci.github.io/reproducibility-guide/sections/introduction/

#### Geeks and repetitive tasks



## Summary

- Built-in unix shell commands allow for easy data manipulation (e.g. sort, grep, etc.)
- Commands can be easily combined to generate flexible solutions to data manipulation tasks.
- The unix shell allows users to automate repetitive tasks through the use of shell scripts that promote reproducibility and easy troubleshooting
- Introduced the 21 key unix commands that you will use during ~95% of your future unix work...